Eur. Phys. J. C manuscript No. (will be inserted by the editor)

Prospects for Beyond the Standard Model Physics Searches at the Deep Underground Neutrino Experiment

The DUNE collaboration

```
B. Abi^{141}, R. Acciarri^{62}, M. A. Acero^8, G. Adamov^{66}, D. Adams^{17}, M. Adinolfi^{16}, Z. Ahmad^{180}, J. Ahmed^{183}, T. Alion^{169}, S. Alonso\ Monsalve^{21}, C. Alt^{54}, J. Anderson^4,
C. Andreopoulos<sup>158,118</sup>, M. P. Andrews<sup>62</sup>, F. Andrianala<sup>2</sup>, S. Andringa<sup>114</sup>, A. Ankowski<sup>159</sup>,
M. Antonova<sup>78</sup>, S. Antusch<sup>10</sup>, A. Aranda-Fernandez<sup>40</sup>, A. Ariga<sup>11</sup>, L. O. Arnold<sup>43</sup>, M. A. Arroyave<sup>53</sup>,
J. Asaadi<sup>173</sup>, A. Aurisano<sup>38</sup>, V. Aushev<sup>113</sup>, D. Autiero<sup>90</sup>, F. Azfar<sup>141</sup>, H. Back<sup>142</sup>, J. J. Back<sup>183</sup>, C. Backhouse<sup>178</sup>, P. Baesso<sup>16</sup>, L. Bagby<sup>62</sup>, R. Bajou<sup>144</sup>, S. Balasubramanian<sup>187</sup>, P. Baldi<sup>26</sup>,
B. Bambah<sup>76</sup>, F. Barao<sup>114,92</sup>, G. Barenboim<sup>78</sup>, G. J. Barker<sup>183</sup>, W. Barkhouse<sup>135</sup>, C. Barnes<sup>125</sup>,
G. Barr<sup>141</sup>, J. Barranco Monarca<sup>71</sup>, N. Barros<sup>114,56</sup>, J. L. Barrow<sup>171,62</sup>, A. Bashyal<sup>140</sup>, V. Basque<sup>123</sup>,
F. Bay<sup>134</sup>, J. L. Bazo Alba<sup>151</sup>, J. F. Beacom<sup>139</sup>, E. Bechetoille<sup>90</sup>, B. Behera<sup>42</sup>, L. Bellantoni<sup>62</sup>,
G. Bellettini<sup>149</sup>, V. Bellini<sup>33,80</sup>, O. Beltramello<sup>21</sup>, D. Belver<sup>22</sup>, N. Benekos<sup>21</sup>, F. Bento Neves<sup>114</sup>, J. Berger<sup>150</sup>, S. Berkman<sup>62</sup>, P. Bernardini<sup>82,161</sup>, R. M. Berner<sup>11</sup>, H. Berns<sup>25</sup>, S. Bertolucci<sup>79,14</sup>,
M. Betancourt<sup>62</sup>, Y. Bezawada<sup>25</sup>, M. Bhattacharjee<sup>96</sup>, B. Bhuyan<sup>96</sup>, S. Biagi<sup>88</sup>, J. Bian<sup>26</sup>,
M. Biassoni<sup>83</sup>, K. Biery<sup>62</sup>, B. Bilki<sup>12,100</sup>, M. Bishai<sup>17</sup>, A. Bitadze<sup>123</sup>, A. Blake<sup>116</sup>, B. Blanco Siffert<sup>61</sup>,
F. D. M. Blaszczyk<sup>62</sup>, G. C. Blazey<sup>136</sup>, E. Blucher<sup>35</sup>, J. Boissevain<sup>119</sup>, S. Bolognesi<sup>20</sup>, T. Bolton<sup>110</sup>, M. Bonesini<sup>83,127</sup>, M. Bongrand<sup>115</sup>, F. Bonini<sup>17</sup>, A. Booth<sup>169</sup>, C. Booth<sup>163</sup>, S. Bordoni<sup>21</sup>,
A. Borkum<sup>169</sup>, T. Boschi<sup>52</sup>, N. Bostan<sup>100</sup>, P. Bour<sup>45</sup>, S. B. Boyd<sup>183</sup>, D. Boyden<sup>136</sup>, J. Bracinik<sup>13</sup>,
D. Braga<sup>62</sup>, D. Brailsford<sup>116</sup>, A. Brandt<sup>173</sup>, J. Bremer<sup>21</sup>, C. Brew<sup>158</sup>, E. Brianne<sup>123</sup>, S. J. Brice<sup>62</sup>,
C. Brizzolari<sup>83,127</sup>, C. Bromberg<sup>126</sup>, G. Brooijmans<sup>43</sup>, J. Brooke<sup>16</sup>, A. Bross<sup>62</sup>, G. Brunetti<sup>86</sup>,
N. Buchanan<sup>42</sup>, H. Budd<sup>155</sup>, D. Caiulo<sup>90</sup>, P. Calafiura<sup>117</sup>, J. Calcutt<sup>126</sup>, M. Calin<sup>18</sup>, S. Calvez<sup>42</sup>,
E. Calvo<sup>22</sup>, L. Camilleri<sup>43</sup>, A. Caminata<sup>81</sup>, M. Campanelli<sup>178</sup>, D. Caratelli<sup>62</sup>, G. Carini<sup>17</sup>, B. Carlus<sup>90</sup>,
P. Carniti<sup>83</sup>, I. Caro Terrazas<sup>42</sup>, H. Carranza<sup>173</sup>, A. Castillo<sup>162</sup>, C. Castromonte<sup>99</sup>, C. Cattadori<sup>83</sup>,
F. Cavalier<sup>115</sup>, F. Cavanna<sup>62</sup>, S. Centro<sup>143</sup>, G. Cerati<sup>62</sup>, A. Cervelli<sup>79</sup>, A. Cervera Villanueva<sup>78</sup>,
M. Chalifour<sup>21</sup>, C. Chang<sup>28</sup>, E. Chardonnet<sup>144</sup>, A. Chatterjee<sup>150</sup>, S. Chattopadhyay<sup>180</sup>, J. Chaves<sup>146</sup>, H. Chen<sup>17</sup>, M. Chen<sup>26</sup>, Y. Chen<sup>11</sup>, D. Cherdack<sup>75</sup>, C. Chi<sup>43</sup>, S. Childress<sup>62</sup>, A. Chiriacescu<sup>18</sup>, K. Cho<sup>108</sup>, S. Choubey<sup>72</sup>, A. Christensen<sup>42</sup>, D. Christian<sup>62</sup>, G. Christodoulou<sup>21</sup>, E. Church<sup>142</sup>,
P. Clarke<sup>55</sup>, T. E. Coan<sup>167</sup>, A. G. Cocco<sup>85</sup>, J. A. B. Coelho<sup>115</sup>, E. Conley<sup>51</sup>, J. M. Conrad<sup>124</sup>,
M. Convery<sup>159</sup>, L. Corwin<sup>164</sup>, P. Cotte<sup>20</sup>, L. Cremaldi<sup>131</sup>, L. Cremonesi<sup>178</sup>, J. I. Crespo-Anadón<sup>22</sup>,
E. Cristaldo<sup>6</sup>, R. Cross<sup>116</sup>, C. Cuesta<sup>22</sup>, Y. Cui<sup>28</sup>, D. Cussans<sup>16</sup>, M. Dabrowski<sup>17</sup>, H. da Motta<sup>19</sup>, L. Da Silva Peres<sup>61</sup>, C. David<sup>62,189</sup>, Q. David<sup>90</sup>, G. S. Davies<sup>131</sup>, S. Davini<sup>81</sup>, J. Dawson<sup>144</sup>, K. De<sup>173</sup>,
R. M. De Almeida<sup>64</sup>, P. Debbins<sup>100</sup>, I. De Bonis<sup>48</sup>, M. P. Decowski<sup>134,1</sup>, A. de Gouvêa<sup>137</sup>, P. C. De
Holanda<sup>32</sup>, I. L. De Icaza Astiz<sup>169</sup>, A. Deisting<sup>156</sup>, P. De Jong<sup>134,1</sup>, A. Delbart<sup>20</sup>, D. Delepine<sup>71</sup>,
M. Delgado<sup>3</sup>, A. Dell'Acqua<sup>21</sup>, P. De Lurgio<sup>4</sup>, J. R. T. de Mello Neto<sup>61</sup>, D. M. DeMuth<sup>179</sup>,
S. Dennis<sup>31</sup>, C. Densham<sup>158</sup>, G. Deptuch<sup>62</sup>, A. De Roeck<sup>21</sup>, V. De Romeri<sup>78</sup>, J. J. De Vries<sup>31</sup>, R. Dharmapalan<sup>74</sup>, M. Dias<sup>177</sup>, F. Diaz<sup>151</sup>, J. S. Díaz<sup>98</sup>, S. Di Domizio<sup>81,65</sup>, L. Di Giulio<sup>21</sup>,
P. Ding<sup>62</sup>, L. Di Noto<sup>81,65</sup>, C. Distefano<sup>88</sup>, R. Diurba<sup>130</sup>, M. Diwan<sup>17</sup>, Z. Djurcic<sup>4</sup>, N. Dokania<sup>168</sup>,
M. J. Dolinski<sup>50</sup>, L. Domine<sup>159</sup>, D. Douglas<sup>126</sup>, F. Drielsma<sup>159</sup>, D. Duchesneau<sup>48</sup>, K. Duffy<sup>62</sup>,
P. Dunne<sup>95</sup>, T. Durkin<sup>158</sup>, H. Duyang<sup>166</sup>, O. Dvornikov<sup>74</sup>, D. A. Dwyer<sup>117</sup>, A. S. Dyshkant<sup>136</sup>,
M. Eads<sup>136</sup>, D. Edmunds<sup>126</sup>, J. Eisch<sup>101</sup>, S. Emery<sup>20</sup>, A. Ereditato<sup>11</sup>, C. O. Escobar<sup>62</sup>, L. Escudero Sanchez<sup>31</sup>, J. J. Evans<sup>123</sup>, E. Ewart<sup>98</sup>, A. C. Ezeribe<sup>163</sup>, K. Fahey<sup>62</sup>, A. Falcone<sup>83,127</sup>, C. Farnese<sup>143</sup>,
Y. Farzan<sup>91</sup>, J. Felix<sup>71</sup>, E. Fernandez-Martinez<sup>122</sup>, P. Fernandez Menendez<sup>78</sup>, F. Ferraro<sup>81,65</sup>,
L. Fields<sup>62</sup>, A. Filkins<sup>185</sup>, F. Filthaut<sup>134,154</sup>, R. S. Fitzpatrick<sup>125</sup>, W. Flanagan<sup>47</sup>, B. Fleming<sup>187</sup>,
R. Flight<sup>155</sup>, J. Fowler<sup>51</sup>, W. Fox<sup>98</sup>, J. Franc<sup>45</sup>, K. Francis<sup>136</sup>, D. Franco<sup>187</sup>, J. Freeman<sup>62</sup>,
J. Freestone<sup>123</sup>, J. Fried<sup>17</sup>, A. Friedland<sup>159</sup>, S. Fuess<sup>62</sup>, I. Furic<sup>63</sup>, A. P. Furmanski<sup>130</sup>, A. Gago<sup>151</sup>,
```

H. Gallagher¹⁷⁶, A. Gallego-Ros²², N. Gallice^{84,128}, V. Galymov⁹⁰, E. Gamberini²¹, T. Gamble¹⁶³,

R. Gandhi⁷², R. Gandrajula¹²⁶, S. Gao¹⁷, D. Garcia-Gamez⁶⁹, M. Á. García-Peris⁷⁸, S. Gardiner⁶², D. Gastler¹⁵, G. Ge⁴³, B. Gelli³², A. Gendotti⁵⁴, S. Gent¹⁶⁵, Z. Ghorbani-Moghaddam⁸¹, D. Gibin¹⁴³, I. Gil-Botella²², C. Girerd⁹⁰, A. K. Giri⁹⁷, D. Gnani¹¹⁷, O. Gogota¹¹³, M. Gold¹³², S. Gollapinni¹¹⁹, K. Gollwitzer⁶², R. A. Gomes⁵⁸, L. V. Gomez Bermeo¹⁶², L. S. Gomez Fajardo¹⁶², F. Gonnella¹³, J. A. Gonzalez-Cuevas⁶, M. C. Goodman⁴, O. Goodwin¹²³, S. Goswami¹⁴⁸, C. Gotti⁸³, E. Goudzovski¹³, C. Grace¹¹⁷, M. Graham¹⁵⁹, E. Gramellini¹⁸⁷, R. Gran¹²⁹, E. Granados⁷¹, A. Grant⁴⁹, C. Grant¹⁵, D. Gratieri⁶⁴, P. Green¹²³, S. Green³¹, L. Greenler¹⁸⁶, M. Greenwood¹⁴⁰, J. Greer¹⁶, W. C. Griffith¹⁶⁹, M. Groh⁹⁸, J. Grudzinski⁴, K. Grzelak¹⁸², W. Gu¹⁷, V. Guarino⁴, R. Guenette⁷³, A. Guglielmi⁸⁶, B. Guo¹⁶⁶, K. K. Guthikonda¹⁰⁹, R. Gutierrez³, P. Guzowski¹²³, M. M. Guzzo³², S. Gwon³⁶, A. Habig¹²⁹, A. Hackenburg¹⁸⁷, H. Hadavand¹⁷³, R. Haenni¹¹, A. Hahn⁶², J. Haigh¹⁸³, J. Haiston¹⁶⁴, T. Hamernik⁶², P. Hamilton⁹⁵, J. Han¹⁵⁰, K. Harder¹⁵⁸, D. A. Harris^{62,189}, J. Hartnell¹⁶⁹, T. Hasegawa¹⁰⁷, R. Hatcher⁶², E. Hazen¹⁵, A. Heavey⁶², K. M. Heeger¹⁸⁷, J. Heise¹⁶⁰, K. Hennessy¹¹⁸, S. Henry¹⁵⁵, M. A. Hernandez Morquecho⁷¹, K. Herner⁶², L. Hertel²⁶, A. S. Hesam²¹, J. Hewes³⁸, A. Higuera⁷⁵, T. Hill⁹³, S. J. Hillier¹³, $\textbf{A. Himmel}^{62}, \textbf{J. Hoff}^{62}, \textbf{C. Hohl}^{10}, \textbf{A. Holin}^{178}, \textbf{E. Hoppe}^{142}, \textbf{G. A. Horton-Smith}^{110}, \textbf{M. Hostert}^{52},$ A. Hourlier¹²⁴, B. Howard⁶², R. Howell¹⁵⁵, J. Huang¹⁷⁴, J. Huang²⁵, J. Hugon¹²⁰, G. Iles⁹⁵, N. Ilic¹⁷⁵, A. M. Iliescu⁷⁹, R. Illingworth⁶², A. Ioannisian¹⁸⁸, R. Itay¹⁵⁹, A. Izmaylov⁷⁸, E. James⁶², B. Jargowsky 26 , F. Jediny 45 , C. Jesùs-Valls 77 , X. Ji 17 , L. Jiang 181 , S. Jiménez 22 , A. Jipa 18 , A. Joglekar 28 , C. Johnson 42 , R. Johnson 38 , B. Jones 173 , S. Jones 178 , C. K. Jung 168 , T. Junk 62 , Y. Jwa⁴³, M. Kabirnezhad¹⁴¹, A. Kaboth¹⁵⁸, I. Kadenko¹¹³, F. Kamiya⁶⁰, G. Karagiorgi⁴³, A. Karcher¹¹⁷, M. Karolak²⁰, Y. Karyotakis⁴⁸, S. Kasai¹¹², S. P. Kasetti¹²⁰, L. Kashur⁴², N. Kazaryan¹⁸⁸, E. Kearns¹⁵, P. Keener¹⁴⁶, K.J. Kelly⁶², E. Kemp³², W. Ketchum⁶², S. H. Kettell¹⁷, M. Khabibullin⁸⁹, A. Khotjantsev⁸⁹, A. Khvedelidze⁶⁶, D. Kim²¹, B. King⁶², B. Kirby¹⁷, M. Kirby⁶², J. Klein¹⁴⁶, K. Koehler¹⁸⁶, L. W. Koerner^{a,75}, S. Kohn^{24,117}, P. P. Koller¹¹, M. Kordosky¹⁸⁵, T. Kosc⁹⁰, U. Kose²¹, V. A. Kostelecký⁹⁸, K. Kothekar¹⁶, F. Krennrich¹⁰¹, I. Kreslo¹¹, Y. Kudenko⁸⁹, V. A. Kudryavtsev¹⁶³, S. Kulagin⁸⁹, J. Kumar⁷⁴, R. Kumar¹⁵³, C. Kuruppu¹⁶⁶, V. Kus⁴⁵, T. Kutter¹²⁰, A. Lambert¹¹⁷, K. Lande¹⁴⁶, C. E. Lane⁵⁰, K. Lang¹⁷⁴, T. Langford¹⁸⁷, P. Lasorak¹⁶⁹, D. Last¹⁴⁶, C. Lastoria²², A. Laundrie¹⁸⁶, A. Lawrence¹¹⁷, I. Lazanu¹⁸, R. LaZur⁴², T. Le¹⁷⁶, J. Learned⁷⁴, P. LeBrun⁹⁰, G. Lehmann Miotto²¹, R. Lehnert⁹⁸, M. A. Leigui de Oliveira⁶⁰, M. Leitner¹¹⁷, M. Leyton⁷⁷, L. Li²⁶, S. Li¹⁷, S. W. Li¹⁵⁹, T. Li⁵⁵, Y. Li¹⁷, H. Liao¹¹⁰, C. S. Lin¹¹⁷, M. Letther¹⁸⁶, M. Leyton¹⁸⁶, L. Li¹⁸, S. Li¹⁸, S. W. Li¹⁸⁸, T. Li¹⁸⁸, T. Li¹⁸⁸, H. Liao¹⁸⁸, C. S. Lin¹⁸⁹, S. Lin¹²⁰, A. Lister¹⁸⁶, B. R. Littlejohn⁹⁴, J. Liu²⁶, S. Lockwitz⁶², T. Loew¹¹⁷, M. Lokajicek⁴⁴, I. Lomidze⁶⁶, K. Long⁹⁵, K. Loo¹⁰⁶, D. Lorca¹¹, T. Lord¹⁸³, J. M. LoSecco¹³⁸, W. C. Louis¹¹⁹, K.B. Luk^{24,117}, X. Luo²⁹, N. Lurkin¹³, T. Lux⁷⁷, V. P. Luzio⁶⁰, D. MacFarland¹⁵⁹, A. A. Machado³², P. Machado⁶², C. T. Macias⁹⁸, J. R. Macier⁶², A. Maddalena⁶⁸, P. Madigan^{24,117}, S. Magill⁴, K. Mahn¹²⁶, A. Maio^{114,56}, J. A. Maloney⁴⁶, G. Mandrioli⁷⁹, J. Maneira^{114,56}, L. Manenti¹⁷⁸, S. Manly¹⁵⁵, A. Mann¹⁷⁶, K. Manolopoulos¹⁵⁸, M. Manrique Plata⁹⁸, A. Marchionni⁶², W. Marciano¹⁷, D. Marfatia⁷⁴, C. Mariani¹⁸¹, J. Marcicic⁷⁴, F. Marinho⁵⁹, A. D. Marino⁴¹, M. Marshak¹³⁰, C. Marshall¹¹⁷, J. Marshall¹⁸³, J. Marteau⁹⁰, J. Martin-Albo⁷⁸, N. Martinez¹¹⁰, D.A. Martinez Caicedo ¹⁶⁴, S. Martynenko ¹⁶⁸, K. Mason ¹⁷⁶, A. Mastbaum ¹⁵⁷, M. Masud ⁷⁸, S. Matsuno⁷⁴, J. Matthews¹²⁰, C. Mauger¹⁴⁶, N. Mauri^{79,14}, K. Mavrokoridis¹¹⁸, R. Mazza⁸³, A. Mazzacane⁶², E. Mazzucato²⁰, E. McCluskey⁶², N. McConkey¹²³, K. S. McFarland¹⁵⁵, C. McGrew¹⁶⁸, A. McNab¹²³, A. Mefodiev⁸⁹, P. Mehta¹⁰⁴, P. Melas⁷, M. Mellinato^{83,127}, O. Mena⁷⁸, S. Menary¹⁸⁹, H. Mendez¹⁵², A. Menegolli^{87,145}, G. Meng⁸⁶, M. D. Messier⁹⁸, W. Metcalf¹²⁰, M. Mewes⁹⁸, H. Meyer¹⁸⁴, T. Miao⁶², G. Michna¹⁶⁵, T. Miedema^{134,154}, J. Migenda¹⁶³, R. Milincic⁷⁴, W. Miller¹³⁰, J. Mills¹⁷⁶, C. Milne⁹³, O. Mineev⁸⁹, O. G. Miranda³⁹, S. Miryala¹⁷, C. S. Mishra⁶², S. R. Mishra¹⁶⁶, A. Mislivec¹³⁰, D. Mladenov²¹, I. Mocioiu¹⁴⁷, K. Moffat⁵², N. Moggi^{79,14}, R. Mohanta⁷⁶, T. A. Mohayai⁶², N. Mokhov⁶², J. Molina⁶, L. Molina Bueno⁵⁴, A. Montanari⁷⁹, C. Montanari^{87,145}, D. Montanari⁶², L. M. Montano Zetina³⁹, J. Moon¹²⁴, M. Mooney⁴², A. Moor³¹, D. Moreno³, B. Morgan¹⁸³, C. Morris⁷⁵, C. Mossey⁶², E. Motuk¹⁷⁸, C. A. Moura⁶⁰, J. Mousseau¹²⁵, W. Mu⁶², L. Mualem³⁰, J. Mueller⁴², M. Muether¹⁸⁴, S. Mufson⁹⁸, F. Muheim⁵⁵, A. Muir⁴⁹, M. Mulhearn²⁵, H. Muramatsu¹³⁰, S. Murphy⁵⁴, J. Musser⁹⁸, J. Nachtman¹⁰⁰, S. Nagu¹²¹, M. Nalbandyan¹⁸⁸, R. Nandakumar¹⁵⁸, D. Naples¹⁵⁰, S. Narita¹⁰², D. Navas-Nicols²², N. Nayak²⁶, M. Nebot-Guinot⁵⁵, L. Necib³⁰, K. Negishi¹⁰², J. K. Nelson¹⁸⁵, J. Nesbit¹⁸⁶, M. Nessi²¹,

D. Newbold¹⁵⁸, M. Newcomer¹⁴⁶, D. Newhart⁶², R. Nichol¹⁷⁸, E. Niner⁶², K. Nishimura⁷⁴, A. Norman⁶², A. Norrick⁶², R. Northrop³⁵, P. Novella⁷⁸, J. A. Nowak¹¹⁶, M. Oberling⁴, A. Olivares Del Campo⁵², A. Olivier¹⁵⁵, Y. Onel¹⁰⁰, Y. Onishchuk¹¹³, J. Ott²⁶, L. Pagani²⁵, S. Pakvasa⁷⁴, O. Palamara⁶², S. Palestini²¹, J. M. Paley⁶², M. Pallavicini^{81,65}, C. Palomares²², E. Pantic²⁵, V. Paolone¹⁵⁰, V. Papadimitriou⁶², R. Papaleo⁸⁸, A. Papanestis¹⁵⁸, S. Paramesvaran¹⁶, J. C. Park³⁷, S. Parke⁶², Z. Parsa¹⁷, M. Parvu¹⁸, S. Pascoli⁵², L. Pasqualini^{79,14}, J. Pasternak⁹⁵, J. Pater¹²³, C. Patrick¹⁷⁸, L. Patrizii⁷⁹, R. B. Patterson³⁰, S. J. Patton¹¹⁷, T. Patzak¹⁴⁴, A. Paudel¹¹⁰, B. Paulos¹⁸⁶, L. Paulucci⁶⁰, Z. Pavlovic⁶², G. Pawloski¹³⁰, D. Payne¹¹⁸, V. Pec¹⁶³, S. J. M. Peeters¹⁶⁹, Y. Penichot²⁰, E. Pennacchio⁹⁰, A. Penzo¹⁰⁰, O. L. G. Peres³², J. Perry⁵⁵, D. Pershey⁵¹, G. Pessina⁸³, G. Petrillo¹⁵⁹, C. Petta^{33,80}, R. Petti¹⁶⁶, F. Piastra¹¹, L. Pickering¹²⁶, F. Pietropaolo^{86,21}, J. Pillow¹⁸³, J. Pinzino¹⁷⁵, R. Plunkett⁶², R. Poling¹³⁰, X. Pons²¹, N. Poonthottathil¹⁰¹, S. Pordes⁶², M. Potekhin¹⁷, R. Potenza^{33,80}, B. V. K. S. Potukuchi¹⁰³, J. Pozimski⁹⁵, M. Pozzato^{79,14}, S. $Prakash^{32}$, T. $Prakash^{117}$, S. $Prince^{73}$, G. $Prior^{114}$, D. $Pugnere^{90}$, K. Qi^{168} , X. $Qian^{17}$, J. L. Raaf⁶², R. Raboanary², V. Radeka¹⁷, J. Rademacker¹⁶, B. Radics⁵⁴, A. Rafique⁴, E. Raguzin¹⁷, M. Rai¹⁸³, M. Rajaoalisoa³⁸, I. Rakhno⁶², H. T. Rakotondramanana², L. Rakotondravohitra², Y. A. Ramachers¹⁸³, R. Rameika⁶², M. A. Ramirez Delgado⁷¹, B. Ramson⁶², A. Rappoldi^{87,145}. G. Raselli^{87,145}, P. Ratoff¹¹⁶, S. Ravat²¹, H. Razafinime², J.S. Real⁷⁰, B. Rebel^{186,62}, D. Redondo²², M. Reggiani-Guzzo³², T. Rehak⁵⁰, J. Reichenbacher¹⁶⁴, S. D. Reitzner⁶², A. Renshaw⁷⁵, S. Rescia¹⁷, F. Resnati²¹, A. Reynolds¹⁴¹, G. Riccobene⁸⁸, L. C. J. Ricc¹⁵⁰, K. Rielage¹¹⁹, Y. Rigaut⁵⁴, D. Rivera¹⁴⁶, L. Rochester¹⁵⁹, M. Roda¹¹⁸, P. Rodrigues¹⁴¹, M. J. Rodriguez Alonso²¹, J. Rodriguez Rondon¹⁶⁴, A. J. Roeth⁵¹, H. Rogers⁴², S. Rosauro-Alcaraz¹²², M. Rossella^{87,145}, J. Rout¹⁰⁴, S. Roy⁷², A. Rubbia⁵⁴, C. Rubbia⁶⁷, B. Russell¹¹⁷, J. Russell¹⁵⁹, D. Ruterbories¹⁵⁵,
 R. Saakyan¹⁷⁸, S. Sacerdoti¹⁴⁴, T. Safford¹²⁶, N. Sahu⁹⁷, P. Sala^{84,21}, N. Samios¹⁷, M. C. Sanchez¹⁰¹, D. A. Sanders¹³¹, D. Sankey¹⁵⁸, S. Santana¹⁵², M. Santos-Maldonado¹⁵², N. Saoulidou⁷, P. Sapienza⁸⁸, C. Sarasty³⁸, I. Sarcevic⁵, G. Savage⁶², V. Savinov¹⁵⁰, A. Scaramelli⁸⁷, A. Scarff¹⁶³, A. Scarpelli¹⁷, T. Schaffer¹²⁹, H. Schellman^{140,62}, P. Schlabach⁶², D. Schmitz³⁵, K. Scholberg⁵¹, A. Schukraft⁶², E. Segreto³², J. Sensenig¹⁴⁶, I. Seong²⁶, A. Sergi¹³, F. Sergiampietri¹⁶⁸, D. Sgalaberna⁵⁴, M. H. Shaevitz⁴³, S. Shafaq¹⁰⁴, M. Shamma²⁸, H. R. Sharma¹⁰³, R. Sharma¹⁷, T. Shaw⁶², C. Shepherd-Themistocleous¹⁵⁸, S. Shin¹⁰⁵, D. Shooltz¹²⁶, R. Shrock¹⁶⁸, L. Simard¹¹⁵, N. Simos¹⁷, J. Sinclair¹¹, G. Sinev⁵¹, J. Singh¹²¹, J. Singh¹²¹, V. Singh^{23,9}, R. Sipos²¹, F. W. Sippach⁴³, G. Sirri⁷⁹, A. Sitraka¹⁶⁴, K. Siyeon³⁶, D. Smargianaki¹⁶⁸, A. Smith⁵¹, A. Smith³¹, E. Smith⁹⁸, P. Smith⁹⁸, J. Smolik⁴⁵, M. Smy²⁶, P. Snopok⁹⁴, M. Soares Nunes³², H. Sobel²⁶, M. Soderberg¹⁷⁰, C. J. Solano Salinas⁹⁹, S. Söldner-Rembold¹²³, N. Solomey¹⁸⁴, V. Solovov¹¹⁴, W. E. Sondheim¹¹⁹, M. Sorel⁷⁸, J. Soto-Oton²², A. Sousa^{b,38}, K. Soustruznik³⁴, F. Spagliardi¹⁴¹, M. Spanu¹⁷, J. Spitz¹²⁵, N. J. C. Spooner¹⁶³, K. Spurgeon¹⁷⁰, R. Staley¹³, M. Stancari⁶², L. Stanco⁸⁶, H. M. Steiner¹¹⁷, J. Stewart¹⁷, B. Stillwell³⁵, J. Stock¹⁶⁴, F. Stocker²¹, T. Stokes¹²⁰, M. Strait¹³⁰, T. Strauss⁶², S. Striganov⁶², A. Stuart⁴⁰, D. Summers¹³¹, A. Surdo⁸², V. Susic¹⁰, L. Suter⁶², C. M. Sutera^{33,80}, R. Svoboda²⁵, B. Szczerbinska¹⁷², A. M. Szelc¹²³, R. Talaga⁴, H. A. Tanaka¹⁵⁹, B. Tapia Oregui¹⁷⁴, A. Tapper⁹⁵, S. Tariq⁶², E. Tatar⁹³, R. Tayloe⁹⁸, A. M. Teklu¹⁶⁸, M. Tenti⁷⁹, K. Terao¹⁵⁹, C. A. Ternes⁷⁸, F. Terranova^{83,127}, G. Testera⁸¹, A. Thea¹⁵⁸, J. L. Thompson¹⁶³, C. Thorn¹⁷, S. C. Timm⁶², J. Todd³⁸, A. Tonazzo¹⁴⁴, M. Torti^{83,127}, M. Tortola⁷⁸, F. Tortorici^{33,80}, D. Totani⁶², M. Toups⁶², C. Touramanis¹¹⁸, J. Trevor³⁰, W. H. Trzaska¹⁰⁶, Y. T. Tsai¹⁵⁹, Z. Tsamalaidze⁶⁶, K. V. Tsang¹⁵⁹, N. Tsverava⁶⁶, S. Tufanli²¹, C. Tull¹¹⁷, E. Tyley¹⁶³, M. Tzanov¹²⁰, M. A. Uchida³¹, J. Urheim⁹⁸, T. Usher¹⁵⁹, M. R. Vagins¹¹¹, P. Vahle¹⁸⁵, G. A. Valdiviesso⁵⁷, E. Valencia¹⁸⁵, Z. Vallari³⁰, J. W. F. Valle⁷⁸, S. Vallecorsa²¹, R. Van Berg¹⁴⁶, R. G. Van de Water¹¹⁹, D. Vanegas Forero³², F. Varanini⁸⁶, D. Vargas⁷⁷, G. Varner⁷⁴, J. Vasel⁹⁸, G. Vasseur²⁰, K. Vaziri⁶², S. Ventura⁸⁶, A. Verdugo²², S. Vergani³¹, M. A. Vermeulen¹³⁴, M. Verzocchi⁶², H. Vieira de Souza³², C. Vignoli⁶⁸, C. Vilela¹⁶⁸, B. Viren¹⁷, T. Vrba⁴⁵, T. Wachala¹³³, A. V. Waldron⁹⁵, M. Wallbank³⁸, H. Wang²⁷, J. Wang²⁵, Y. Wang²⁷, Y. Wang¹⁶⁸, K. Warburton¹⁰¹, D. Warner⁴², M. Wascko⁹⁵, D. Waters¹⁷⁸, A. Watson¹³, P. Weatherly⁵⁰, A. Weber^{158,141}, M. Weber¹¹, H. Wei¹⁷, A. Weinstein¹⁰¹, D. Wenman¹⁸⁶, M. Wetstein¹⁰¹, M. R. While¹⁶⁴, A. White¹⁷³, L. H. Whitehead³¹, D. Whittington¹⁷⁰, M. J. Wilking¹⁶⁸, C. Wilkinson¹¹, Z. Williams¹⁷³, F. Wilson¹⁵⁸, R. J. Wilson⁴², J. Wolcott¹⁷⁶, T. Wongjirad¹⁷⁶, K. Wood¹⁶⁸, L. Wood¹⁴², E. Worcester¹⁷, M. Worcester¹⁷,

- C. $Wret^{155}$, W. Wu^{62} , W. Wu^{26} , Y. $Xiao^{26}$, G. $Yang^{168}$, T. $Yang^{62}$, N. $Yershov^{89}$, K. $Yonehara^{62}$, T. $Young^{135}$, B. Yu^{17} , J. $Yu^{c,173}$, R. $Zaki^{189}$, J. $Zalesak^{44}$, L. $Zambelli^{48}$, B. $Zamorano^{69}$, A. $Zani^{84}$, L. Zazueta¹⁸⁵, G. P. Zeller⁶², J. Zennamo⁶², K. Zeug¹⁸⁶, C. Zhang¹⁷, M. Zhao¹⁷, E. Zhivun¹⁷, G. Zhu¹³⁹, E. D. Zimmerman⁴¹, M. Zito²⁰, S. Zucchelli^{79,14}, J. Zuklin⁴⁴, V. Zutshi¹³⁶, R. Zwaska⁶² ¹University of Amsterdam, NL-1098 XG Amsterdam, The Netherlands ² University of Antananarivo, Antananarivo 101, Madagascar ³ Universidad Antonio Nariño, Bogotá, Colombia Argonne National Laboratory, Argonne, IL 60439, USA 5 University of Arizona, Tucson, AZ 85721, USA Universidad Nacional de Asunción, San Lorenzo, Paraguay ⁷ University of Athens, Zografou GR 157 84, Greece ⁸ Universidad del Atlántico, Atlántico, Colombia ⁹ Banaras Hindu University, Varanasi - 221 005, India ¹⁰ University of Basel, CH-4056 Basel, Switzerland 11 University of Bern, CH-3012 Bern, Switzerland ¹² Beykent University, Istanbul, Turkey ¹³ University of Birmingham, Birmingham B15 2TT, United Kingdom 14 Università del Bologna, 40127 Bologna, Italy 15 Boston University, Boston, MA 02215, USA ¹⁶ University of Bristol, Bristol BS8 1TL, United Kingdom ¹⁷ Brookhaven National Laboratory, Upton, NY 11973, USA 18 University of Bucharest, Bucharest, Romania $\,$ 19 Centro Brasileiro de Pesquisas Físicas, Rio de Janeiro, RJ 22290-180, Brazil ²⁰ CEA/Saclay, IRFU Institut de Recherche sur les Lois Fondamentales de l'Univers, F-91191 Gif-sur-Yvette CEDEX, France ²¹ CERN, The European Organization for Nuclear Research, 1211 Meyrin, Switzerland ²² CIEMAT, Centro de Investigaciones Energéticas, Medioambientales y Tecnológicas, E-28040 Madrid, Spain ²³ Central University of South Bihar, Gaya – 824236, India ²⁴ University of California Berkeley, Berkeley, CA 94720, USA 25 University of California Davis, Davis, CA 95616, USA 26 University of California Irvine, Irvine, CA 92697, USA ²⁷ University of California Los Angeles, Los Angeles, CA 90095, USA 28 University of California Riverside, Riverside CA 92521, USA 29 University of California Santa Barbara, Santa Barbara, California 93106 USA 30 California Institute of Technology, Pasadena, CA 91125, USA ³¹ University of Cambridge, Cambridge CB3 0HE, United Kingdom 32 Universidade Estadual de Campinas, Campinas - SP, 13083-970, Brazil ³³ Università di Catania, 2 - 95131 Catania, Italy ³⁴ Institute of Particle and Nuclear Physics of the Faculty of Mathematics and Physics of the Charles University, 180 00 Prague 8, Czech Republic ³⁵ University of Chicago, Chicago, IL 60637, USA ³⁶ Chung-Ang University, Seoul 06974, South Korea ³⁷ Chungnam National University, Daejeon 34134, South Korea 38 University of Cincinnati, Cincinnati, OH 45221, USA ³⁹ Centro de Investigación y de Estudios Avanzados del Instituto Politécnico Nacional (Cinvestav), Mexico City, Mexico ⁴⁰ Universidad de Colima, Colima, Mexico ⁴¹ University of Colorado Boulder, Boulder, CO 80309, USA ⁴² Colorado State University, Fort Collins, CO 80523, USA $^{\rm 43}$ Columbia University, New York, NY 10027, USA ⁴⁴ Institute of Physics, Czech Academy of Sciences, 182 00 Prague 8, Czech Republic $^{\rm 45}$ Czech Technical University, 115 19 Prague 1, Czech Republic 46 Dakota State University, Madison, SD 57042, USA ⁴⁷ University of Dallas, Irving, TX 75062-4736, USA ⁴⁸ Laboratoire d'Annecy-le-Vieux de Physique des Particules, CNRS/IN2P3 and Université Savoie Mont Blanc, 74941 Annecy-le-Vieux, France ⁴⁹ Daresbury Laboratory, Cheshire WA4 4AD, United Kingdom 50 Drexel University, Philadelphia, PA 19104, USA 51 Duke University, Durham, NC 27708, USA 52 Durham University, Durham DH1 3LE, United Kingdom ⁵³ Universidad EIA, Antioquia, Colombia 54 ETH Zurich, Zurich, Switzerland 55 University of Edinburgh, Edinburgh EH8 9YL, United Kingdom
 - 56 Faculdade de Ciências da Universidade de Lisboa FCUL, 1749-016 Lisboa, Portugal
 - 57 Universidade Federal de Alfenas, Poços de Caldas MG, 37715-400, Brazil
 - 58 Universidade Federal de Goias, Goiania, GO 74690-900, Brazil
 - 59 Universidade Federal de São Carlos, Araras SP, 13604-900, Brazil
 - 60 Universidade Federal do ABC, Santo André SP, 09210-580 Brazil
 - 61 Universidade Federal do Rio de Janeiro, Rio de Janeiro RJ, 21941-901, Brazil
 - 62 Fermi National Accelerator Laboratory, Batavia, IL 60510, USA
 - ⁶³ University of Florida, Gainesville, FL 32611-8440, USA
 - ⁶⁴ Fluminense Federal University, 9 Icaraí Niterói RJ, 24220-900, Brazil

- 65 Università degli Studi di Genova, Genova, Italy ⁶⁶ Georgian Technical University, Tbilisi, Georgia ⁶⁷ Gran Sasso Science Institute, L'Aquila, Italy 68 Laboratori Nazionali del Gran Sasso, L'Aquila AQ, Italy 69 University of Granada & CAFPE, 18002 Granada, Spain ⁷⁰ University Grenoble Alpes, CNRS, Grenoble INP, LPSC-IN2P3, 38000 Grenoble, France ⁷¹ Universidad de Guanajuato, Guanajuato, C.P. 37000, Mexico 72 Harish-Chandra Research Institute, Jhunsi, Allahabad 211 019, India ⁷³ Harvard University, Cambridge, MA 02138, USA 74 University of Hawaii, Honolulu, HI 96822, USA 75 University of Houston, Houston, TX 77204, USA ⁷⁶ University of Hyderabad, Gachibowli, Hyderabad - 500 046, India 77 Institut de Fìsica d'Altes Energies, Barcelona, Spain 78 Instituto de Fisica Corpuscular, 46980 Paterna, Valencia, Spain 79 Istituto Nazionale di Fisica Nucleare Sezione di Bologna, 40127 Bologna BO, Italy 80 Istituto Nazionale di Fisica Nucleare Sezione di Catania, I-95123 Catania, Italy $^{\rm 81}$ Istituto Nazionale di Fisica Nucleare Sezione di Genova, 16146 Genova GE, Italy 82 Istituto Nazionale di Fisica Nucleare Sezione di Lecce, 73100 - Lecce, Italy 83 Istituto Nazionale di Fisica Nucleare Sezione di Milano Bicocca, 3 - I-20126 Milano, Italy 84 Istituto Nazionale di Fisica Nucleare Sezione di Milano, 20133 Milano, Italy 85 Istituto Nazionale di Fisica Nucleare Sezione di Napoli, I-80126 Napoli, Italy ⁸⁶ Istituto Nazionale di Fisica Nucleare Sezione di Padova, 35131 Padova, Italy 87 Istituto Nazionale di Fisica Nucleare Sezione di Pavia, I-27100 Pavia, Italy 88 Istituto Nazionale di Fisica Nucleare Laboratori Nazionali del Sud, 95123 Catania, Italy 89 Institute for Nuclear Research of the Russian Academy of Sciences, Moscow 117312, Russia 90 Institut de Physique des 2 Infinis de Lyon, 69622 Villeurbanne, France 91 Institute for Research in Fundamental Sciences, Tehran, Iran 92 Instituto Superior Técnico - IST, Universidade de Lisboa, Portugal 93 Idaho State University, Pocatello, ID 83209, USA 94 Illinois Institute of Technology, Chicago, IL 60616, USA ⁹⁵ Imperial College of Science Technology and Medicine, London SW7 2BZ, United Kingdom 96 Indian Institute of Technology Guwahati, Guwahati, 781 039, India 97 Indian Institute of Technology Hyderabad, Hyderabad, 502285, India ⁹⁸ Indiana University, Bloomington, IN 47405, USA 99 Universidad Nacional de Ingeniería, Lima 25, Perú 100 University of Iowa, Iowa City, IA 52242, USA 101 Iowa State University, Ames, Iowa 50011, USA 102 Iwate University, Morioka, Iwate 020-8551, Japan 103 University of Jammu, Jammu-180006, India 104 Jawaharlal Nehru University, New Delhi 110067, India 105 Jeonbuk National University, Jeonrabuk-do 54896, South Korea 106 University of Jyvaskyla, FI-40014, Finland ¹⁰⁷ High Energy Accelerator Research Organization (KEK), Ibaraki, 305-0801, Japan ¹⁰⁸ Korea Institute of Science and Technology Information, Daejeon, 34141, South Korea $^{109}~\mathrm{K}$ L University, Vaddeswaram, Andhra Pradesh 522502, India ¹¹⁰ Kansas State University, Manhattan, KS 66506, USA ¹¹¹ Kavli Institute for the Physics and Mathematics of the Universe, Kashiwa, Chiba 277-8583, Japan 112 National Institute of Technology, Kure College, Hiroshima, 737-8506, Japan ¹¹³ Kyiv National University, 01601 Kyiv, Ukraine 114 Laboratório de Instrumentação e Física Experimental de Partículas, 1649-003 Lisboa and 3004-516 Coimbra, Portugal 115 Laboratoire de l'Accélérateur Linéaire, 91440 Orsay, France 116 Lancaster University, Lancaster LA1 4YB, United Kingdom ¹¹⁷ Lawrence Berkeley National Laboratory, Berkeley, CA 94720, USA 118 University of Liverpool, L69 7ZE, Liverpool, United Kingdom ¹¹⁹ Los Alamos National Laboratory, Los Alamos, NM 87545, USA 120 Louisiana State University, Baton Rouge, LA 70803, USA ¹²¹ University of Lucknow, Uttar Pradesh 226007, India ¹²² Madrid Autonoma University and IFT UAM/CSIC, 28049 Madrid, Spain 123 University of Manchester, Manchester M13 9PL, United Kingdom 124 Massachusetts Institute of Technology, Cambridge, MA 02139, USA
- ¹²⁵ University of Michigan, Ann Arbor, MI 48109, USA
 ¹²⁶ Michigan State University, East Lansing, MI 48824, USA
- ¹²⁷ Università del Milano-Bicocca, 20126 Milano, Italy
 ¹²⁸ Università degli Studi di Milano, I-20133 Milano, Italy
- 129 University of Minnesota Duluth, Duluth, MN 55812, USA
- ¹³⁰ University of Minnesota Twin Cities, Minneapolis, MN 55455, USA
- ¹³¹ University of Mississippi, University, MS 38677 USA
 ¹³² University of New Mexico, Albuquerque, NM 87131, USA
- 133 H. Niewodniczański Institute of Nuclear Physics, Polish Academy of Sciences, Cracow, Poland
- 134 Nikhef National Institute of Subatomic Physics, 1098 XG Amsterdam, Netherlands
- 135 University of North Dakota, Grand Forks, ND 58202-8357, USA

- 136 Northern Illinois University, DeKalb, Illinois 60115, USA
- 137 Northwestern University, Evanston, Il 60208, USA
- ¹³⁸ University of Notre Dame, Notre Dame, IN 46556, USA
- 139 Ohio State University, Columbus, OH 43210, USA
- 140 Oregon State University, Corvallis, OR 97331, USA
- ¹⁴¹ University of Oxford, Oxford, OX1 3RH, United Kingdom
- ¹⁴² Pacific Northwest National Laboratory, Richland, WA 99352, USA
- 143 Universtà degli Studi di Padova, I-35131 Padova, Italy
- ¹⁴⁴ Université de Paris, CNRS, Astroparticule et Cosmologie, F-75006, Paris, France
- ¹⁴⁵ Università degli Studi di Pavia, 27100 Pavia PV, Italy
- ¹⁴⁶ University of Pennsylvania, Philadelphia, PA 19104, USA
- 147 Pennsylvania State University, University Park, PA 16802, USA
- ¹⁴⁸ Physical Research Laboratory, Ahmedabad 380 009, India
- ¹⁴⁹ Università di Pisa, I-56127 Pisa, Italy
- ¹⁵⁰ University of Pittsburgh, Pittsburgh, PA 15260, USA
- 151 Pontificia Universidad Católica del Perú, Lima, Perú
- 152 University of Puerto Rico, Mayaguez 00681, Puerto Rico, USA
- 153 Punjab Agricultural University, Ludhiana 141004, India
- ¹⁵⁴ Radboud University, NL-6525 AJ Nijmegen, Netherlands
- 155 University of Rochester, Rochester, NY 14627, USA
- ¹⁵⁶ Royal Holloway College London, TW20 0EX, United Kingdom
- ¹⁵⁷ Rutgers University, Piscataway, NJ, 08854, USA
- 158 STFC Rutherford Appleton Laboratory, Didcot OX11 0QX, United Kingdom
- 159 SLAC National Accelerator Laboratory, Menlo Park, CA 94025, USA
- ¹⁶⁰ Sanford Underground Research Facility, Lead, SD, 57754, USA
- ¹⁶¹ Università del Salento, 73100 Lecce, Italy
- 162 Universidad Sergio Arboleda, 11022 Bogotá, Colombia
- ¹⁶³ University of Sheffield, Sheffield S3 7RH, United Kingdom
- ¹⁶⁴ South Dakota School of Mines and Technology, Rapid City, SD 57701, USA
- 165 South Dakota State University, Brookings, SD 57007, USA
- ¹⁶⁶ University of South Carolina, Columbia, SC 29208, USA
- 167 Southern Methodist University, Dallas, TX 75275, USA
- 168 Stony Brook University, SUNY, Stony Brook, New York 11794, USA
- 169 University of Sussex, Brighton, BN1 9RH, United Kingdom
- ¹⁷⁰ Syracuse University, Syracuse, NY 13244, USA
- ¹⁷¹ University of Tennessee at Knoxville, TN, 37996, USA
- 172 Texas A&M University Corpus Christi, Corpus Christi, TX 78412, USA
- 173 University of Texas at Arlington, Arlington, TX 76019, USA
- ¹⁷⁴ University of Texas at Austin, Austin, TX 78712, USA
- 175 University of Toronto, Toronto, Ontario M5S 1A1, Canada
- 176 Tufts University, Medford, MA 02155, USA
- ¹⁷⁷ Universidade Federal de São Paulo, 09913-030, São Paulo, Brazil
- 178 University College London, London, WC1E 6BT, United Kingdom
- 179 Valley City State University, Valley City, ND 58072, USA
- ¹⁸⁰ Variable Energy Cyclotron Centre, 700 064 West Bengal, India
- Virginia Tech, Blacksburg, VA 24060, USA
 University of Warsaw, 00-927 Warsaw, Poland
- 183 University of Warwick, Coventry CV4 7AL, United Kingdom
- ¹⁸⁴ Wichita State University, Wichita, KS 67260, USA
- 185 William and Mary, Williamsburg, VA 23187, USA
- ¹⁸⁶ University of Wisconsin Madison, Madison, WI 53706, USA
- ¹⁸⁷ Yale University, New Haven, CT 06520, USA
- ¹⁸⁸ Yerevan Institute for Theoretical Physics and Modeling, Yerevan 0036, Armenia
- 189 York University, Toronto M3J 1P3, Canada

August 31, 2020

 $^{^{\}rm b} \mbox{E-mail: alex.sousa@uc.edu}$

^cE-mail: jaehoon@uta.edu

Abstract The Deep Underground Neutrino Experiment (DUNE) will be a powerful tool for a variety of physics topics. The high-intensity proton beams provide a large neutrino flux, sampled by a near detector system consisting of a combination of capable precision detectors, and by the massive far detector system located deep underground. This configuration sets up DUNE as a machine for discovery, as it enables opportunities not only to perform precision neutrino measurements that may uncover deviations from the present threeflavor mixing paradigm, but also to discover new particles and unveil new interactions and symmetries beyond those predicted in the Standard Model (SM). Of the many potential beyond the Standard Model (BSM) topics DUNE will probe, this paper presents a selection of studies quantifying DUNE's sensitivities to sterile neutrino mixing, heavy neutral leptons, non-standard interactions, CPT symmetry violation, Lorentz invariance violation, neutrino trident production, dark matter from both beam induced and cosmogenic sources, baryon number violation, and other new physics topics that complement those at high-energy colliders and significantly extend the present reach.

1 Introduction

The Deep Underground Neutrino Experiment (DUNE) is a next-generation, long-baseline (LBL) neutrino oscillation experiment, designed to be sensitive to ν_{μ} to ν_e oscillation. The experiment consists of a high-power, broadband neutrino beam, a powerful precision near detector (ND) complex located at Fermi National Accelerator Laboratory, in Batavia, Illinois, USA, and a massive liquid argon time-projection chamber (LArTPC) far detector (FD) located at the 4850 ft level of Sanford Underground Research Facility (SURF), in Lead, South Dakota, USA. The baseline of 1285 km provides sensitivity, in a single experiment, to all parameters governing LBL neutrino oscillation. The deep underground location of the FD facilitates sensitivity to nucleon decay and other rare processes including low-energy neutrino detection enabling, for instance, observation of neutrinos from a core-collapse supernova.

Owing to the high-power proton beam facility, the ND consists of precision detectors capable of off-axis data taking and the massive FD, DUNE provides enormous opportunities to probe phenomena beyond the SM traditionally difficult to reach in neutrino experiments. Of such vast, rich physics topics that profoundly expand those probed in the past neutrino experiments, this paper reports a selection of studies of DUNE's sensitivity to a variety of BSM particles and effects, initially presented in the physics volume of the DUNE

Technical Design Report (TDR) [1] recently made available. Some of these phenomena impact the LBL oscillation measurement, while others may be detected by DUNE using specific analyses.

Section 2 describes some of the common assumptions and tools used in these analyses. Section 3 discusses sensitivity to sterile neutrinos, Section 4 looks into the effect of non-unitary of the neutrino mixing matrix, Section 5 describes sensitivity to non-standard neutrino interactions, Section 6 discusses sensitivity to CPT and Lorentz violation, Section 7 describes the sensitivity to new physics by measuring neutrino trident production, Section 8 discusses various dark matter searches that could be performed by DUNE, Section 9 describes sensitivity to baryon number violation by one and two units, and Section 10 lists some other possible avenues for BSM physics searches.

These studies reveal that DUNE can probe a rich and diverse BSM phenomenology at the discovery level, as in the case of searches for dark matter created in the high-power proton beam interactions and from cosmogenic sources, or by significantly improving existing constraints, as in the cases of sterile neutrino mixing, nonstandard neutrino interacions, CPT violation, new physics enhancing neutrino trident production, and nucleon decay.

2 Analysis Details

The BSM searches presented in this paper span a wide variety of physics topics and techniques. The analyses rely on neutrino beam data taken at the ND and/or FD, atmospheric or other astrophysical sources of neutrinos, or signal from the detector material itself, as in nucleon decay searches. This section summarizes some of the common assumptions and tools used in the analyses, with more details provided in the following sections.

2.1 Detector Assumptions

The DUNE FD will consist of four 10 kt active mass LArTPC modules with integrated photon detection systems (PD systems) [2–4]. In these analyses, we assume all four modules have identical responses. All of the analyses described will use data from the FD, except for the analyses presented in Sections 7, 8.1, and 10.3, which use data exclusively from the ND.

The ND will be located at a distance of 574 m from the target. The ND concept consists of a modular LArTPC, a magnetized high-pressure gas argon TPC and a beam monitor. The combination of the first two

detectors is planned to be movable to sample the off-axis neutrino spectrum to reduce flux uncertainties, a concept called DUNE-PRISM [1]. Since the ND configuration, however, was not yet finalized at the time these studies were performed, we adopted only the LArTPC component of the detector and its fiducial volume. In the analyses presented here, the LArTPC is assumed to be 7 m wide, 3 m high, and 5 m long. The fiducial volume is assumed to include the detector volume up to 50 cm of each face of the detector. The ND properties are given in Table 1. The signal and background efficiencies vary with the physics model being studied. Detailed signal and background efficiencies for each physics topic are discussed along with each analysis.

Table 1 LArTPC ND properties used in some of the BSM physics analyses.

Properties	Values	
Active volume	7 m wide, 3 m high, 5 m long	
Fiducial volume	6 m wide, 2 m high, 4 m long	
Total mass	147 ton	
Fiducial mass	67.2 ton	
Distance from target	$574\mathrm{m}$	

2.2 Neutrino Beam Assumptions

The analyses described in Sections 3, 4, 5, and 6 are based on analysis of neutrino beam data at both the ND and FD. The DUNE neutrino beam is produced using protons from Fermilab's Main Injector and a traditional horn-focusing system [5]. The polarity of the focusing magnets may be reversed to produce a neutrino- or antineutrino-dominated beam. This optimized beam configuration includes a three-horn focusing system with a 1 m long target embedded within the first horn and a decay pipe with 194 m length and 4 m diameter. The neutrino flux produced by this beamline is simulated at a distance of 574 m downstream of the neutrino target for the ND and 1285 km for the FD. Fluxes have been generated for both neutrino mode and antineutrino mode using G4LBNF [1, 6], a GEANT4based simulation [7–9].

Results based on beam neutrino data are given for a 300 kt \cdot MW \cdot year exposure. With the current deployment plan [1], this exposure will be achieved in approximately 7 years once the beam is operational. For results not based on beam data, the exposure is given in units of kt \cdot year in each relevant section.

2.3 Tools

In the analyses presented in Sections 3, 4, 5, and 6, the simulation of the DUNE experimental setup was performed with the General Long-Baseline Experiment Simulator (GLoBES) software [10,11]. Unless otherwise noted, the neutrino fluxes used in the BSM physics analysis are the same as those used in the DUNE LBL three-flavor analysis [1]. The configuration of the beam used in ND analyses is assumed to be a 120 GeV proton beam with 1.2 MW beam power at 56% uptime, providing 1.1×10^{21} POT/year. Cross-section files describing neutral current (NC) and charged current (CC) interactions with argon are generated using Generates Events for Neutrino Interaction Experiments (GENIE) [12, 13] version 2.8.4. The true-to-reconstructed smearing matrices and the selection efficiency as a function of energy for various signal and background modes are generated using nominal DUNE MC simulation. A 40 kt fiducial mass is assumed for the FD, exposed to a $120\,\mathrm{GeV}$, $1.2\,\mathrm{MW}$ beam. The ν_e and $\bar{\nu}_e$ appearance signal modes have independent normalization uncertainties of 2% each, while ν_{μ} and $\bar{\nu}_{\mu}$ disappearance signal modes have independent normalization uncertainties of 5%. The background normalization uncertainties range from 5% to 20% and include correlations among various sources of background. More details can be found in Ref. [14]. The single-particle detector responses used for the analyses are listed in Table 2.

Table 2 FD properties used in the BSM physics analyses.

Particle	Threshold	Energy	Angular
Type		Resolution	Resolution
μ^{\pm}	$30~{ m MeV}$	Contained: track length	1°
$e^{\pm}_{\pi^{\pm}}$	30 MeV	2%	1°
	100 MeV	30%	5°

The neutrino tridents search presented in Section 7, and the baryon number violation analyses presented in Section 9 use samples of simulated and reconstructed signal and background events, produced using standard DUNE detection simulation and reconstruction software. Further details are given in those sections.

For analyses that use neither GLoBES nor the standard DUNE simulation and reconstruction software, such as the Dark Matter analyses described in Section 8 and several of the analyses described in Section 10, details are given in the relevant sections.

3 Sterile Neutrino Mixing

Experimental results in tension with the threeneutrino-flavor paradigm, which may be interpreted as mixing between the known active neutrinos and one or more sterile states, have led to a rich and diverse program of searches for oscillations into sterile neutrinos [15, 16]. DUNE is sensitive over a broad range of potential sterile neutrino mass splittings by looking for disappearance of CC and NC interactions over the long distance separating the ND and FD, as well as over the short baseline of the ND. With a longer baseline, a more intense beam, and a high-resolution large-mass FD, compared to previous experiments, DUNE provides a unique opportunity to improve significantly on the sensitivities of the existing probes, and greatly enhance the ability to map the extended parameter space if a sterile neutrino is discovered. In the sterile neutrino mixing studies presented here, we assume a minimal 3+1 oscillation scenario with three active neutrinos and one sterile neutrino, which includes a new independent neutrino mass-squared difference, Δm_{41}^2 , and for which the mixing matrix is extended with three new mixing angles, θ_{14} , θ_{24} , θ_{34} , and two additional phases δ_{14} and δ_{24} .

Disappearance of the beam neutrino flux between the ND and FD results from the quadratic suppression of the sterile mixing angle measured in appearance experiments, $\theta_{\mu e}$, with respect to its disappearance counterparts, $\theta_{\mu \mu} \approx \theta_{24}$ for LBL experiments, and $\theta_{ee} \approx \theta_{14}$ for reactor experiments. These disappearance effects have not yet been observed and are in tension with appearance results [15, 16] when global fits of all available data are carried out. The exposure of DUNE's high-resolution FD to the high-intensity LBNF beam will also allow direct probes of nonstandard electron (anti)neutrino appearance.

DUNE will look for active-to-sterile neutrino mixing using the reconstructed energy spectra of both NC and CC neutrino interactions in the FD, and their comparison to the extrapolated predictions from the ND measurement. Since NC cross sections and interaction topologies are the same for all three active neutrino flavors, the NC spectrum is insensitive to standard neutrino mixing. However, should there be oscillations into a fourth light neutrino, an energy-dependent depletion of the neutrino flux would be observed at the FD, as the sterile neutrino would not interact in the detector volume. Furthermore, if sterile neutrino mixing is driven by a large mass-square difference $\Delta m_{41}^2 \sim 1 \, {\rm eV}^2$, the CC spectrum will be distorted at energies higher than the energy corresponding to the standard oscillation max-

imum. Therefore, CC disappearance is also a powerful probe of sterile neutrino mixing at long baselines.

We assume the mixing matrix augmented with one sterile state is parametrized by $U = R_{34}S_{24}S_{14}R_{23}S_{13}R_{12}$ [17], where R_{ij} is the rotational matrix for the mixing angle θ_{ij} , and S_{ij} represents a complex rotation by the mixing angle θ_{ij} and the CP-violating phase δ_{ij} . At long baselines the NC disappearance probability to first order for small mixing angles is then approximated by:

$$1 - P(\nu_{\mu} \to \nu_{s}) \approx 1 - \cos^{4}\theta_{14}\cos^{2}\theta_{34}\sin^{2}2\theta_{24}\sin^{2}\Delta_{41}$$
$$-\sin^{2}\theta_{34}\sin^{2}2\theta_{23}\sin^{2}\Delta_{31}$$
$$+ \frac{1}{2}\sin\delta_{24}\sin\theta_{24}\sin2\theta_{23}\sin\Delta_{31},$$
 (1)

where $\Delta_{ji} = \frac{\Delta m_{ji}^2 L}{4E}$. The relevant oscillation probability for ν_{μ} CC disappearance is the ν_{μ} survival probability, similarly approximated by:

$$P(\nu_{\mu} \to \nu_{\mu}) \approx 1 - \sin^{2} 2\theta_{23} \sin^{2} \Delta_{31}$$

$$+ 2 \sin^{2} 2\theta_{23} \sin^{2} \theta_{24} \sin^{2} \Delta_{31}$$

$$- \sin^{2} 2\theta_{24} \sin^{2} \Delta_{41}.$$
(2)

Finally, the disappearance of $\stackrel{(-)}{\nu_e}$ CC is described by:

$$P(\stackrel{(-)}{\nu_e} \to \stackrel{(-)}{\nu_e}) \approx 1 - \sin^2 2\theta_{13} \sin^2 \Delta_{31} - \sin^2 2\theta_{14} \sin^2 \Delta_{41}.$$
(3)

Figure 1 shows how the standard three-flavor oscillation probability is distorted at neutrino energies above the standard oscillation peak when oscillations into sterile neutrinos are included.

The sterile neutrino effects have been implemented in GLoBES via the existing plug-in for sterile neutrinos and nonstandard interactions (NSI) [18]. As described above, the ND will play a very important role in the sensitivity to sterile neutrinos both directly, for rapid oscillations with $\Delta m_{41}^2 > 1 \text{ eV}^2$ where the sterile oscillation matches the ND baseline, and indirectly, at smaller values of Δm_{41}^2 where the ND is crucial to reduce the systematic uncertainties affecting the FD to increase its sensitivity. To include these ND effects in these studies, the most recent GLoBES DUNE configuration files describing the FD were modified by adding a ND with correlated systematic errors with the FD. As a first approximation, the ND is assumed to be an identical scaled-down version of the TDR FD, with identical efficiencies, backgrounds and energy reconstruction. The systematic uncertainties originally defined in the

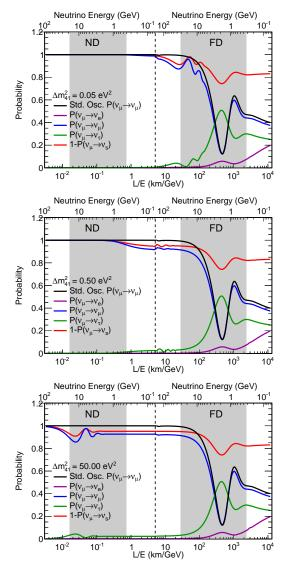


Fig. 1 Regions of L/E probed by the DUNE detector compared to 3-flavor and 3+1-flavor neutrino disappearance and appearance probabilities. The gray-shaded areas show the range of true neutrino energies probed by the ND and FD. The top axis shows true neutrino energy, increasing from right to left. The top plot shows the probabilities assuming mixing with one sterile neutrino with $\Delta m_{41}^2 = 0.05 \text{ eV}^2$, corresponding to the slow oscillations regime. The middle plot assumes mixing with one sterile neutrino with $\Delta m_{41}^2 = 0.5 \text{ eV}^2$, corresponding to the intermediate oscillations regime. The bottom plot includes mixing with one sterile neutrino with $\Delta m_{41}^2 = 50 \text{ eV}^2$, corresponding to the rapid oscillations regime. As an example, the slow sterile oscillations cause visible distortions in the three-flavor ν_{μ} survival probability (blue curve) for neutrino energies $\sim 10\,\mathrm{GeV}$, well above the threeflavor oscillation minimum.

GLoBES DUNE conceptual design report (CDR) configuration already took into account the effect of the ND constraint. Thus, since we are now explicitly simulating the ND, larger uncertainties have been adopted but partially correlated between the different channels

in the ND and FD, so that their impact is reduced by the combination of both data sets. The full set of systematic uncertainties employed in the sterile neutrino studies is listed in Table 3.

Finally, for oscillations observed at the ND, the uncertainty on the production point of the neutrinos can play an important role. We have included an additional 20% energy smearing, which produces a similar effect given the L/E dependence of oscillations. We implemented this smearing in the ND through multiplication of the migration matrices provided with the GLoBES files by an additional matrix with the 20% energy smearing obtained by integrating the Gaussian

$$R^{c}(E, E') \equiv \frac{1}{\sigma(E)\sqrt{2\pi}} e^{-\frac{(E-E')^{2}}{2(\sigma(E))^{2}}},$$
 (4)

with $\sigma(E) = 0.2E$ in reconstructed energy E', where E is the true neutrino energy from simulation.

By default, GLoBES treats all systematic uncertainties included in the fit as normalization shifts. However, depending on the value of Δm_{41}^2 , sterile mixing will induce shape distortions in the measured energy spectrum beyond simple normalization shifts. As a consequence, shape uncertainties are very relevant for sterile neutrino searches, particularly in regions of parameter space where the ND, with virtually infinite statistics, has a dominant contribution. The correct inclusion of systematic uncertainties affecting the shape of the energy spectrum in the two-detector fit GLoBES framework used for this analysis posed technical and computational challenges beyond the scope of the study. Therefore, for each limit plot, we present two limits bracketing the expected DUNE sensitivity limit, namely: the black limit line, a best-case scenario, where only normalization shifts are considered in a ND+FD fit, where the ND statistics and shape have the strongest impact; and the grey limit line, corresponding to a worst-case scenario where only the FD is considered in the fit, together with a rate constraint from the ND.

Studying the sensitivity to θ_{14} , the dominant channels are those regarding ν_e disappearance. Therefore, only the ν_e CC sample is analyzed and the channels for NC and ν_{μ} CC disappearance are not taken into account, as they do not influence greatly the sensitivity and they slow down the simulations. The sensitivity at the 90% confidence level (CL), taking into account the systematic uncertainties mentioned above, is shown in Fig. 2, along with a comparison to current constraints.

For the θ_{24} mixing angle, we analyze the ν_{μ} CC disappearance and the NC samples, which are the main

Type of error	Value	affects	ND/FD correlated?
ND fiducial volume	0.01	all ND events	no
FD fiducial volume	0.01	all FD events	no
flux signal component	0.08	all events from signal comp.	yes
flux background component	0.15	all events from bckg comp.	yes
flux signal component n/f	0.004	all events from signal comp. in ND	no
flux background component n/f	0.02	all events from bckg comp. in ND	no
CC cross section (each flav.)	0.15	all events of that flavour	yes
NC cross section	0.25	all NC events	yes
CC cross section (each flav.) n/f	0.02	all events of that flavour in ND	no
NC cross section n/f	0.02	all NC events in ND	no

Table 3 List of systematic errors assumed in the sterile neutrino studies.

contributors to the sensitivity. The results are shown in Fig. 2, along with comparisons with present constraints.

In the case of the θ_{34} mixing angle, we look for disappearance in the NC sample, the only contributor to this sensitivity. The results are shown in Fig. 3. Further, a comparison with previous experiments sensitive to ν_{μ} , ν_{τ} mixing with large mass-squared splitting is possible by considering an effective mixing angle $\theta_{\mu\tau}$, such that $\sin^2 2\theta_{\mu\tau} \equiv 4|U_{\tau 4}|^2|U_{\mu 4}|^2 = \cos^4 \theta_{14}\sin^2 2\theta_{24}\sin^2 \theta_{34}$, and assuming conservatively that $\cos^4 \theta_{14} = 1$, and $\sin^2 2\theta_{24} = 1$. This comparison with previous experiments is also shown in Fig. 3. The sensitivity to θ_{34} is largely independent of Δm_{41}^2 , since the term with $\sin^2 \theta_{34}$ in the expression describing $P(\nu_{\mu} \to \nu_s)$ Eq. (1), depends solely on the Δm_{31}^2 mass splitting.

Another quantitative comparison of our results for θ_{24} and θ_{34} with existing constraints can be made for projected upper limits on the sterile mixing angles assuming no evidence for sterile oscillations is found, and picking the value of $\Delta m_{41}^2 = 0.5 \text{ eV}^2$ corresponding to the simpler counting experiment regime. For the 3+1 model, upper limits of $\theta_{24} < 1.8^{\circ}$ (15.1°) and $\theta_{34} < 15.0^{\circ}$ (25.5°) are obtained at the 90% CL from the presented best(worst)-case scenario DUNE sensitivities. If expressed in terms of the relevant matrix elements

$$|U_{\mu 4}|^2 = \cos^2 \theta_{14} \sin^2 \theta_{24} |U_{\tau 4}|^2 = \cos^2 \theta_{14} \cos^2 \theta_{24} \sin^2 \theta_{34},$$
 (5)

these limits become $|U_{\mu4}|^2 < 0.001$ (0.068) and $|U_{\tau4}|^2 < 0.067$ (0.186) at the 90% CL, where we conservatively assume $\cos^2\theta_{14} = 1$ in both cases, and additionally $\cos^2\theta_{24} = 1$ in the second case.

Finally, sensitivity to the $\theta_{\mu e}$ effective mixing angle, defined as $\sin^2 2\theta_{\mu e} \equiv 4|U_{e4}|^2|U_{\mu 4}|^2 = \sin^2 2\theta_{14}\sin^2\theta_{24}$, is shown in Fig. 4, which also displays a comparison with the allowed regions from the Liquid Scintilator Neutrino Detector (LSND) and MiniBooNE, as well as

with present constraints and projected constraints from the Fermilab Short-Baseline Neutrino (SBN) program.

As an illustration, Fig. 4 also shows DUNE's discovery potential for a scenario with one sterile neutrino governed by the LSND best-fit parameters:

 $(\Delta m_{41}^2 = 1.2 \text{ eV}^2; \sin^2 2\theta_{\mu e} = 0.003)$ [20]. A small 90% CL allowed region is obtained, which can be compared with the LSND allowed region in the same figure.

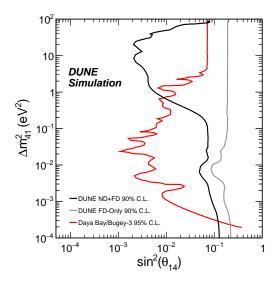
4 Non-Unitarity of the Neutrino Mixing Matrix

A generic characteristic of most models explaining the neutrino mass pattern is the presence of heavy neutrino states, additional to the three light states of the SM of particle physics [21–23]. These types of models imply that the 3×3 Pontecorvo-Maki-Nakagawa-Sakata (PMNS) matrix is not unitary due to mixing with additional states. Besides the type-I seesaw mechanism [24–27], different low-scale seesaw models include right-handed neutrinos that are relatively not-so-heavy, with mass of 1-10 TeV [28], and perhaps detectable at collider experiments.

These additional heavy leptons would mix with the light neutrino states and, as a result, the complete unitary mixing matrix would be a squared $n \times n$ matrix, with n the total number of neutrino states. Therefore, the usual 3×3 PMNS matrix, which we dub N to stress its non-standard nature, will be non-unitary. One possible general way to parameterize these unitarity deviations in N is through a triangular matrix $[29]^1$

$$N = \begin{pmatrix} 1 - \alpha_{ee} & 0 & 0 \\ \alpha_{\mu e} & 1 - \alpha_{\mu \mu} & 0 \\ \alpha_{\tau e} & \alpha_{\tau \mu} & 1 - \alpha_{\tau \tau} \end{pmatrix} U, \tag{6}$$

 $^{^{1}}$ For a similar parameterization corresponding to a (3+1) and a (3+3)-dimensional mixing matrix, see Refs. [30,31]



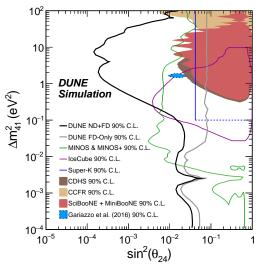


Fig. 2 The top plot shows the DUNE sensitivities to θ_{14} from the ν_e CC samples at the ND and FD, along with a comparison with the combined reactor result from Daya Bay and Bugey-3. The bottom plot is adapted from Ref. [19] and displays sensitivities to θ_{24} using the ν_{μ} CC and NC samples at both detectors, along with a comparison with previous and existing experiments. In both cases, regions to the right of the contours are excluded.

with U representing the unitary PMNS matrix, and the α_{ij} representing the non-unitary parameters.² In the limit where $\alpha_{ij}=0$, N becomes the usual PMNS mixing matrix.

The triangular matrix in this equation accounts for the non-unitarity of the 3×3 matrix for any number of extra neutrino species. This parametrization has been shown to be particularly well-suited for oscillation

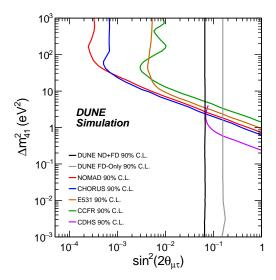


Fig. 3 Comparison of the DUNE sensitivity to θ_{34} using the NC samples at the ND and FD with previous and existing experiments. Regions to the right of the contour are excluded.

searches [29,32] since, compared to other alternatives, it minimizes the departures of its unitary component U from the mixing angles that are directly measured in neutrino oscillation experiments when unitarity is assumed.

The phenomenological implications of a non-unitary leptonic mixing matrix have been extensively studied in flavor and electroweak precision observables as well as in the neutrino oscillation phenomenon [27, 29, 33–53]. For recent global fits to all flavor and electroweak precision data summarizing present bounds on non-unitarity see Refs. [47,54].

Recent studies have shown that DUNE can constrain the non-unitarity parameters [32,53]. The summary of the 90% CL bounds on the different α_{ij} elements profiled over all other parameters is given in Table 4.

Table 4 Expected 90% CL constraints on the non-unitarity parameters α from DUNE.

Parameter	Constraint	
α_{ee}	0.3	
$lpha_{\mu\mu}$	0.2	
$\alpha_{ au au}$	0.8	
$lpha_{\mu e}$	0.04	
$lpha_{ au e}$	0.7	
$lpha_{ au\mu}$	0.2	

These bounds are comparable with other constraints from present oscillation experiments, although they are not competitive with those obtained from flavor

²The original parameterization in Ref. [29] uses α_{ii} instead of $\alpha_{\beta\gamma}$. The equivalence between the two notations is as follows: $\alpha_{ii} = 1 - \alpha_{\beta\beta}$ and $\alpha_{ij} = \alpha_{\beta\gamma}$.

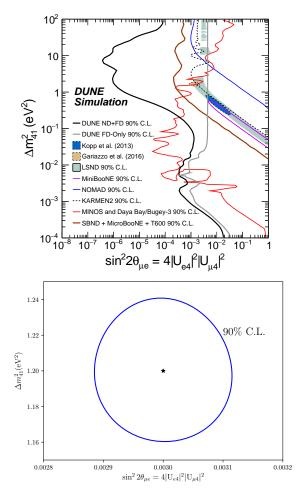


Fig. 4 DUNE sensitivities to $\theta_{\mu e}$ from the appearance and disappearance samples at the ND and FD is shown on the top plot, along with a comparison with previous existing experiments and the sensitivity from the future SBN program. Regions to the right of the DUNE contours are excluded. The plot is adapted from Ref. [19]. In the bottom plot, the ellipse displays the DUNE discovery potential assuming $\theta_{\mu e}$ and Δm_{41}^2 set at the best-fit point determined by LSND [20] (represented by the star) for the best-case scenario referenced in the text.

and electroweak precision data. For this analysis, and those presented below, we have used the GLoBES software [10,11] with the DUNE CDR configuration presented in Ref. [14], and assuming a data exposure of $300~{\rm kt}\cdot{\rm MW}\cdot{\rm year}$. The standard (unitary) oscillation parameters have also been treated as in [14]. The unitarity deviations have been included both by an independent code (used to obtain the results shown in Ref. [53]) and via the Monte Carlo Utility Based Experiment Simulator (MonteCUBES) [55] plug-in to cross validate our results.

Conversely, the presence of non-unitarity may affect the determination of the Dirac charge parity (CP)-violating phase δ_{CP} in LBL experiments [51,53,54]. In-

deed, when allowing for unitarity deviations, the expected CP discovery potential for DUNE could be significantly reduced. However, the situation is alleviated when a combined analysis with the constraints on nonunitarity from other experiments is considered. This is illustrated in Fig. 5. In the left panel, the discovery potential for charge-parity symmetry violation (CPV) is computed when the non-unitarity parameters introduced in Eq. (6) are allowed in the fit. While for the Asimov data all $\alpha_{ij} = 0$, the non-unitary parameters are allowed to vary in the fit with 1σ priors of 10^{-1} , 10^{-2} and 10^{-3} for the dotted green, dashed blue and solid black lines respectively. For the dot-dashed red line no prior information on the non-unitarity parameters has been assumed. As can be observed, without additional priors on the non-unitarity parameters, the capabilities of DUNE to discover CPV from δ_{CP} would be seriously compromised [53]. However, with priors of order 10^{-2} matching the present constraints from other neutrino oscillation experiments [32,53], the sensitivity expected in the three-flavor model is almost recovered. If the more stringent priors of order 10^{-3} stemming from flavor and electroweak precision observables are added [47, 54], the standard sensitivity is obtained.

The right panel of Fig. 5 concentrates on the impact of the phase of the element $\alpha_{\mu e}$ in the discovery potential of CPV from δ_{CP} , since this element has a very important impact in the ν_e appearance channel. In this plot the modulus of α_{ee} , $\alpha_{\mu\mu}$ and $\alpha_{\mu e}$ have been fixed to 10^{-1} , 10^{-2} , 10^{-3} and 0 for the dot-dashed red, dotted green, dashed blue and solid black lines respectively. All other non-unitarity parameters have been set to zero and the phase of $\alpha_{\mu e}$ has been allowed to vary both in the fit and in the Asimov data, showing the most conservative curve obtained. As for the right panel, it can be seen that a strong deterioration of the CP discovery potential could be induced by the phase of $\alpha_{\mu e}$ (see Ref. [53]). However, for unitarity deviations of order 10^{-2} , as required by present neutrino oscillation data constraints, the effect is not too significant in the range of δ_{CP} for which a 3σ exclusion of CP conservation would be possible and it becomes negligible if the stronger 10^{-3} constraints from flavor and electroweak precision data are taken into account.

Similarly, the presence of non-unitarity worsens degeneracies involving θ_{23} , making the determination of the octant or even its maximality challenging. This situation is shown in Fig. 6 where an input value of $\theta_{23} = 42.3^{\circ}$ was assumed. As can be seen, the fit in presence of non-unitarity (solid lines) introduces degeneracies for the wrong octant and even for maximal mixing [32]. However, these degeneracies are resolved upon the inclusion of present priors on the non-unitarity pa-

rameters from other oscillation data (dashed lines) and a clean determination of the standard oscillation parameters following DUNE expectations is again recovered.

The sensitivity that DUNE would provide to the non-unitarity parameters is comparable to that from present oscillation experiments, while not competitive to that from flavor and electroweak precision observables, which are roughly an order of magnitude more stringent. On the other hand, the capability of DUNE to determine the standard oscillation parameters such as CPV from δ_{CP} or the octant or maximality of θ_{23} would be seriously compromised by unitarity deviations in the PMNS matrix. This negative impact is however significantly reduced when priors on the size of these deviations from other oscillation experiments are considered, and disappears altogether if the more stringent constraints from flavor and electroweak precision data are added instead.

5 Non-Standard Neutrino Interactions

Non-standard neutrino interactions (NSI), affecting neutrino propagation through the Earth, can significantly modify the data to be collected by DUNE as long as the new physics parameters are large enough [56]. Leveraging its very long baseline and wide-band beam, DUNE is uniquely sensitive to these probes. NSI may impact the determination of current unknowns such as CPV [57, 58], mass hierarchy [59, 60] and octant of θ_{23} [61]. If the DUNE data are consistent with the standard oscillation for three massive neutrinos, offdiagonal NC NSI effects of order $0.1 G_F$, considering 68to 95% CL affecting neutrino propagation through the Earth, can be ruled out. [62, 63]. We note that DUNE might improve current constraints on $|\epsilon_{e\tau}^m|$ and $|\epsilon_{e\mu}^m|$, the electron flavor-changing NSI intensity parameters (see Eq. 8), by a factor 2-5 [56, 64, 65]. New CC interactions can also lead to modifications in the production, at the beam source, and the detection of neutrinos. The findings on source and detector NSI studies at DUNE are presented in [66, 67], in which DUNE does not have sensitivity to discover or to improve bounds on source/detector NSI. In particular, the simultaneous impact on the measurement of $\delta_{\rm CP}$ and θ_{23} is investigated in detail. Depending on the assumptions, such as the use of the ND and whether NSI at production and detection are the same, the impact of source/detector NSI at DUNE may be relevant. We focus our attention on the propagation, based on the results from [66].

NC NSI can be understood as non-standard matter effects that are visible only in a FD at a sufficiently long baseline. They can be parameterized as new contributions to the matter potential in the Mikheyev-Smirnov-Wolfenstein effect (MSW) [68–73] matrix in the neutrino-propagation Hamiltonian:

$$H = U \begin{pmatrix} 0 \\ \Delta m_{21}^2 / 2E \\ \Delta m_{31}^2 / 2E \end{pmatrix} U^{\dagger} + \tilde{V}_{\text{MSW}}, \qquad (7)$$

with

$$\tilde{V}_{\text{MSW}} = \sqrt{2}G_F N_e \begin{pmatrix} 1 + \epsilon_{ee}^m & \epsilon_{e\mu}^m & \epsilon_{e\tau}^m \\ \epsilon_{e\mu}^{m*} & \epsilon_{\mu\mu}^m & \epsilon_{\mu\tau}^m \\ \epsilon_{e\tau}^{m*} & \epsilon_{\mu\tau}^{m*} & \epsilon_{\tau\tau}^m \end{pmatrix}$$
(8)

Here, U is the standard PMNS leptonic mixing matrix, for which we use the standard parameterization found, e.g., in [74], and the ϵ -parameters give the magnitude of the NSI relative to standard weak interactions. For new physics scales of a few hundred GeV, a value of $|\epsilon|$ of the order 0.01 or less is expected [75–77]. The DUNE baseline provides an advantage in the detection of NSI relative to existing beam-based experiments with shorter baselines. Only atmospheric-neutrino experiments have longer baselines, but the sensitivity of these experiments to NSI is limited by systematic effects [78].

In this analysis, we use GLoBES with the MonteCUBES C library, a plugin that replaces the deterministic GLoBES minimizer by a Markov Chain Monte Carlo (MCMC) method that is able to handle higher dimensional parameter spaces. In the simulations we use the configuration for the DUNE CDR [14]. Each point scanned by the MCMC is stored and a frequentist χ^2 analysis is performed with the results. The analysis assumes an exposure of 300 kt·MW·year.

In an analysis with all the NSI parameters free to vary, we obtain the sensitivity regions in Fig. 7. We omit the superscript m that appears in Eq. (8). The credible regions are shown for different confidence levels. We note, however, that constraints on $\epsilon_{\tau\tau} - \epsilon_{\mu\mu}$ coming from global fit analysis [56, 65, 79, 80] can remove the left and right solutions of $\epsilon_{\tau\tau} - \epsilon_{\mu\mu}$ in Fig. 7.

In order to constrain the standard oscillation parameters when NSI are present, we use the fit for three-neutrino mixing from [79] and implement prior constraints to restrict the region sampled by the MCMC. The sampling of the parameter space is explained in [63] and the priors that we use can be found in table 5.

The effects of NSI on the measurements of the standard oscillation parameters at DUNE are explicit in Fig. 8, where we superpose the allowed regions with

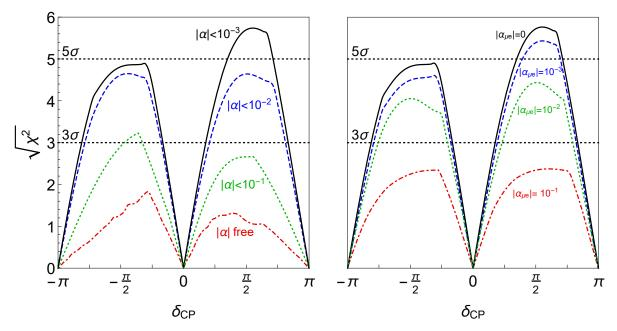


Fig. 5 The impact of non-unitarity on the DUNE CPV discovery potential. See the text for details.

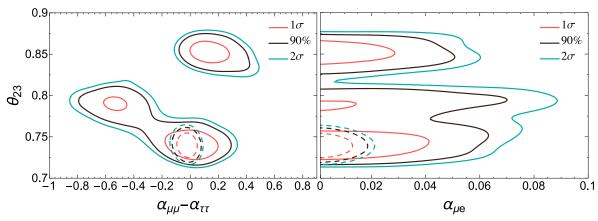


Fig. 6 Expected frequentist allowed regions at the 1σ , 90% and 2σ CL for DUNE. All new physics parameters are assumed to be zero so as to obtain the expected non-unitarity sensitivities. A value $\theta_{23}=0.235\pi\approx0.738$ rad is assumed. The solid lines correspond to the analysis of DUNE data alone, while the dashed lines include the present constraints on non-unitarity. The values of θ_{23} are shown in radians.

 $\begin{tabular}{ll} \textbf{Table 5} & Oscillation parameters and priors implemented in MCMC for calculation of Fig. 7. \end{tabular}$

Parameter	Nominal	1σ Range (±)
θ_{12}	0.19π	2.29%
$\sin^2(2\theta_{13})$	0.08470	0.00292
$\sin^2(2\theta_{23})$	0.9860	0.0123
Δm_{21}^2	$7.5 \times 10^{-5} \text{eV}^2$	2.53%
Δm^2_{31}	$2.524 \times 10^{-3} \text{eV}^2$	free
δ_{CP}	1.45π	free

non-negligible NSI and the standard-only credible regions at 90% CL. In the blue filled areas we assume only standard oscillation. In the regions delimited by

the red, black dashed, and green dotted lines we constrain standard oscillation parameters allowing NSI to vary freely.

An important degeneracy appears in the measurement of the mixing angle θ_{23} . Notice that this degeneracy appears because of the constraints obtained for $\epsilon_{\tau\tau} - \epsilon_{\mu\mu}$ shown in Fig. 7. We also see that the sensitivity of the CP phase is strongly affected.

The effects of matter density variation and its average along the beam path from Fermilab to SURF were studied considering the standard neutrino oscillation framework with three flavors [81, 82]. In order to obtain the results of Figs. 7 and 8, we use a high-precision

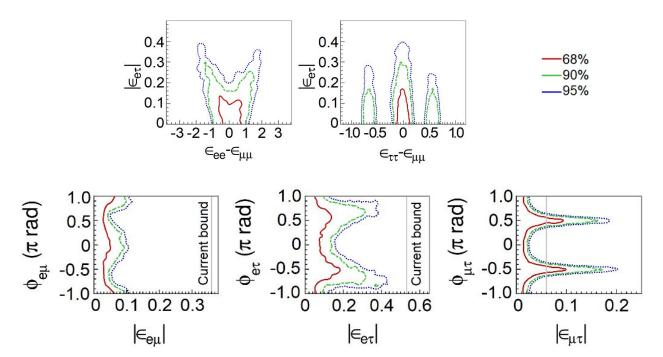


Fig. 7 Allowed regions of the non-standard oscillation parameters in which we see important degeneracies (top) and the complex non-diagonal ones (bottom). We conduct the analysis considering all the NSI parameters as non-negligible. The sensitivity regions are for 68% CL [red line (left)], 90% CL [green dashed line (middle)], and 95% CL [blue dotted line (right)]. Current bounds are taken from [79].

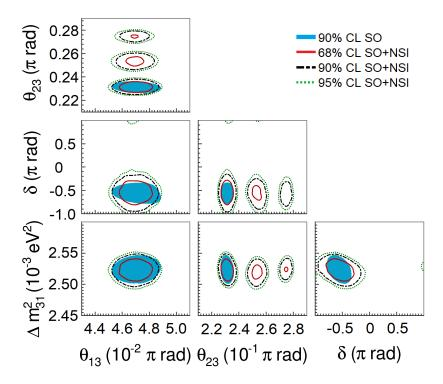


Fig. 8 Projections of the standard oscillation parameters with nonzero NSI. The sensitivity regions are for 68%, 90%, and 95% CL. The allowed regions considering negligible NSI (standard oscillation (SO) at 90% CL) are superposed to the SO+NSI.

calculation for the baseline of $1285 \,\mathrm{km}$ and the average density of $2.848 \,\mathrm{g/cm^3}$ [81].

The DUNE collaboration has been using the socalled PREM [83,84] density profile to consider matter density variation. With this assumption, the neutrino beam crosses a few constant density layers. However, a more detailed density map is available for the USA with more than 50 layers and 0.25×0.25 degree cells of latitude and longitude: The Shen-Ritzwoller or S.R. profile [81, 85]. Comparing the S.R. with the PREM profiles, Ref. [82] shows that in the standard oscillation paradigm, DUNE is not highly sensitive to the density profile and that the only oscillation parameter with its measurement slightly impacted by the average density true value is $\delta_{\rm CP}$. NSI, however, may be sensitive to the profile, particularly considering the phase $\phi_{e\tau}$ [86], where $\epsilon_{e\tau} = |\epsilon_{e\tau}| e^{i\phi_{e\tau}}$, to which DUNE will have a high sensitivity [56,62–65], as we also see in Fig. 7.

In order to compare the results of our analysis predictions for DUNE with the constraints from other experiments, we use the results from [56]. There are differences in the nominal parameter values used for calculating the χ^2 function and other assumptions. This is the reason why the regions in Fig. 9 do not have the same central values, but this comparison gives a good view of how DUNE can substantially improve the bounds on, for example, $\varepsilon_{\tau\tau} - \varepsilon_{\mu\mu}$, Δm_{31}^2 , and the non-diagonal NSI parameters.

NSI can significantly impact the determination of current unknowns such as CPV and the octant of θ_{23} . Clean determination of the intrinsic CP phase at LBL experiments, such as DUNE, in the presence of NSI, is a formidable task [87]. A feasible strategy to disambiguate physics scenarios at DUNE using high-energy beams was suggested in [88]. The conclusion here is that, using a tunable beam, it is possible to disentangle scenarios with NSI. Constraints from other experiments can also solve the NSI induced degeneracy on θ_{23} .

6 CPT and Lorentz Violation

Charge conjugation, parity, and time reversal symmetry (CPT) is a cornerstone of our model-building strategy. DUNE can improve the present limits on Lorentz and charge, parity, and time reversal symmetry (CPT) violation by several orders of magnitude [89–96], contributing as a very important experiment to test these fundamental assumptions underlying quantum field theory.

CPT invariance is one of the predictions of major importance of local, relativistic quantum field theory. One of the predictions of CPT invariance is that particles and antiparticles have the same masses and, if unstable, the same lifetimes. To prove the CPT theorem

one needs only three ingredients [89]: Lorentz invariance, hermiticity of the Hamiltonian, and locality.

Experimental bounds on CPT invariance can be derived using the neutral kaon system [97]:

$$\frac{|m(K^0) - m(\overline{K}^0)|}{m_K} < 0.6 \times 10^{-18} \,. \tag{9}$$

This result, however, should be interpreted very carefully for two reasons. First, we do not have a complete theory of CPT violation, and it is therefore arbitrary to take the kaon mass as a scale. Second, since kaons are bosons, the term entering the Lagrangian is the mass squared and not the mass itself. With this in mind, we can rewrite the previous bound as: $|m^2(K^0) - m^2(\overline{K}^0)| < 0.3 \text{ eV}^2 \text{. Modeling CPT violation as differences in the usual oscillation parameters between neutrinos and antineutrinos, we see here that neutrinos can test the predictions of the CPT theorem to an unprecedented extent and could, therefore, provide stronger limits than the ones regarded as the most stringent ones to date.³$

In the absence of a solid model of flavor, not to mention one of CPT violation, the spectrum of neutrinos and antineutrinos can differ both in the mass eigenstates themselves as well as in the flavor composition of each of these states. It is important to notice then that neutrino oscillation experiments can only test CPT in the mass differences and mixing angles. An overall shift between the neutrino and antineutrino spectra will be missed by oscillation experiments. Nevertheless, such a pattern can be bounded by cosmological data [98]. Unfortunately direct searches for neutrino mass (past, present, and future) involve only antineutrinos and hence cannot be used to draw any conclusion on CPT invariance on the absolute mass scale, either. Therefore, using neutrino oscillation data, we will compare the mass splittings and mixing angles of neutrinos with those of antineutrinos. Differences in the neutrino and antineutrino spectrum would imply the violation of the CPT theorem.

In Ref. [94] the authors derived the most up-to-date bounds on CPT invariance from the neutrino sector using the same data that was used in the global fit to neutrino oscillations in Ref. [99]. Of course, experiments that cannot distinguish between neutrinos and antineutrinos, such as atmospheric data from Super–Kamiokande [100], IceCube-DeepCore [101, 102] and ANTARES [103] were not included. The complete data

 $^{^3}$ CPT was tested also using charged leptons. However, these measurements involve a combination of mass and charge and are not a direct CPT test. Only neutrinos can provide CPT tests on an elementary mass not contaminated by charge.

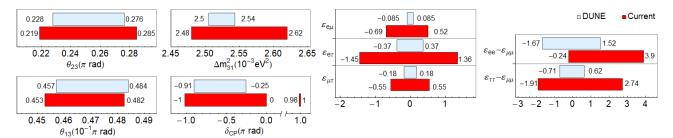


Fig. 9 One-dimensional DUNE constraints compared with current constraints calculated in Ref. [56]. The left half of the figure shows constraints on the standard oscillation parameters, written in the bottom of each comparison. The five comparisons in the right half show constraints on non-standard interaction parameters.

set used, as well as the parameters to which they are sensitive, are (1) from solar neutrino data [104–113]: θ_{12} , Δm_{21}^2 , and θ_{13} ; (2) from neutrino mode in LBL experiments K2K [114], MINOS [115,116], T2K [117,118], and NO ν A [119, 120]: θ_{23} , Δm_{31}^2 , and θ_{13} ; (3) from KamLAND reactor antineutrino data [121]: $\bar{\theta}_{12}$, $\Delta \bar{m}_{21}^2$, and $\bar{\theta}_{13}$; (4) from short-baseline reactor antineutrino experiments Daya Bay [122], RENO [123], and Double Chooz [124]: $\bar{\theta}_{13}$ and $\Delta \bar{m}_{31}^2$; and (5) from antineutrino mode in LBL experiments MINOS [115,116] and T2K [117,118]: $\bar{\theta}_{23}$, $\Delta \bar{m}_{31}^2$, and $\bar{\theta}_{13}$.

From the analysis of all previous data samples, one can derive the most up-to-date (3σ) bounds on CPT violation:

$$|\Delta m_{21}^{2} - \Delta \overline{m}_{21}^{2}| < 4.7 \times 10^{-5} \,\mathrm{eV}^{2},$$

$$|\Delta m_{31}^{2} - \Delta \overline{m}_{31}^{2}| < 3.7 \times 10^{-4} \,\mathrm{eV}^{2},$$

$$|\sin^{2} \theta_{12} - \sin^{2} \overline{\theta}_{12}| < 0.14,$$

$$|\sin^{2} \theta_{13} - \sin^{2} \overline{\theta}_{13}| < 0.03,$$

$$|\sin^{2} \theta_{23} - \sin^{2} \overline{\theta}_{23}| < 0.32.$$
(10)

At the moment it is not possible to set any bound on $|\delta - \bar{\delta}|$, since all possible values of δ or $\bar{\delta}$ are allowed by data. The preferred intervals of δ obtained in Ref. [99] can only be obtained after combining the neutrino and antineutrino data samples. The limits on $\Delta(\Delta m_{31}^2)$ and $\Delta(\Delta m_{21}^2)$ are already better than the one derived from the neutral kaon system and should be regarded as the best current bounds on CPT violation on the mass squared. Note that these results were derived assuming the same mass ordering for neutrinos and antineutrinos. If the ordering was different for neutrinos and antineutrinos, this would be an indication for CPT violation on its own. In the following we show DUNE could improve this bound.

Table 6 Oscillation parameters used to simulate neutrino and antineutrino data for the DUNE CPT sensitivity analysis

Parameter	Value	
$\frac{\Delta m_{21}^2}{\Delta m_{31}^2}$ $\sin^2 \theta_{12}$ $\sin^2 \theta_{23}$ $\sin^2 \theta_{13}$ δ	$ \begin{array}{c c} 7.56 \times 10^{-5} \mathrm{eV}^2 \\ 2.55 \times 10^{-3} \mathrm{eV}^2 \\ 0.321 \\ 0.43, 0.50, 0.60 \\ 0.02155 \\ 1.50\pi \end{array} $	

Sensitivity of the DUNE experiment to measure CPT violation in the neutrino sector is studied by analyzing neutrino and antineutrino oscillation parameters separately. We assume the neutrino oscillations being parameterized by the usual PMNS matrix U_{PMNS} , with parameters $\theta_{12}, \theta_{13}, \theta_{23}, \Delta m_{21}^2, \Delta m_{31}^2$, and δ , while the antineutrino oscillations are parameterized by a matrix \overline{U}_{PMNS} with parameters $\overline{\theta}_{12}, \overline{\theta}_{13}, \overline{\theta}_{23}, \Delta \overline{m}_{21}^2, \Delta \overline{m}_{31}^2, \text{ and } \overline{\delta}.$ Hence, antineutrino oscillation is described by the same probability functions as neutrinos with the neutrino parameters replaced by their antineutrino counterparts.⁵ To simulate the expected neutrino data signal in DUNE, we assume the true values for neutrinos and antineutrinos to be as listed in Table 6. Then, in the statistical analysis, we vary freely all the oscillation parameters, except the solar ones, which are fixed to their best fit values throughout the simulations. Given the great precision in the determination of the reactor mixing angle by the short-baseline reactor experiments [122–124], in our analysis we use a prior on $\overline{\theta}_{13}$, but not on θ_{13} . We also consider three different values for the atmospheric angles, as indicated in Table 6. The exposure considered in the analysis corresponds to 300 kt · MW · year.

Therefore, to test the sensitivity at DUNE we perform the simulations assuming $\Delta x = |x - \overline{x}| = 0$, where x is any of the oscillation parameters. Then we estimate

 $^{^4}$ The K2K experiment took data only in neutrino mode, while the NOvA experiment had not published data in the antineutrino mode when these bounds were calculated.

 $^{^5{\}rm Note}$ that the antineutrino oscillation probabilities also include the standard change of sign in the CP phase.

the sensitivity to $\Delta x \neq 0$. To do so, we calculate two χ^2 -grids, one for neutrinos and one for antineutrinos, varying the four parameters of interest, in this case the atmospheric oscillation parameters. After minimizing over all parameters except x and \overline{x} , we calculate

$$\chi^2(\Delta x) = \chi^2(|x - \overline{x}|) = \chi^2(x) + \chi^2(\overline{x}),\tag{11}$$

where we have considered all the possible combinations of $|x-\overline{x}|$. The results are presented in Fig. 10, where we plot three different lines, labelled as "high", "max" and "low." These refer to the assumed value for the atmospheric angle: in the lower octant (low), maximal mixing (max) or in the upper octant (high). Here we can see that there is sensitivity neither to $\Delta(\sin^2\theta_{13})$, where the 3σ bound would be of the same order as the current measured value for $\sin^2\overline{\theta}_{13}$, nor to $\Delta\delta$, where no single value of the parameter would be excluded at more than 2σ .

On the contrary, interesting results for $\Delta(\Delta m_{31}^2)$ and $\Delta(\sin^2\theta_{23})$ are obtained. First, we see that DUNE can put stronger bounds on the difference of the atmospheric mass splittings, namely $\Delta(\Delta m_{31}^2) < 8.1 \times 10^{-5}$, improving the current neutrino bound by one order of magnitude. For the atmospheric angle, we obtain different results depending on the true value assumed in the simulation of DUNE data. In the lower right panel of Fig. 10 we see the different behavior obtained for θ_{23} with the values of $\sin^2\theta_{23}$ from table 6, i.e., lying in the lower octant, being maximal, and lying in the upper octant. As one might expect, the sensitivity increases with $\Delta\sin^2\theta_{23}$ in the case of maximal mixing. However, if the true value lies in the lower or upper octant, a degenerate solution appears in the complementary octant.

In some types of neutrino oscillation experiments, e.g., accelerator experiments, neutrino and antineutrino data are obtained in separate experimental runs. The usual procedure followed by the experimental collaborations, as well as the global oscillation fits as for example Ref. [99], assumes CPT invariance and analyzes the full data sample in a joint way. However, if CPT is violated in nature, the outcome of the joint data analysis might give rise to what we call an "imposter" solution, i.e., one that does not correspond to the true solution of any channel.

Under the assumption of CPT conservation, the χ^2 functions are computed according to

$$\chi_{\text{total}}^2 = \chi^2(\nu) + \chi^2(\overline{\nu}), \qquad (12)$$

and assuming that the same parameters describe neutrino and antineutrino flavor oscillations. In contrast, in Eq. (11) we first profiled over the parameters in

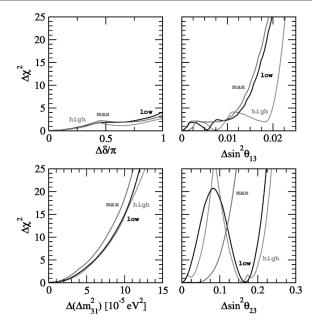


Fig. 10 The sensitivities of DUNE to the difference of neutrino and antineutrino parameters: $\Delta \delta$, $\Delta (\Delta m_{31}^2)$, $\Delta (\sin^2 \theta_{13})$ and $\Delta (\sin^2 \theta_{23})$ for the atmospheric angle in the lower octant (black line), in the upper octant (light gray line) and for maximal mixing (dark gray line).

neutrino and antineutrino mode separately and then added the profiles. Here, we shall assume CPT to be violated in nature, but perform our analysis as if it were conserved. As an example, we assume that the true value for the atmospheric neutrino mixing is $\sin^2 \theta_{23} =$ 0.5, while the antineutrino mixing angle is given by $\sin^2 \overline{\theta}_{23} = 0.43$. The rest of the oscillation parameters are set to the values in Table 6. Performing the statistical analysis in the CPT-conserving way, as indicated in Eq. (12), we obtain the profile of the atmospheric mixing angle presented in Fig. 11. The profiles for the individual reconstructed results (neutrino and antineutrino) are also shown in the figure for comparison. The result is a new best fit value at $\sin^2 \theta_{23}^{\text{comb}} = 0.467$, disfavoring the true values for neutrino and antineutrino parameters at approximately 3σ and more than 5σ , respectively.

Atmospheric neutrinos are a unique tool for studying neutrino oscillations: the oscillated flux contains all flavors of neutrinos and antineutrinos, is very sensitive to matter effects and to both Δm^2 parameters, and covers a wide range of L/E. In principle, all oscillation parameters could be measured, with high complementarity to measurements performed with a neutrino beam. Studying DUNE atmospheric neutrinos is also a promising approach to search for BSM effects such as Lorentz and CPT violation. The DUNE FD, with its large mass and the overburden to protect it from at-

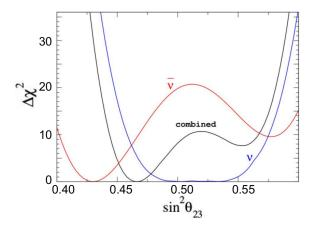


Fig. 11 DUNE sensitivity to the atmospheric angle for neutrinos (blue), antineutrinos (red), and to the combination of both under the assumption of CPT conservation (black).

mospheric muon background, is an ideal tool for these studies.

The effective field theory describing CPT violation is the Standard-Model Extension (SME) [125], where CPT violation is accompanied by Lorentz violation. This approach introduces a large set of neutrino coefficients governing corrections to standard neutrinoneutrino and antineutrino-antineutrino mixing probabilities, oscillations between neutrinos and antineutrinos, and modifications of oscillation-free propagation, all of which incorporate unconventional dependencies on the magnitudes and directions of momenta and spin. For DUNE atmospheric neutrinos, the long available baselines, the comparatively high energies accessible, and the broad range of momentum directions offer advantages that can make possible great improvements in sensitivities to certain types of Lorentz and CPT violation [91–93, 126–129]. To date, experimental searches for Lorentz and CPT violation with atmospheric neutrinos have been published by the IceCube and Super-Kamiokande collaborations [130–132]. Similar studies are possible with DUNE, and many SME coefficients can be measured that remain unconstrained to date.

An example of the potential reach of studies with DUNE is shown in Fig. 12, which displays estimated sensitivities from atmospheric neutrinos in DUNE to a subset of coefficients controlling isotropic (rotation-invariant) violations in the Sun-centered frame [133]. The sensitivities are estimated by requiring that the Lorentz/CPT-violating effects are comparable in size to those from conventional neutrino oscillations. The eventual DUNE constraints will be determined by the ultimate precision of the experiment (which is set in part by the exposure). The gray bars in Fig. 12 show existing limits. These conservative sensitivity estimates show that DUNE can achieve first measurements (red)

on some coefficients that have never previously been measured and improved measurements (green) on others, that have already been constrained in previous experiments but that can be measured with greater sensitivity with DUNE.

To illustrate an SME modification of oscillation probabilities, consider a measurement of the atmospheric neutrino and antineutrino flux as a function of energy. For definiteness, we adopt atmospheric neutrino fluxes [134], evaluated using the NRLMSISE-00 global atmospheric model [135], that result from a production event at an altitude of 20 km. Assuming conventional oscillations with standard three-flavor oscillation parameter values from the PDG [136], the fluxes at the FD are shown in Fig. 13. The sum of the ν_e and $\bar{\nu}_e$ fluxes is shown as a function of energy as a red dashed line, while the sum of the ν_{μ} and $\bar{\nu}_{\mu}$ fluxes is shown as a blue dashed line. Adding an isotropic non-minimal coefficient for Lorentz violation of magnitude $\mathring{c}_{e\mu}^{(6)} =$ $1 \times 10^{-28} \,\mathrm{GeV^{-1}}$ changes the fluxes from the dashed lines to the solid ones. This coefficient is many times smaller than the current experimental limit. Nonetheless, the flux spectrum is predicted to change significantly at energies over approximately 100 GeV, changing the expected number of events.

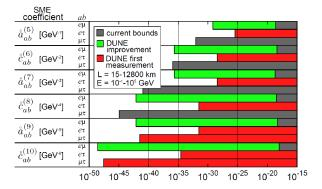


Fig. 12 Estimated sensitivity to Lorentz and CPT violation with atmospheric neutrinos in the non-minimal isotropic Standard Model Extension. The sensitivities are estimated by requiring that the Lorentz/CPT-violating effects are comparable in size to those from conventional neutrino oscillations.

7 Neutrino Tridents at the Near Detector

Neutrino trident production is a weak process in which a neutrino, scattering off the Coulomb field of a heavy nucleus, generates a pair of charged leptons [137–145], as shown in Fig. 14.

Measurements of muonic neutrino tridents ($\nu_{\mu} \rightarrow \nu_{\mu} \mu^{+} \mu^{-}$) were carried out at the CHARM-II [146],

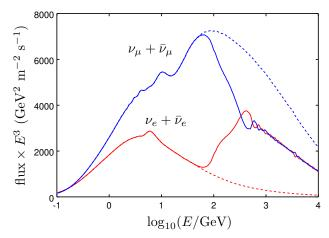


Fig. 13 Atmospheric fluxes of neutrinos and antineutrinos as a function of energy for conventional oscillations (dashed line) and in the non-minimal isotropic Standard Model Extension (solid line).

CCFR [147] and NuTeV [148] experiments:

$$\frac{\sigma(\nu_{\mu} \to \nu_{\mu} \mu^{+} \mu^{-})_{\rm exp}}{\sigma(\nu_{\mu} \to \nu_{\mu} \mu^{+} \mu^{-})_{\rm SM}} = \begin{cases} 1.58 \pm 0.64 & ({\rm CHARM\text{-}II}) \\ 0.82 \pm 0.28 & ({\rm CCFR}) \\ 0.72^{+1.73}_{-0.72} & ({\rm NuTeV}) \end{cases}$$

The high-intensity muon-neutrino flux at the DUNE ND will lead to a sizable production rate of trident events (see Table 7), offering excellent prospects to improve the above measurements [149–151]. A deviation from the event rate predicted by the SM could be an

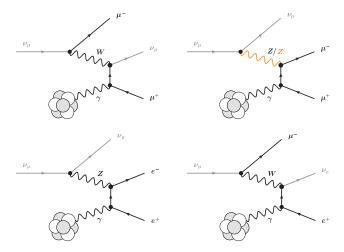


Fig. 14 Example diagrams for muon-neutrino-induced trident processes in the Standard Model. A second set of diagrams where the photon couples to the negatively charged leptons is not shown. Analogous diagrams exist for processes induced by different neutrino flavors and by antineutrinos. A diagram illustrating trident interactions mediated by a new Z' gauge boson, discussed in the text, is shown on the top right.

Table 7 Expected number of SM ν_{μ} and $\bar{\nu}_{\mu}$ -induced trident events at the LArTPC of the DUNE ND per metric ton of argon and year of operation.

Process	Coherent	Incoherent
	Concrene	medicient
$ u_{\mu} ightarrow u_{\mu} \mu^{+} \mu^{-}$	1.17 ± 0.07	0.49 ± 0.15
$\nu_{\mu} ightarrow \nu_{\mu} e^{+}e^{-}$	2.84 ± 0.17	0.18 ± 0.06
$\nu_{\mu} \rightarrow \nu_{e} e^{+} \mu^{-}$	9.8 ± 0.6	1.2 ± 0.4
$\nu_{\mu} \rightarrow \nu_{e} \mu^{+} e^{-}$	0	0
$\bar{\nu}_{\mu} \rightarrow \bar{\nu}_{\mu} \mu^{+} \mu^{-}$	0.72 ± 0.04	0.32 ± 0.10
$\bar{ u}_{\mu} ightarrow \bar{ u}_{\mu} e^{+} e^{-}$	2.21 ± 0.13	0.13 ± 0.04
$\bar{\nu}_{\mu} \rightarrow \bar{\nu}_{e} e^{+} \mu^{-}$	0	0
$\bar{\nu}_{\mu} \rightarrow \bar{\nu}_{e} \mu^{+} e^{-}$	7.0 ± 0.4	0.9 ± 0.3

indication of new interactions mediated by the corresponding new gauge bosons [152].

The main challenge in obtaining a precise measurement of the muonic trident cross section will be the copious backgrounds, mainly consisting of CC single-pion production events, $\nu_{\mu}N \rightarrow \mu\pi N'$, as muon and pion tracks can be easily confused in LArTPC detectors. The discrimination power of the DUNE ND LArTPC was evaluated using large simulation datasets of signal and background. Each simulated event represents a different neutrino-argon interaction in the active volume of the detector. Signal events were generated using a standalone code [149] that simulates trident production of muons and electrons through the scattering of ν_{μ} and ν_e on argon nuclei. The generator considers both the coherent scattering on the full nucleus (the dominant contribution) and the incoherent scattering on individual nucleons. Background events, consisting of several SM neutrino interactions, were generated using GENIE. Roughly 38% of the generated events have a charged pion in the final state, leading to two charged tracks with muon-like energy deposition pattern (dE/dx), as in the trident signal. All final-state particles produced in the interactions were propagated through the detector geometry using the Geant4-based simulation of the DUNE ND. Charge collection and readout were not simulated, and possible inefficiencies due to misreconstruction effects or event pile-up were disregarded for simplicity.

Figure 15 shows the distribution (area normalized) for signal and background of the different kinematic variables used in our analysis for the discrimination between signal and background. As expected, background events tend to contain a higher number of tracks than the signal. The other distributions also show a clear discriminating power: the angle between the two tracks is typically much smaller in the signal than in the background. Moreover, the signal tracks (two muons) tend to be longer than tracks in the background (mainly one muon plus one pion).

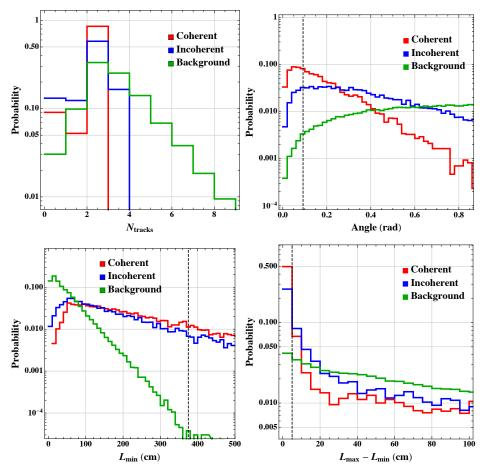


Fig. 15 Event kinematic distributions of signal and background considered for the selection of muonic trident interactions in the ND LArTPC: number of tracks (top left), angle between the two main tracks (top right), length of the shortest track (bottom left), and the difference in length between the two main tracks (bottom right). The dashed, black vertical lines indicate the optimal cut values used in the analysis.

The sensitivity of neutrino tridents to heavy new physics (i.e., heavy compared to the momentum transfer in the process) can be parameterized in a modelindependent way using a modification of the effective four-fermion interaction Hamiltonian. Focusing on the case of muon-neutrinos interacting with muons, the vector and axial-vector couplings can be written as

$$g_{\mu\mu\mu}^{V} = 1 + 4\sin^{2}\theta_{W} + \Delta g_{\mu\mu\mu}^{V}$$
 and $g_{\mu\mu\mu\mu}^{A} = -1 + \Delta g_{\mu\mu\mu\mu}^{A}$, (13)

where $\Delta g^V_{\mu\mu\mu\mu}$ and $\Delta g^A_{\mu\mu\mu\mu}$ represent possible new physics contributions. Couplings involving other combinations of lepton flavors can be modified analogously. Note, however, that for interactions that involve electrons, very strong constraints can be derived from LEP bounds on electron contact interactions [153]. The modified interactions of the muon-neutrinos with muons alter the cross section of the $\nu_\mu N \to \nu_\mu \mu^+ \mu^- N$ trident process. In Fig. 16 we show the regions in the $\Delta g^V_{\mu\mu\mu\mu}$ vs. $\Delta g^A_{\mu\mu\mu\mu}$ plane that are excluded by the existing CCFR measurement $\sigma_{\rm CCFR}/\sigma^{\rm SM}_{\rm CCFR}=0.82\pm0.28$ [147]

at the 95% CL in gray. A measurement of the $\nu_{\mu}N$ $\nu_{\mu}\mu^{+}\mu^{-}N$ cross section with 40% uncertainty (obtained after running for ~ 6 years in neutrino mode or, equivalently, 3 years in neutrino mode and 3 years in antineutrino mode) at the DUNE ND could cover the blue hashed regions (95% CL). These numbers show that a measurement of the SM di-muon trident production at the 40% level could be possible. Our baseline analysis does not extend the sensitivity into parameter space that is unconstrained by the CCFR measurement. However, it is likely that the use of a magnetized spectrometer, as it is being considered for the DUNE ND, able to identify the charge signal of the trident final state, along with a more sophisticated event selection (e.g., deep-learning-based), will significantly improve separation between neutrino trident interactions and backgrounds. Therefore, we also present the region (blue dashed line) that could be probed by a 25% measurement of the neutrino trident cross section at DUNE, which would extend the coverage of new physics parameter space substantially.

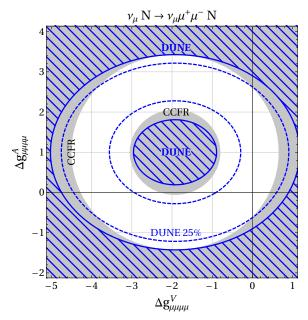


Fig. 16 95% CL. sensitivity of a 40% (blue hashed regions) and a 25% (dashed contours) uncertainty measurement of the $\nu_{\mu}N \rightarrow \nu_{\mu}\mu^{+}\mu^{-}N$ cross section at the DUNE near detector to modifications of the vector and axial-vector couplings of muon-neutrinos to muons. The gray regions are excluded at 95% CL by existing measurements of the cross section by the CCFR Collaboration. The intersection of the thin black lines indicates the SM point. A 40% precision measurement could be possible with 6 years of data taking in neutrino mode.

We consider a class of models that modify the trident cross section through the presence of an additional neutral gauge boson, Z', that couples to neutrinos and charged leptons. A consistent way of introducing such a Z' is to gauge an anomaly-free global symmetry of the SM. Of particular interest is the Z' that is based on gauging the difference of muon-number and taunumber, $L_{\mu} - L_{\tau}$ [154, 155]. Such a Z' is relatively weakly constrained and can for example address the longstanding discrepancy between SM prediction and measurement of the anomalous magnetic moment of the muon, $(g-2)_{\mu}$ [156,157]. The $L_{\mu}-L_{\tau}$ Z' has also been used in models to explain B physics anomalies [158] and as a portal to dark matter (DM) [159, 160]. The $\nu_{\mu}N \rightarrow \nu_{\mu}\mu^{+}\mu^{-}N$ trident process has been identified as important probe of gauged $L_{\mu}-L_{\tau}$ models over a broad range of Z' masses [152, 158].

In Fig. 17 we show the existing CCFR constraint on the model parameter space in the $m_{Z'}$ vs. g' plane and compare it to the region of parameter space where the anomaly in $(g-2)_{\mu}=2a_{\mu}$ can be explained. The green region shows the 1σ and 2σ preferred parameter space corresponding to a shift $\Delta a_{\mu}=a_{\mu}^{\rm exp}-a_{\mu}^{\rm SM}=(2.71\pm0.73)\times10^{-9}$ [169]. In addition, constraints from LHC searches for the Z' in the $pp\to\mu^+\mu^-Z'\to\mu^+\mu^-\mu^+\mu^-$ process [161] (see also [152]),

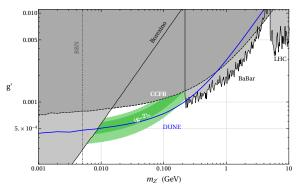


Fig. 17 Existing constraints and projected DUNE sensitivity in the $L_\mu-L_\tau$ parameter space. Shown in green is the region where the $(g-2)_\mu$ anomaly can be explained at the 2σ level. The parameter regions already excluded by existing constraints are shaded in gray and correspond to a CMS search for $pp \to \mu^+\mu^-Z' \to \mu^+\mu^-\mu^+\mu^-$ [161] ("LHC"), a BaBar search for $e^+e^- \to \mu^+\mu^-Z' \to \mu^+\mu^-\mu^+\mu^-$ [162] ("BaBar"), precision measurements of $Z \to \ell^+\ell^-$ and $Z \to \nu\bar{\nu}$ couplings [158,163] ("LEP"), a previous measurement of the trident cross section [147,152] ("CCFR"), a measurement of the scattering rate of solar neutrinos on electrons [164–166] ("Borexino"), and bounds from Big Bang Nucleosynthesis [167,168] ("BBN"). The DUNE sensitivity shown by the solid blue line assumes 6 years of data running in neutrino mode, leading to a measurement of the trident cross section with 40% precision.

direct searches for the Z' at BaBar using the $e^+e^- \rightarrow$ $\mu^+\mu^-Z' \rightarrow \mu^+\mu^-\mu^+\mu^-$ process [162], and constraints from LEP precision measurements of leptonic Z couplings [158, 163] are shown. A Borexino bound on non-standard contributions to neutrino-electron scattering [164–166] has also been used to constrain the $L_{\mu} - L_{\tau}$ gauge boson [168, 170, 171]. Our reproduction of the Borexino constraint is shown in Fig. 17. For very light Z' masses of O(few MeV) and below, strong constraints from measurements of the effective number of relativistic degrees of freedom during Big Bang Nucleosynthesis (BBN) apply [167, 168]. Taking into account all relevant constraints, parameter space to explain $(g-2)_{\mu}$ is left below the di-muon threshold $m_{Z'} \lesssim 210$ MeV. The DUNE sensitivity shown by the solid blue line assumes a measurement of the trident cross section with 40% precision.

8 Dark Matter Probes

Dark matter is a crucial ingredient to understand the cosmological history of the universe, and the most upto-date measurements suggests the existence of DM with a density parameter (Ω_c) of 0.264 [172]. In light of this situation, a tremendous amount of experimental effort has gone into the search for DM-induced signatures, for example, DM direct and indirect detections

and collider searches. However, no "smoking-gun" signals have been discovered thus far while more parameter space in relevant DM models is simply ruled out. It is noteworthy that most conventional DM search strategies are designed to be sensitive to signals from the weakly-interacting massive particle (WIMP), one of the well-motivated DM candidates, whose mass range is from a few GeV to tens of TeV. The non-observation of DM via non-gravitational interactions actually motivates unconventional or alternative DM search schemes. One such possibility is a search for experimental signatures induced by boosted, hence relativistic, DM for which a mass range smaller than that of the weak scale is often motivated.

One of the possible ways to produce and then detect relativistic DM particles can be through accelerator experiments, for example, neutrino beam experiments [3, 173–176]. Due to highly intensified beam sources, large signal statistics is usually expected so that this sort of search strategy can allow for significant sensitivity to DM-induced signals despite the feeble interaction of DM with SM particles. DUNE will perform a search for the relativistic scattering of light-mass dark matter (LDM) at the ND, as it is close enough to the beam source to sample a substantial level of DM flux, assuming that DM is produced.

Alternatively, it is possible that boosted dark matter (BDM) particles are created in the universe under non-minimal dark-sector scenarios [177,178], and can reach terrestrial detectors. For example, one can imagine a two-component DM scenario in which a lighter component is usually a subdominant relic with direct coupling to SM particles, while the heavier is the cosmological DM that pair-annihilates directly to a lighter DM pair, not to SM particles. Other mechanisms such as semi-annihilation in which a DM particle pair-annihilates to a (lighter) DM particle and a dark sector particle that may decay away are also possible [179–181]. In typical cases, the BDM flux is not large and thus large-volume neutrino detectors are desirable to overcome the challenge in statistics (for an exception, see [182–185]).

Indeed, a (full-fledged) DUNE FD with a fiducial mass of 40 kt and quality detector performance is expected to possess competitive sensitivity to BDM signals from various sources in the current universe such as the galactic halo [177, 183, 186–190], the sun [180, 181, 186, 189, 191], and dwarf spheroidal galaxies [190]. Furthermore, the ProtoDUNE detectors are operational, and we anticipate preliminary studies with their cosmic data. Interactions of BDM with electrons [177] and with hadrons (protons) [181], were investigated for Cherenkov detectors, such as Super–Kamiokande, which recently published a dedicated search for BDM

in the electron channel [192]. However, in such detectors the BDM signal rate is shown to often be significantly attenuated due to Cherenkov threshold, in particular for hadronic channels. LAr detectors, such as DUNE's, have the potential to greatly improve the sensitivity for BDM compared to Cherenkov detectors. This is due to improved particle identification techniques, as well as a significantly lower energy threshold for proton detection. Earlier studies have shown an improvement with DUNE for BDM-electron interaction [190].

We consider several benchmark "DM models". These describe only couplings of dark-sector states including LDM particles. We consider two example models: i) a vector portal-type scenario where a (massive) dark-sector photon V mixes with the SM photon and ii) a leptophobic Z' scenario. DM and other dark-sector particles are assumed to be fermionic for convenience.

Benchmark Model i) The relevant interaction Lagrangian is given by [187]

$$\mathcal{L}_{\text{int}} \supset -\frac{\epsilon}{2} V_{\mu\nu} F^{\mu\nu} + g_D \bar{\chi} \gamma^{\mu} \chi V_{\mu}$$

$$+ g'_D \bar{\chi}' \gamma^{\mu} \chi V_{\mu} + h.c.,$$
(14)

where $V^{\mu\nu}$ and $F^{\mu\nu}$ are the field strength tensors for the dark-sector photon and the SM photon, respectively. Here we have introduced the kinetic mixing parameter ϵ , while g_D and g_D' parameterize the interaction strengths for flavor-conserving (second operator) and flavor-changing (third operator) couplings, respectively. Here χ and χ' denote a dark matter particle and a heavier, unstable dark-sector state, respectively (i.e., $M_{\chi'} > M_{\chi}$), and the third term allows (boosted) χ transition to χ' after a scattering (i.e., an "inelastic" scattering process).

This model introduces six new free parameters that may be varied for our sensitivity analysis: dark photon mass M_V , DM mass M_χ , heavier dark-sector state mass $M_{\chi'}$, kinetic mixing parameter ϵ , dark-sector couplings g_D and g_D' . We shall perform our analyses with some of the parameters fixed to certain values for illustration.

Benchmark Model ii) This model employs a leptophobic Z' mediator for interactions with the nucleons. The interaction Lagrangian for this model is [181]

$$\mathcal{L}_{\text{int}} \supset -g_{Z'} \sum_{f} Z'_{\mu} \bar{q}_{f} \gamma^{\mu} \gamma^{5} q_{f} - g_{Z'} Z'_{\mu} \bar{\chi} \gamma^{\mu} \gamma^{5} \chi \qquad (15)$$
$$-Q_{\psi} g_{Z'} Z'_{\mu} \bar{\psi} \gamma^{\mu} \gamma^{5} \psi.$$

Here, all couplings are taken to be axial. f denotes the quark flavors in the SM sector. The dark matter states

are denoted by χ and ψ with $M_{\chi} < M_{\psi}$. The coupling $g_{\mathrm{Z'}}$ and the masses of the dark matter states are free parameters. The DM flux abundance parameter, Q_{ψ} is taken to be less than 1 and determines the abundance of dark matter in the universe. The hadronic interaction model study presented here is complementary to and has different phenomenology compared to others such as Benchmark Model i).

Table 8 A summary of the three different studies in this section.

	8.1	8.2	8.3
Model	i)	i)	ii)
χ source	Beam	Galaxy	Sun
Detector	ND	$_{ m FD}$	FD
Detection	,	$\chi e^-(p) \to \chi' e^-(p),$	a.M. va.V
$_{\rm channel}$	$\chi e^- \rightarrow \chi e^-$	$ \begin{vmatrix} \chi e^{-}(p) \to \chi' e^{-}(p), \\ \chi' \to \chi e^{+} e^{-} \end{vmatrix} $	$\chi N \to \chi X$

We summarize key information for the three different studies in this section in Table 8. The e^- (p) outside (inside) the parentheses in the third column imply the electron (proton) scattering channel. N in the last column denotes a nucleon, while X stands for particle(s) created via the $\chi-N$ scattering process.

8.1 Search for Low-Mass Dark Matter at the Near Detector

Here, we focus on Benchmark Model i) from Eq. (14), specifically where only one DM particle χ is relevant. We also define the dark fine structure constant $\alpha_D \equiv$ $g_D^2/(4\pi)$. We assume that χ is a fermionic thermal relic - in this case, the DM/dark photon masses and couplings will provide a target for which the relic abundance matches the observed abundance in the universe. Here, the largest flux of dark photons V and DM to reach the DUNE ND will come from the decays of light pseudoscalar mesons (specifically π^0 and η mesons) that are produced in the DUNE target, as well as proton bremsstrahlung processes $p + p \rightarrow p + p + V$. For the entirety of this analysis, we will fix $\alpha_D = 0.5$ and assume that the DM mass M_{χ} is lighter than half the mass of a pseudoscalar meson \mathfrak{m} that is produced in the DUNE target. In this scenario, χ is produced via two decays, those of on-shell V and those of off-shell V. This production is depicted in Fig. 18.

The flux of DM produced via meson decays – via on-shell V – may be estimated by 6

$$N_{\chi} = 2N_{\text{POT}}c_{\mathfrak{m}}\{\text{Br}(\mathfrak{m} \to \gamma\gamma)$$

$$\times 2\varepsilon^{2} \left(1 - \frac{M_{V}^{2}}{m_{\text{m}}^{2}}\right)^{3}$$

$$\times \text{Br}(V \to \chi\bar{\chi})\}g(M_{\chi}, M_{V}),$$

$$(16)$$

where $N_{\rm POT}$ is the number of protons on target delivered by the beam, $c_{\mathfrak{m}}$ is the average number of meson \mathfrak{m} produced per POT, the term in braces is the relative branching fraction of $\mathfrak{m} \to \gamma V$ relative to $\gamma \gamma$, and g(x,y) characterizes the geometrical acceptance fraction of DM reaching the DUNE ND. g(x,y) is determined given model parameters using Monte Carlo techniques. For the range of dark photon and DM masses in which DUNE will set a competitive limit, the DM flux due to meson decays will dominate over the flux due to proton bremsstrahlung. Considering DM masses in the $\sim 1\text{-}300$ MeV range, this will require production via the π^0 and η mesons. Our simulations using PYTHIA determine that $c_{\pi^0} \approx 4.5$ and $c_{\eta} \approx 0.5$.

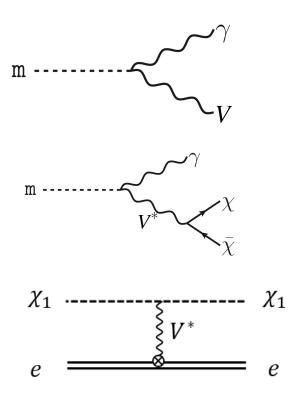


Fig. 18 Production of fermionic DM via two-body pseudoscalar meson decay $\mathfrak{m} \to \gamma V$, when $M_V < m_{\mathfrak{m}}$ (top) or via three-body decay $\mathfrak{m} \to \gamma \chi \overline{\chi}$ (center) and DM-electron elastic scattering (bottom).

 $^{^6 {\}rm See}$ Ref. [193] for a complete derivation of these expressions, including those for meson decays via off-shell V.

If the DM reaches the near detector, it may scatter elastically off nucleons or electrons in the detector, via a t-channel dark photon. Due to its smaller backgrounds, we focus on scattering off electrons, depicted in the bottom panel of Fig. 18. The differential cross section of this scattering, as a function of the recoil energy of the electron E_e , is

$$\frac{d\sigma_{\chi e}}{dE_e} = 4\pi\epsilon^2 \alpha_D \alpha_{EM}$$

$$\times \frac{2m_e E_{\chi}^2 - (2m_e E_{\chi} + M_{\chi}^2)(E_e - m_e)}{(E_e^2 - M_{\chi}^2)(M_V^2 + 2m_e E_e - 2m_e^2)^2},$$
(17)

where E_{χ} is the incoming DM χ energy. The signal is an event with only one recoil electron in the final state. We can exploit the difference between the scattering angle and the energy of the electron to distinguish between signal and the background from neutrino-electron scattering (discussed in the following) events.

The background to the process shown in the bottom panel of Fig. 18 consists of any processes involving an electron recoil. As the ND is located near the surface, background events, in general, can be induced by cosmic rays as well as by neutrinos generated from the beam. Since majority of cosmic-induced, however, will be vetoed by triggers and timing information, the dominant background will be from neutrinos coming in the DUNE beam.

The two neutrino-related backgrounds are $\nu_{\mu} - e^{-}$ scattering, which looks nearly identical to the signal, and ν_{e} CCQE scattering, which does not. The latter has a much larger rate (~ 10 times higher) than the former, however, we expect that using the kinematical variable $E_{e}\theta_{e}^{2}$ of the final state, where θ_{e} is the direction of the outgoing electron relative to the beam direction, will enable us to exploit the differences in the scattering angle of the electron from the DM interactiond to reduce a substantial fraction of the ν_{e} CCQE background [194].

While spectral information regarding E_e could allow a search to distinguish between χe and $\nu_{\mu} e$ scattering, we expect that uncertainties in the ν_{μ} flux (both in terms of overall normalization and shape as a function of neutrino energy) will make such an analysis very complicated. For this reason, we include a normalization uncertainty of 10% on the expected background rate and perform a counting analysis. Studies are ongoing to determine how such an analysis may be improved.

For this analysis we have assumed 3.5 years of data collection each in neutrino and antineutrino modes, analyzing events that occur within the fiducial volume of the DUNE near detector. We compare results assuming either all data is collected with the ND on-axis, or

data collection is divided equally among all off-axis positions, 0.7 year at each position i, between 0 and 24 m transverse to the beam direction (in steps of 6 meters). We assume three sources of uncertainty: statistical, correlated systematic, and an uncorrelated systematic in each bin. For a correlated systematic uncertainty, we include a nuisance parameter A that modifies the number of neutrino-related background events in all bins – an overall normalization uncertainty across all off-axis locations.

We further include an additional term in our test statistic for A, a Gaussian probability with width $\sigma_A = 10\%$. We also include an uncorrelated uncertainty in each bin, which we assume to be much narrower than σ_A . We assume this uncertainty to be parameterized by a Gaussian with width $\sigma_{f_i} = 1\%$. After marginalizing over the corresponding uncorrelated nuisance parameters, the test statistic reads

$$-2\Delta \mathcal{L} = \sum_{i} \frac{r_i^m \left(\left(\frac{\varepsilon}{\varepsilon_0} \right)^4 N_i^{\chi} + (A-1)N_i^{\nu} \right)^2}{A \left(N_i^{\nu} + (\sigma_{f_i} N_i^{\nu})^2 \right)} + \frac{(A-1)^2}{\sigma_A^2}.$$

$$(18)$$

In Eq. (18), N_i^{χ} is the number of DM scattering events, calculated assuming ε is equal to some reference value $\varepsilon_0 \ll 1$. N_i^{ν} is the number of $\nu_{\mu}e^-$ scattering events expected in detector position i, and r_i^m is the number of years of data collection in detector position i during beam mode m (neutrino or antineutrino mode). If data are only collected on-axis, then this test statistic will be dominated by the systematic uncertainty associated with σ_A . If on- and off-axis measurements are combined, then the resulting sensitivity will improve significantly.

We present results in terms of the DM or dark photon mass and the parameter Y, where

$$Y \equiv \varepsilon^2 \alpha_D \left(\frac{M_\chi}{M_V}\right)^4. \tag{19}$$

Assuming $M_V\gg M_\chi$, this parameter determines the relic abundance of DM in the universe today, and sets a theoretical goal in terms of sensitivity reach. We present the 90% CL sensitivity reach of the DUNE ND in Fig. 19. We assume $\alpha_D=0.5$ in our simulations and we display the results fixing $M_V=3M_\chi$ (left panel) and $M_\chi=20$ MeV (right panel). We also compare the sensitivity reach of this analysis with other existing experiments, shown as grey shaded regions. We further

show for comparison the sensitivity curve expected for a proposed dedicated experiment to search for LDM, LDMX-Phase I [195] (solid blue).

From our estimates, we see that DUNE can significantly improve the constraints from LSND [196] and the MiniBooNE-DM search [197], as well as BaBar [198] if $M_V \lesssim 200$ MeV. We also show limits in the right panel from beam-dump experiments (where the dark photon is assumed to decay visibly if $M_V < 2M_\chi$) [199–204], as well as the lower limits obtained from matching the thermal relic abundance of χ with the observed one (black).

The features in the sensitivity curve in the right panel can be understood by looking at the DM production mechanism. For a fixed χ mass, as M_V grows, the DM production goes from off-shell to on-shell and back to off-shell. The first transition explains the strong feature near $M_V = 2M_\chi = 40$ MeV, while the second is the source for the slight kink around $M_V = m_{\pi^0}$ (which appears also in the left panel).

8.2 Inelastic Boosted Dark Matter Search at the DUNE FD

We consider an annihilating two-component DM scenario [178] in this study. The heavier DM (denoted Ψ) plays a role of cosmological DM and pair-annihilates to a pair of lighter DM particles (denoted χ) in the universe today. The expected flux near the earth is given by [177,183,189]

$$\mathcal{F}_{1} = 1.6 \times 10^{-6} \text{cm}^{-2} \text{s}^{-1} \times \left(\frac{\langle \sigma v \rangle_{\Psi \to \chi}}{5 \times 10^{-26} \text{cm}^{3} \text{s}^{-1}} \right) \times \left(\frac{10 \,\text{GeV}}{M_{\Psi}} \right)^{2}, \tag{20}$$

where m_{Ψ} is the mass of Ψ and $\langle \sigma v \rangle_{\Psi \to \chi}$ stands for the velocity-averaged annihilation cross section of $\Psi \bar{\Psi} \to \chi \bar{\chi}$ in the current universe. To evaluate the reference value shown as the first prefactor, we take $M_{\Psi} = 10$ GeV and $\langle \sigma v \rangle_{\Psi \to \chi} = 5 \times 10^{-26} \text{ cm}^3 \text{s}^{-1}$, the latter of which is consistent with the current observation of DM relic density assuming Ψ and its anti-particle $\bar{\Psi}$ are distinguishable. To integrate all relevant contributions over the entire galaxy, we assume the Navarro-Frenk-White (NFW) DM halo profile [205,206]. In this section we assume the BDM flux with a M_{Ψ} dependence given by Eq. (20) for the phenomenological analysis.

The BDM that is created, e.g., at the galactic center, reaches the DUNE FD detectors and scatters off either electrons or protons energetically. In this study,

we focus on electron scattering signatures for illustration, under Benchmark Model i) defined in Eq. (14). The overall process is summarized as follows:

$$\chi + e^{-} \text{ (or } p) \to$$

$$e^{-} \text{ (or } p) + \chi'(\to \chi + V^{(*)} \to \chi + e^{+} + e^{-}),$$
(21)

where χ' is a dark-sector unstable particle that is heavier than χ as described earlier. A diagrammatic description is shown in Fig. 20 where particles visible by the detector are circled in blue. In the final state of the escattering case, there exist three visible particles that usually leave sizable (e-like) tracks in the detectors. On the other hand, for the p-scattering case we can replace e^- in the left-hand side and the first e^- in the right-hand side of the above process by p. In the basic model, Eq. (14), and given the source of BDM at the galactic center, the resulting signature accompanies a quasi-elastic proton recoil [207] together with a pair of e^+e^- tracks.

As we have identified a possible inelastic BDM (iBDM) signature, we are now in a position to discuss potential SM background events. For the DUNE detector modules located ~ 1480 m deep underground, the cosmic-induced backgrounds are not an issue except the background induced by atmospheric neutrinos. The most plausible scenario for background production is that an atmospheric neutrino event involves the creation of multiple pions that subsequently decay to electrons, positrons, photons, and neutrinos. Relevant channels are the resonance production and/or deep inelastic scattering (DIS) by the CC ν_e or $\bar{\nu}_e$ scattering with a nucleon in the LAr target. Summing up all the resonance production and DIS events that are not only induced by ν_e or $\bar{\nu}_e$ but relevant to production of a few pions, we find that the total number of multi-pion production events is at most $\sim 20 \text{ kt} \cdot \text{year}^{-1}$ [208], based on the neutrino flux calculated in Ref. [134] and the cross section in Ref. [209]. In addition, the charged pions often leave long enough tracks inside the detector so that the probability of misidentifying the e^{\pm} from the decays of π^{\pm} with the *i*BDM signal events would be very small. Some quasi-elastic scattering events by atmospheric neutrinos may involve a detectable proton recoil together with a single e-like track, which might behave like backgrounds in the proton scattering channel. However, this class of events can be rejected by requiring two separated e-like tracks. Hence, we conclude that it is fairly reasonable to assume that almost no background events exist. See also Ref. [208] for a more systematic background consideration for the iBDM signals.

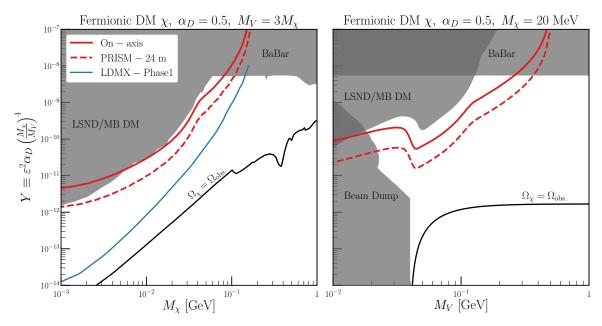
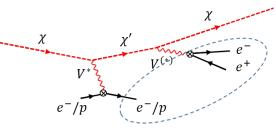


Fig. 19 Expected DUNE On-axis (solid red) and PRISM (dashed red) sensitivity using $\chi e^- \to \chi e^-$ scattering. We assume $\alpha_D = 0.5$ in both panels, and $M_V = 3M_\chi$ ($M_\chi = 20$ MeV) in the left (right) panel, respectively. Existing constraints are shown in grey, and the relic density target is shown as a black line. We also show for comparison the sensitivity curve expected for LDMX-Phase I (solid blue) [195].



Visible in the detector fiducial volume

Fig. 20 The inelastic BDM signal under consideration.

We finally present the expected experimental sensitivities of DUNE, in the searches for iBDM. We closely follow the strategies illustrated in Refs. [183,207] to represent phenomenological interpretations. In displaying the results, we separate the signal categories into

- Scenario 1: $M_V > 2M_\chi$, experimental limits for $V \to \text{invisible applied}$.
- Scenario 2: $M_V \leq 2M_{\chi}$, experimental limits for $V \to e^+e^-$ applied.

We develop an event simulation code using the R00T package with the matrix elements for the χ scattering and the χ' decays implemented. Once an event is generated, we require that all the final state particles should pass the (kinetic) energy threshold (30 MeV for electrons and protons) and their angular separation from

the other particles should be greater than the angular resolution (1 $^{\circ}$ for electrons and 5 $^{\circ}$ for protons) [208].

We first show the results for Scenario 1 in the left panels of Fig. 21, taking a parameter set, $M_{\Psi}=0.4$ GeV, $M_{\chi}=5$ MeV, $\delta M\equiv M_{\chi'}-M_{\chi}=10$ MeV with $g_D'=1$. The brown-shaded region shows the latest limits set by various experiments such as the fixed-target experiment NA64 [210] at the CERN SPS and the B-factory experiment BaBar [211]. Note that some of the limits are from ongoing experiments such as NA64 which will collect more data in the next years and improve their sensitivity reaches. The blue solid and the green solid lines describe the experimental sensitivity of DUNE FD to the e-scattering and p-scattering signals, respectively, under a zero background assumption. The associated exposure is 40 kt · year, i.e., a total fiducial volume of 40 kt times one year of running time.

For Scenario 2 (the right panels of Fig. 21), we choose a different reference parameter set: $M_{\Psi}=2$ GeV, $M_{\chi}=50$ MeV, $\delta M=10$ MeV with $g_D'=1$. The current limits (brown shaded regions), from various fixed target experiments, B-factory experiments, and astrophysical observations, are taken from Refs. [212, 213].

⁷This is defined as the boundary of parameter space that can be probed by the dedicated search in a given experiment at 90% CL, practically obtained from Eq. (23).

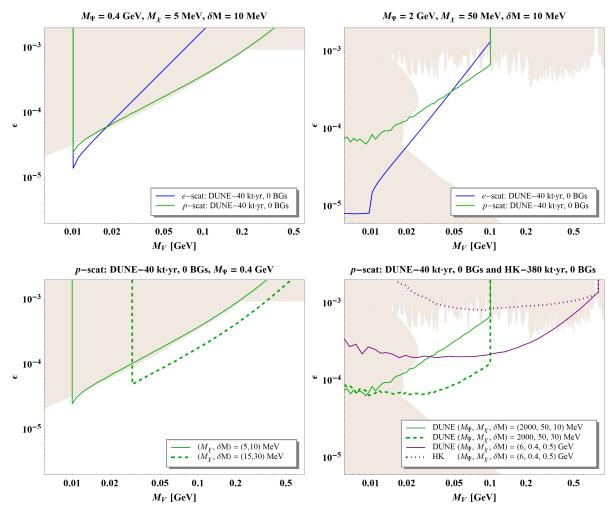


Fig. 21 The experimental sensitivities in terms of reference model parameters $M_V - \epsilon$ for $M_{\Psi} = 0.4$ GeV, $M_{\chi} = 5$ MeV, and $\delta M = M_{\chi'} - M_{\chi} = 10$ MeV (top-left panel) and $M_{\Psi} = 2$ GeV, $M_{\chi'} = 50$ MeV, and $\delta M = 10$ MeV (top-right panel). The left panels are for Scenario 1 and the right ones are for Scenario 2. The bottom panels compare different reference points in the p-scattering channel. See the text for the details.

In both scenarios, the proton scattering channel enables us to explore different regions of parameter space as it allows heavier χ' to be accessible which would be kinematically forbidden to access in the electron scattering channel. Inspired by this potential of the proton scattering channel, we study other reference parameters and compare them with the original ones in the top panels of Fig. 21, and show the results in the bottom panels. We see that different parameter choices in the proton scattering channel allow us to cover a wider or different range of parameter space.

We next discuss model-independent experimental sensitivities. The experimental sensitivities are determined by the number of signal events excluded at 90% CL in the absence of an observed signal. The expected number of signal events, $N_{\rm sig}$, is given by

$$N_{\rm sig} = \sigma_{\epsilon} \mathcal{F} A(\ell_{\rm lab}) t_{\rm exp} N_T \,, \tag{22}$$

where T stands for the target that χ scatters off, σ_{ϵ} is the cross section of the primary scattering $\chi T \to \chi' T$, \mathcal{F} is the flux of χ , $t_{\rm exp}$ is the exposure time, and $A(\ell_{\rm lab})$ is the acceptance that is defined as 1 if the event occurs within the fiducial volume and 0 otherwise. Here we determine the acceptance for an $i{\rm BDM}$ signal by the distance between the primary and secondary vertices in the laboratory frame, $\ell_{\rm lab}$, so $A(\ell_{\rm lab})=1$ when both the primary and secondary events occur inside the fiducial volume. (Given this definition, obviously, $A(\ell_{\rm lab})=1$ for elastic BDM.) Our notation σ_{ϵ} includes additional realistic effects from cuts, threshold energy, and the detector response, hence it can be understood as the fiducial cross section.

The 90% CL exclusion limit, N_s^{90} , can be obtained with a modified frequentist construction [214,215]. We follow the methods in Refs. [216–218] in which the Poisson likelihood is assumed. An experiment becomes sensitive to the signal model independently if $N_{\rm sig} \geq N_s^{90}$. Plugging Eq. (22) here, we find the experimental sensitivity expressed by

$$\sigma_{\epsilon} \mathcal{F} \ge \frac{N_s^{90}}{A(\ell_{\text{lab}}) t_{\text{exp}} N_T} \,. \tag{23}$$

Since $\ell_{\rm lab}$ differs event-by-event, we take the maximally possible value of laboratory-frame mean decay length, i.e., $\bar{\ell}_{\rm lab}^{\rm max} \equiv \gamma_{\chi'}^{\rm max} \bar{\ell}_{\rm rest}$ where $\gamma_{\chi'}^{\rm max}$ is the maximum boost factor of χ' and $\bar{\ell}_{\rm rest}$ is the rest-frame mean decay length. We emphasize that this is a rather conservative approach, because the acceptance A is inversely proportional to $\ell_{\rm lab}$. We then show the experimental sensitivity of any kind of experiment for a given background expectation, exposure time, and number of targets, in the plane of $\bar{\ell}_{\rm lab}^{\rm max} - \sigma_{\epsilon} \cdot \mathcal{F}$. The top panel of Fig. 22 demonstrates the expected model-independent sensitivities at the DUNE experiment. The green (blue) line is for the DUNE FD with a background-free assumption and 20 (40) kt·vear exposure.

The bottom panel of Fig. 22 reports model-dependent sensitivities for $\bar{\ell}_{\rm lab}^{\rm max}=0$ m and 100 m corresponding to the experiments in the top panel. Note that this method of presentation is reminiscent of the widely known scheme for showing the experimental reaches in various DM direct detection experiments, i.e., $M_{\rm DM}-\sigma_{\rm DM-target}$ where $M_{\rm DM}$ is the mass of DM and $\sigma_{\rm DM-target}$ is the cross section between the DM and target. For the case of non-relativistic DM scattering in the direct-detection experiments, $M_{\rm DM}$ determines the kinetic energy scale of the incoming DM, just like M_{Ψ} sets out the incoming energy of boosted χ in the $i{\rm BDM}$ search.

8.3 Elastic Boosted Dark Matter from the Sun

In this section, we focus on Benchmark Model ii) described by Eq. (15). This study uses DUNE's full FD event generation and detector simulation. We focus on BDM flux sourced by DM annihilation in the core of the sun. DM particles can be captured through their scattering with the nuclei within the sun, mostly hydrogen and helium. This makes the core of the sun a region with concentrated DM distribution. The BDM flux is

$$\Phi = f \frac{A}{4\pi D^2},\tag{24}$$

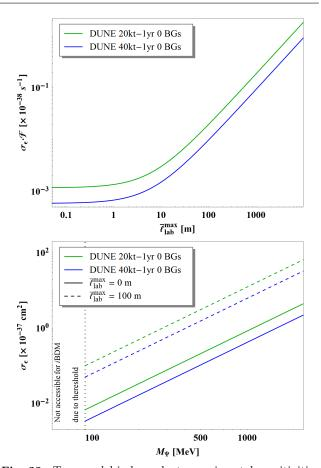
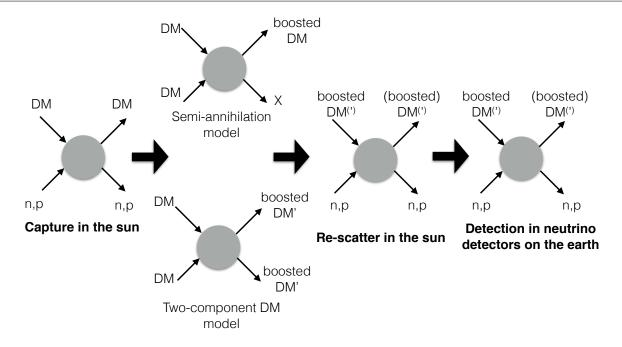


Fig. 22 Top: model-independent experimental sensitivities of iBDM search in $\bar{\ell}_{\rm lab}^{\rm max} - \sigma_{\epsilon} \cdot \mathcal{F}$ plane. The reference experiments are DUNE 20 kt (green), and DUNE 40 kt (blue) with zero-background assumption for 1-year time exposure. Bottom: Experimental sensitivities of iBDM search in $M_{\Psi} - \sigma_{\epsilon}$ plane. The sensitivities for $\bar{\ell}_{\rm lab}^{\rm max} = 0$ m and 100 m are shown as solid and dashed lines for each reference experiment in the top panel.

where A is the annihilation rate, and $D=1\,\mathrm{AU}$ is the distance from the sun. f is a model-dependent parameter, where f=2 for two-component DM as considered here.

For the parameter space of interest, assuming that the DM annihilation cross section is not too small, the DM distribution in the sun has reached an equilibrium between capture and annihilation. This helps to eliminate the annihilation cross section dependence in our study. The chain of processes involved in giving rise to the boosted DM signal from the sun is illustrated in Fig. 23.

Two additional comments are in order. First, the DM particles cannot be too light, i.e., lighter than 4 GeV [219,220], otherwise we will lose most of the captured DM through evaporation rather than annihilation; this would dramatically reduce the BDM flux. Additionally, one needs to check that BDM particles can-



Annihilation in the sun

Fig. 23 The chain of processes leading to boosted DM signal from the sun. The semi-annihilation and two-component DM models refer to the two examples of the non-minimal dark-sector scenarios introduced in the beginning of Section 8. DM' denotes the lighter DM in the two-component DM model. X is a lighter dark sector particle that may decay away.

not lose energy and potentially be recaptured by scattering with the solar material when they escape from the core region after production. Rescattering is found to be rare for the benchmark models considered in this study and we consider the BDM flux to be monochromatic at its production energy.

The event rate to be observed at DUNE is

$$R = \Phi \times \sigma_{\text{SM}-\chi} \times \varepsilon \times N, \tag{25}$$

where Φ is the flux given by Eq. (24), $\sigma_{\text{SM}-\chi}$ is the scattering cross section of the BDM off of SM particles, ε is the efficiency of the detection of such a process, and N is the number of target particles in DUNE. The computation of the flux of BDM from the sun can be found in [181].

The processes of typical BDM scattering in argon are illustrated in Fig. 24. We generate the signal events and calculate interaction cross sections in the detector using a newly developed BDM module [12,13,221] that includes elastic and deep inelastic scattering, as well as a range of nuclear effects. This conservative event generation neglects the dominant contributions from baryon resonances in the final state hadronic invariant mass range of 1.2 to 1.8 GeV, which should not have a major effect on our main results. The interactions are taken to

be mediated by an axial, flavor-universal Z' coupling to both the BDM and with the quarks. The axial charge is taken to be 1. The events are generated for the 10 kt DUNE detector module [222], though we only study the dominant scattering off of the 40 Ar atoms therein. The method for determining the efficiency ε is described below. The number of target argon atoms is $N=1.5\times10^{32}$ assuming a target mass of 10 kt.

The main background in this process comes from the NC interactions of atmospheric neutrinos and argon, as they share the features that the timing of events is unknown in advance (unlike events of neutrinos produced by the accelerator), and that the interactions with argon produce hadronic activity in the detector. We use GENIE to generate the NC atmospheric neutrino events. This simulation predicts 845 events in a 10 kt module for one year of exposure.

The finite detector resolution is taken into account by smearing the direction of the stable final state particles, including protons, neutrons, charged pions, muons, electrons, and photons, with the expected angular resolution, and by ignoring the ones with kinetic energy below detector threshold, using the parameters reported in the DUNE CDR [3]. We form as the observable the total momentum from all the stable final state particles, and obtain its angle with respect to the direction of the sun. The sun position is simulated with the SolTrack

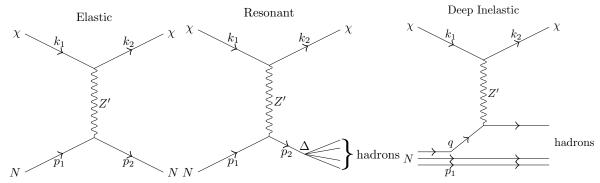


Fig. 24 Diagram illustrating each of the three processes contributing to dark matter scattering in argon: elastic (left), baryon resonance (middle), and deep inelastic (right).

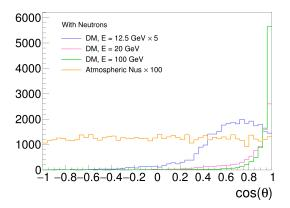
package [223] including the geographical coordinates of the DUNE FD. We consider both the scenarios in which we can reconstruct neutrons, according to the parameters described in DUNE CDR, and in which neutrons will not be reconstructed at all. Figure 25 shows the angular distributions of the BDM signals with mass of 10 GeV and different boost factors, and of the background events.

To increase the signal fraction in our samples, we select events with $\cos\theta>0.6$, and obtain the selection efficiency ε for different BDM models. We predict that 104.0 ± 0.7 and 79.4 ± 0.6 background events per year, in the scenarios with and without neutrons respectively, survive the selection in a DUNE 10 kt module.

The resulting expected sensitivity is presented in Fig. 26 in terms of the DM mass and the Z' gauge coupling for potential DM boosts of $\gamma=1.25,2,10$ and for a fixed mediator mass of $M_{Z'}=1$ GeV. We assume a DUNE livetime of one year for one 10 kt module. The models presented here are currently unconstrained by direct detection searches if the thermal relic abundance of the DM is chosen to fit current observations. Figure 27 compares the sensitivity of 10 years of data collected in DUNE (40 kt) to reanalyses of the results from other experiments, including Super Kamiokande [224] and DM direct detection, PICO-60 [225] and PandaX [226]. An extension to this study can be found in Ref. [227].

8.4 Summary of Dark Matter Detection Prospects

We have conducted simulation studies of the dark matter models described in Eqs. (14) and (15) in terms of their detection prospects at the DUNE ND and FD. Thanks to its relatively low threshold and strong particle identification capabilities, DUNE presents an opportunity to significantly advance the search for LDM and BDM beyond what has been possible with water Cherenkov detectors.



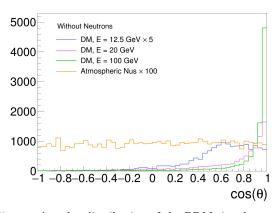


Fig. 25 Angular distribution of the BDM signal events for a BDM mass of 10 GeV and different boosted factors, γ , and of the atmospheric neutrino NC background events. θ represents the angle of the sum over all the stable final state particles as detailed in the text. The amount of background represents one-year data collection, magnified by a factor 100, while the amount of signal reflects the detection efficiency of 10,000 MC events, as described in this note. The top plot shows the scenario where neutrons can be reconstructed, while the bottom plot represents the scenario without neutrons.

In the case of the ND, we assumed that the relativistic DM is being produced directly at the target and leaves an experimental signature through an elastic electron scattering. Using two constrained parameters

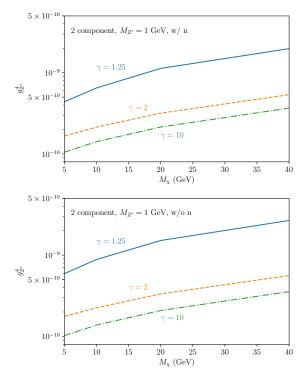


Fig. 26 Expected 5σ discovery reach with one year of DUNE livetime for one 10 kt module including neutrons in reconstruction (top) and excluding neutrons (bottom).

ters of the light DM model and a range of two free parameters, a sensitivity map was produced. Within the context of the vector portal DM model and the chosen parameter constraints along with the electron scattering as the signal event, this result sets stringent limits on DM parameters that are comparable or even better than recent experimental bounds in the sub-GeV mass range.

By contrast, in the case of the FD modules, we assumed that the signal events are due to DM coming from the galactic halo and the sun with a significant boost factor. For the inelastic scattering case, the DM scatters off either an electron or proton in the detector material into a heavier unstable dark-sector state. The heavier state, by construction, decays back to DM and an electron-positron pair via a dark-photon exchange. Therefore, in the final state, a signal event comes with an electron or proton recoil plus an electron-positron pair. This distinctive signal feature enabled us to perform (almost) background-free analyses.

As ProtoDUNE detectors are prototypes of DUNE FD modules, the same study was conducted [188] and corresponding results were compared with the ones of the DUNE FD modules. We first investigated the experimental sensitivity in a dark-photon parameter space, dark-photon mass M_V versus kinetic mixing parameter ϵ . The results are shown separately for Scenarios 1

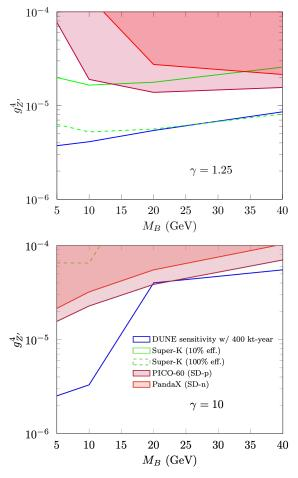


Fig. 27 Comparison of sensitivity of DUNE for 10 years of data collection and 40 kt of detector mass with Super Kamiokande, assuming 10% and 100% of the selection efficiency on the atmospheric neutrino analysis in Ref. [224], and with the reinterpretations of the current results from PICO-60 [225] and PandaX [226]. The samples with two boosted factors, $\gamma=1.25$ (top) and $\gamma=10$ (bottom), are also presented.

and 2 in Fig. 21. They suggest that DUNE FD modules would probe a broad range of unexplored regions; they would allow for reaching $\sim 1-2$ orders of magnitude smaller ϵ values than the current limits along MeV to sub-GeV-range dark photons. We also examined model-independent reaches at DUNE FD modules, providing limits for models that assume the existence of iBDM (or iBDM-like) signals (i.e., a target recoil and a fermion pair).

For the elastic scattering case, we considered the case in which BDM comes from the sun. With one year of data, the 5σ sensitivity is expected to reach a coupling of $g_{Z'}^4=9.57\times 10^{-10}$ for a boost of 1.25 and $g_{Z'}^4=1.49\times 10^{-10}$ for a boost of 10 at a DM mass of 10 GeV without including neutrons in the reconstruction.

9 Baryon Number Violating Processes

Unifying three of the fundamental forces in the universe, the strong, electromagnetic, and weak interactions, is a shared goal for the current world-wide program in particle physics. Grand unified theories (GUTs), extending the SM to include a unified gauge symmetry at very high energies (more than 10^{15} GeV), predict a number of observable effects at low energies, such as nucleon decay [228–232]. Since the early 1980s, supersymmetric GUT models were preferred for a number of reasons, including gauge-coupling unification, natural embedding in superstring theories, and their ability to solve the fine-tuning problem of the SM. Supersymmetric GUT models [233–241] generically predict that the dominant proton decay mode is $p \to K^+ \overline{\nu}$, in contrast to non-supersymmetric GUT models, which typically predict the dominant decay mode to be $p \to e^+\pi^0$. Although the LHC did not find any evidence for supersymmetry (SUSY) at the electroweak scale, as was expected if SUSY were to solve the gauge hierarchy problem in the SM, the appeal of a GUT still remains. In particular, gauge-coupling unification can still be achieved in non-supersymmetric GUT models by the introduction of one or more intermediate scales (see, for example, [242]). Several experiments have sought signatures of nucleon decay, with the best limits for most decay modes set by the Super-Kamiokande experiment [243–245], which features the largest sensitive mass and exposure to date.

The excellent imaging, as well as calorimetric and particle identification capabilities, of the LArTPC technology implemented for the DUNE FD will exploit a number of complementary signatures for a broad range of baryon-number violating processes. Should nucleon decay rates lie just beyond current limits, observation of even one or two candidate events with negligible background could constitute compelling evidence. In the DUNE era, two other large detectors, Hyper–Kamiokande [246] and JUNO [247] will be conducting nucleon decay searches. Should a signal be observed in any single experiment, confirmation from experiments using different detector technologies and nuclear targets, and therefore subject to different backgrounds, would be very powerful.

Neutron-antineutron $(n-\bar{n})$ oscillation is a baryon number violating process that has never been observed but is predicted by a number of BSM theories [248]. In this context, baryon number conservation is an accidental symmetry rather than a fundamental one, which means baryon number violation does not stand against the fundamental gauge symmetries. Discovering baryon number violation would have implications on the source of matter-antimatter symmetry in our universe given Sakharov's conditions for such asymmetry to arise [249]. In particular, the neutron-antineutron oscillation $(n - \bar{n})$ process violates baryon number by two units and, therefore, could also have further implications for the smallness of neutrino masses [248]. Since the $n-\bar{n}$ transition operator is a six-quark operator, of dimension 9, with a coefficient function of dimension $(mass)^{-5}$, while the proton decay operator is a four-fermion operator, of dimension 6, with a coefficient function of dimension $(mass)^{-2}$, one might naively assume that $n - \bar{n}$ oscillations would always be suppressed relative to proton decay as a manifestation of baryon number violation. However, this is not necessarily the case; indeed, there are models [250–253] in which proton decay is very strongly suppressed down to an unobservably small level, while $n - \bar{n}$ oscillations occur at a level comparable to present limits. This shows the value of a search for $n - \bar{n}$ transitions at DUNE. Searches for this process using both free neutrons and nucleus-bound neutron states have been carried out since the 1980s. The current best 90% CL limits on the (free) neutron oscillation lifetime are 8.6×10^7 s from free $n - \bar{n}$ searches and $2.7 \times 10^8 \,\mathrm{s}$ from nucleusbound $n - \bar{n}$ searches [254, 255]. As with nucleon decay, searches for $n - \bar{n}$ oscillations performed by DUNE and those performed by Super-Kamiokande, Hyper-Kamiokande, and the European Spallation Source [248] are highly complementary. Should a signal be observed in any one experiment, confirmation from another experiment with a different detector technology and backgrounds would be very powerful.

9.1 Event Simulation and Reconstruction

To estimate the sensitivity to baryon number violation in DUNE, simulation of both signal and background events is performed using GENIE version 2.12.10. For nucleon decay, a total of 68 single-nucleon exclusive decay channels listed in the 2016 update of the PDG [136] are available in GENIE. The list includes two-, three-, and five-body decays. If a bound nucleon decays, the remaining nucleus can be in an excited state and will typically de-excite by emitting nuclear fission fragments, nucleons, and photons. At present, de-excitation photon emission is simulated only for oxygen. The simulation of neutron-antineutron oscillation was developed [256] and implemented in GENIE. Implementing this process in GENIE used GENIE's existing modeling of Fermi momentum and binding energy for both the oscillating neutron and the nucleon with which the resulting antineutron annihilates. Once a neutron has oscillated to an antineutron in a nucleus, the antineutron has a 18/39

Table 9 Expected rate of atmospheric neutrino interactions in $^{40}{\rm Ar}$ for a 10 kt \cdot year exposure (not including oscillations).

	$^{\rm CC}$	NC	Total
	1000	900	1.400
$egin{array}{c} u_{\mu} \end{array}$	1038	398	1436
$ar{ u}_{\mu}$	280	169	449
$ u_e$	597	206	803
$\bar{\nu}_e$	126	72	198
Total	2041	845	2886

chance of annihilating with a proton in argon, and a 21/39 chance of annihilating with a neutron. The energies and momenta of the annihilation products are assigned randomly but consistently with four-momentum conservation. The products of the annihilation process follow the branching fractions (shown in Table 10) measured in low-energy antiproton annihilation on hydrogen [256].

The default model in GENIE for the propagation of particles inside the nucleus is hA2015, an empirical, data-driven model that does not simulate the cascade of hadronic interactions step by step, but instead uses one effective interaction to represent the effect of final-state interactions (FSI). Hadron-nucleus scattering data is used to tune the predictions.

The dominant background for these searches is from atmospheric neutrino interactions. Backgrounds from neutrino interactions are simulated with GENIE, using the Bartol model of atmospheric neutrino flux [257]. To estimate the event rate, we integrate the product of the neutrino flux and interaction cross section. Table 9 shows the event rate for different neutrino species for an exposure of 10 kt · year, where oscillation effects are not included. To suppress atmospheric neutrino background to the level of one event per Mt · year, which would yield 0.4 events after ten years of operation with a 40 kt fiducial volume, the necessary background rejection is $1 - (1/288600) = 1 - 3 \times 10^{-6} = 0.999997$, where background rejection is defined as the fraction of background that is not selected.

These analyses assume that the detector is successfully triggered on all signal events, and that the PD system correctly determines the event start time (t_0) . Two distinct methods of reconstruction and event selection have been applied in these analyses. One employs 3D track and vertex reconstruction provided by Projection Matching Algorithm (PMA) [1], a standard DUNE reconstruction algorithm. PMA was designed to address transformation from a set of independently reconstructed 2D projections of objects into a 3D representation. This algorithm uses clusters of hits from 2D pattern recognition as its input. The other reconstruction method involves image classification of 2D images

of reconstructed hits using a Convolutional Neural Network (CNN). The two methods, combined in the form of a multivariate analysis, uses the image classification score with other physical observables extracted from traditional reconstruction.

9.2 Nucleon Decay

Because of the already stringent limits set by Super-Kamiokande on $p \to e^+\pi^0$ and the unique ability to track and identify kaons in a LArTPC, the initial nucleon decay studies in DUNE have focused on nucleon decay modes featuring kaons, in particular $p \to K^+ \overline{\nu}$. The experimental signature of this channel is a single K^+ originating inside the fiducial volume of the detector. The kaon typically stops and decays at rest with a lifetime of 12 ns. The most common decay mode, $K^+ \to \mu^+ \nu_\mu$, results in a monoenergetic muon with momentum of 236 MeV/c. In the next most probable decay, $K^+ \to \pi^+ \pi^0$, the two pions are produced back to back. In a water Cherenkov detector, the kaon is typically below Cherenkov threshold, and only the kaon decay products are observed. In DUNE's LArTPC, the kaon can be detected and identified by its distinctive dE/dx signature, as well as by its decay [258].

For a proton decay at rest, the outgoing kaon is monoenergetic with kinetic energy of 105 MeV and momentum of 339 MeV/c. In bound proton decay, the momentum of the kaon is smeared by the Fermi motion of the protons inside the nucleus. FSI between the outgoing kaon and the residual nucleus may reduce the kaon momentum, and may also modify the final state, by ejecting nucleons for example. Protons ejected from the nucleus can obscure the dE/dx measurement of the kaon if the tracks overlap. The K^+ may also charge exchange, resulting in a K^0 in the final state. The K^+ cannot be absorbed due to strangeness conservation and the lack of S=1 baryons. The residual nucleus may also be in an excited state, producing de-excitation photons.

The main backgrounds in nucleon decay searches are interactions of atmospheric neutrinos. For $p \to K^+ \overline{\nu}$, the background is neutrino interactions that mimic a single K^+ and its decay products. Because the kaon is not detected in a water Cherenkov detector, neutrino interactions that produce a single K^+ and no other particles above Cherenkov threshold are an irreducible background. This includes charged-current reactions like the Cabibbo-suppressed $\nu_\mu n \to \mu^- K^+ n$, where the final-state muon and kaon are below threshold, as well as neutral-current processes like $\nu p \to \nu K^+ \Lambda$ followed by $\Lambda \to p \pi^-$ where the Λ decay products are below

threshold. Strangeness is always conserved in neutralcurrents, so kaons produced in NC interactions are always accompanied by a hyperon or another kaon. Water Cherenkov detectors and liquid scintillator detectors like JUNO can also detect neutron captures, which provide an additional handle on backgrounds, many of which have final-state neutrons. However, neutrons can also be present in $p \to K^+ \overline{\nu}$ signal due to FSI, and the rate of nucleon ejection in kaon-nucleus interactions is not well understood. Nuclear de-excitation photons are also typically produced, but these are similar in both proton decay and atmospheric neutrino events. In the Super-Kamiokande analysis of $p \to K^+ \overline{\nu}$ the time difference between the de-excitation photons from the oxygen nucleus and the muon from kaon decay was found to be an effective way to reduce backgrounds [243]. In JUNO, the three-fold time coincidence between the kaon, the muon from the kaon decay, and the electron from the muon decay is expected to be an important discriminant between signal and background [247].

The possibility of using the time difference between the kaon scintillation signal and the scintillation signal from the muon from the kaon decay has been investigated in DUNE. Studies indicate that measuring time differences on the scale of the kaon lifetime (12 ns) is difficult in DUNE, independent of photon detector acceptance and timing resolution, due to both the scintillation process in argon - consisting of fast (ns-scale) and slow (μ s-scale) components - and Rayleigh scattering over long distances.

In a LArTPC, a charged particle traveling just a few cm can be detected, and the other particles produced in association with a kaon by atmospheric neutrinos are generally observed. However, with FSI the signal process can also include final-state protons, so requiring no other final-state particles will reject some signal events. Furthermore, ν_{μ} charged-current quasi-elastic scattering (CCQE), $\nu_{\mu}n \to \mu^{-}p$, can mimic the $K^{+} \to \mu^{+}\nu_{\mu}$ decay when the proton is misreconstructed as a kaon.

The kaon reconstruction is especially challenging for very short tracks, which may traverse only a few wires. The dE/dx signature in signal events can be obscured by additional final-state protons that overlap with the start of the kaon track. Without timing resolution sufficient to resolve the 12 ns kaon lifetime, the dE/dx profile is the only distinguishing feature. The background from atmospheric neutrino events without true final-state kaons, which is important given the presence of FSI, was neglected in previous estimates of $p \to K^+ \overline{\nu}$ sensitivity in LArTPC [259].

Other backgrounds, such as those initiated by cosmic-ray muons, can be controlled by requiring no activity close to the edges of the time projection cham-

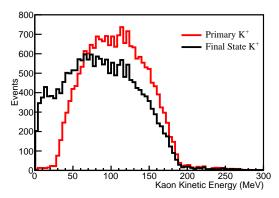


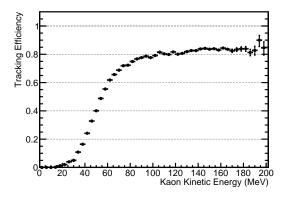
Fig. 28 Kinetic energy of kaons in simulated proton decay events, $p \to K^+ \overline{\nu}$, in DUNE. The kinetic energy distribution is shown before and after final state interactions in the argon nucleus.

bers (TPCs) and by stringent single kaon identification within the energy range of interest [78, 260].

FSI significantly modify the observable distributions in the detector. For charged kaons, the hA2015 model includes only elastic scattering and nucleon knock-out, tuned to K^+ -C data [261,262]. Charge exchange is not included, nor are strong processes that produce kaons inside the nucleus, such as $\pi^+ n \to K^+ \Lambda$. Figure 28 shows the kinetic energy of a kaon from $p \to K^+ \overline{\nu}$ before and after FSI as simulated with hA2015. Kaon interactions always reduce the kaon energy, and the kaon spectrum becomes softer on average with FSI. Of the kaons, 31.5% undergo elastic scattering resulting in events with very low kinetic energy; 25% of kaons have a kinetic energy of $\leq 50 \,\mathrm{MeV}$. When the kaon undergoes elastic scattering, a nucleon can be knocked out of the nucleus. Of decays via this channel, 26.7% have one neutron coming from FSI, 15.3% have at least one proton, and 10.3% have two protons coming from FSI. These secondary nucleons are detrimental to reconstructing and selecting K^+ .

Other FSI models include the full cascade, and predict slightly different final states, but existing data lack power to favor one model over another. MINERvA has measured the differential cross section for charged-current K^+ production by neutrinos on plastic scintillator (CH) as a function of kaon energy, which is sensitive to FSI, and shows a weak preference for the GENIE hA2015 FSI model over a prediction with no FSI [263]. Compared to the kaon energy spectrum measured by MINERVA, FSI have a much larger impact on $p\to K^+\overline{\nu}$ in argon, and the differences between models are less significant than the overall effect.

The kaon FSI in Super–Kamiokande's simulation of $p \to K^+ \overline{\nu}$ in oxygen seem to have a smaller effect on the outgoing kaon momentum distribution [243] than is



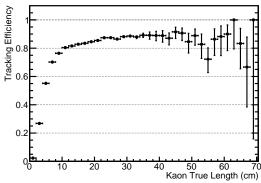


Fig. 29 Tracking efficiency for kaons in simulated proton decay events, $p \to K^+ \overline{\nu}$, as a function of kaon kinetic energy (top) and true path length (bottom).

seen here with the GENIE simulation on argon. Some differences are expected due to the different nuclei, but differences in the FSI models are under investigation.

Kaon FSI have implications on the ability to identify $p \to K^+ \overline{\nu}$ events in DUNE. Track reconstruction efficiency for a charged particle x^{\pm} is defined as

$$\epsilon_{x^{\pm}} = \frac{x^{\pm} \text{ particles with a reconstructed track}}{\text{events with } x^{\pm} \text{ particle}}.$$
(26)

The denominator includes events in which an x^{\pm} particle was created and has deposited energy within any of the TPCs. The numerator includes events in which an x^{\pm} particle was created and has deposited energy within any of the TPCs, and a reconstructed track can be associated to the x^{\pm} particle based on the number of hits generated by that particle along the track. This efficiency can be calculated as a function of true kinetic energy and true track length.

Figure 29 shows the tracking efficiency for K^+ from proton decay via $p \to K^+ \bar{\nu}$ as a function of true kinetic energy and true path length. The overall tracking efficiency for kaons from proton decay is 58.0%, meaning that 58.0% of all the simulated kaons are associated with a reconstructed track in the detec-

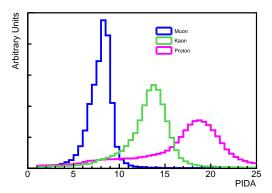


Fig. 30 Particle identification using PIDA for muons and kaons in simulated proton decay events, $p \to K^+ \overline{\nu}$, and protons in simulated atmospheric neutrino background events. The curves are normalized by area.

tor. From Fig. 29, the tracking threshold is approximately $\sim 40\,\mathrm{MeV}$ of kinetic energy, which translates to $\sim 4.0\,\mathrm{cm}$ in true path length. The biggest loss in tracking efficiency is due to kaons with $< 40\,\mathrm{MeV}$ of kinetic energy due to scattering inside the nucleus. The efficiency levels off to approximately 80% above 80 MeV of kinetic energy; this inefficiency even at high kinetic energy is due mostly to kaons that decay in flight. Both kaon scattering in the liquid argon (LAr) and charge exchange are included in the detector simulation but are relatively small effects (4.6% of kaons scatter in the LAr and 1.2% of kaons experience charge exchange). The tracking efficiency for muons from the decay of the K^+ in $p \to K^+ \overline{\nu}$ is 90%.

Hits associated with a reconstructed track are used to calculate the energy loss of charged particles, which provides valuable information on particle energy and species. If the charged particle stops in the LArTPC active volume, a combination of dE/dx and the reconstructed residual range (R, the path length to the end point of the track) is used to define a parameter for particle ID (PID). The parameter, PIDA, is defined as [264]

$$PIDA = \left\langle \left(\frac{dE}{dx}\right)_i R_i^{0.42} \right\rangle, \tag{27}$$

where the median is taken over all track points i for which the residual range R_i is less than 30 cm.

Figure 30 shows the PIDA performance for kaons (from proton decay), muons (from kaon decay), and protons produced by atmospheric neutrino interactions. The tail with lower values in each distribution is due to cases where the decay/stopping point was missed by the track reconstruction. The tail with higher values is caused when a second particle overlaps at the decay/stopping point causing higher values of dE/dx and

resulting in higher values of *PIDA*. In addition, ionization fluctuations smear out these distributions.

PID via dE/dx becomes complicated when the reconstructed track direction is ambiguous, in particular if additional energy is deposited at the vertex in events where FSI is significant. The dominant background to $p \to K^+ \overline{\nu}$ in DUNE is atmospheric neutrino CC quasielastic (QE) scattering, $\nu_\mu n \to \mu^- p$. When the muon happens to have very close to the 236 MeV/c momentum expected from a K^+ decay at rest and is not captured, it is indistinguishable from the muon resulting from $p \to K^+ \overline{\nu}$ followed by $K^+ \to \mu^+ \nu_\mu$. When the proton is also mis-reconstructed as a kaon, this background mimics the signal process.

The most important difference between signal and this background source is the direction of the hadron track. For an atmospheric neutrino, the proton and muon originate from the same neutrino interaction point, and the characteristic Bragg rise occurs at the end of the proton track farthest from the muon-proton vertex. In signal, the kaon-muon vertex is where the K^+ stops and decays at rest, so its ionization energy deposit is highest near the kaon-muon vertex. To take advantage of this difference, a log-likelihood ratio discriminator is used to distinguish signal from background. Templates are formed by taking the reconstructed and calibrated energy deposit as a function of the number of wires from both the start and end of the K^+ candidate hadron track. Two log-likelihood ratios are computed separately for each track. The first begins at the hadron-muon shared vertex and moves along the hadron track (the "backward" direction). The second begins at the other end of the track, farthest from the hadron-muon shared vertex, moves along the hadron track the other way (the "forward" direction). For signal events, this effectively looks for the absence of a Bragg rise at the K^+ start, and the presence of one at the end, and vice versa for background. At each point, the probability density for signal and background, P^{sig} and P^{bkg} , are determined from the templates. Forward and backward log-likelihood ratios are computed as

$$\mathcal{L}_{fwd(bkwd)} = \sum_{i} \log \frac{P_i^{sig}}{P_i^{bkg}},\tag{28}$$

where the summation is over the wires of the track, in either the forward or backward direction. Using either the forward or backward log-likelihood ratio alone gives some discrimination between signal and background, but using the sum gives better discrimination. While the probability densities are computed based on the same samples, defining one end of the track instead of the other as the vertex provides more information. The

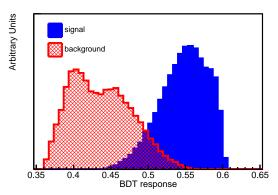


Fig. 31 Boosted Decision Tree response for $p \to K^+ \overline{\nu}$ for signal (blue) and background (red).

discriminator is the sum of the forward and backward log-likelihood ratios:

$$\mathcal{L} = \mathcal{L}_{fwd} + \mathcal{L}_{bkwd}. \tag{29}$$

Applying this discriminator to tracks with at least ten wires gives a signal efficiency of roughly 0.4 with a background rejection of 0.99.

A Boosted Decision Tree (BDT) classifier is used for event selection in the analysis presented here. The software package Toolkit for Multivariate Data Analysis with ROOT (TMVA4) [265] is used with AdaBoost as the boosted algorithm. The BDT is trained on a sample of MC events (50,000 events for signal and background) that is statistically independent from the sample of MC events used in the analysis (approximately 100,000 events for signal and 600,000 events for background). Image classification using a CNN is performed using 2D images of DUNE MC events. The image classification provides a single score value as a metric of whether any given event is consistent with a proton decay, and this score can be used as a powerful discriminant for event identification. In the analysis presented here, the CNN technique alone does not discriminate between signal and background as well as a BDT, so the CNN score is used as one of the input variables to the BDT in this analysis. The other variables in the BDT include numbers of reconstructed objects (tracks, showers, vertices), variables related to visible energy deposition, PID variables [PIDA, Eq. (27), and \mathcal{L} , Eq. (29)], reconstructed track length, and reconstructed momentum. Figure 31 shows the distribution of the BDT output for signal and background. Backgrounds from atmospheric neutrinos are weighted by the oscillation probability in the BDT input distributions.

Figure 32 shows a $p \to K^+ \overline{\nu}$ signal event. The event display shows the reconstructed kaon track in green

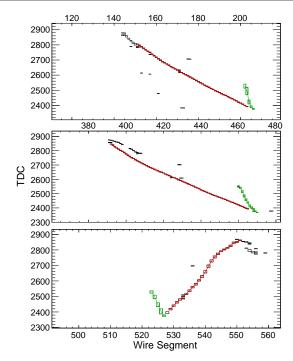


Fig. 32 Event display for an easily recognizable $p \to K^+ \overline{\nu}$ signal event. The vertical axis is TDC value, and the horizontal axis is wire number. The bottom view is induction plane one, the middle is induction plane two, and the top is the collection plane. Hits associated with the reconstructed muon track are shown in red, and hits associated with the reconstructed kaon track are shown in green. Hits from the decay electron can be seen at the end of the muon track.

and the reconstructed muon track from the kaon decay in red; hits from the Michel electron coming from the muon decay can be seen at the end of the muon track. Figure 33 shows an event with a similar topology produced by an atmospheric neutrino interaction, $\nu_{\mu}n \rightarrow \mu^{-}p$. This type of event can be selected in the $p \rightarrow K^{+}\overline{\nu}$ sample if the proton is misidentified as a kaon. Hits associated with the reconstructed muon track are shown in red, and hits associated with the reconstructed proton track are shown in green. Hits from the decay electron can be seen at the end of the muon track.

The proton decay signal and atmospheric neutrino background events are processed using the same reconstruction chain and subject to the same selection criteria. There are two pre-selection cuts to remove obvious background. One cut requires at least two tracks, which aims to select events with a kaon plus a kaon decay product (usually a muon). The other cut requires that the longest track be less than 100 cm; this removes backgrounds from high energy neutrino interactions. After these cuts, 50% of the signal and 17.5% of the background remain in the sample. The signal inefficiency at this stage of selection is due mainly to the kaon track-

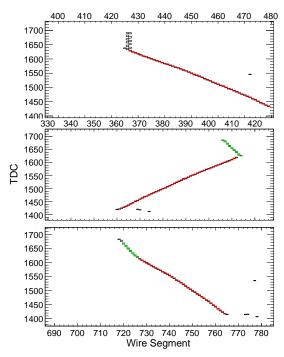


Fig. 33 Event display for an atmospheric neutrino interaction, $\nu_{\mu}n \to \mu^{-}p$, which might be selected in the $p \to K^{+}\overline{\nu}$ sample if the proton is misidentified as a kaon. The vertical axis is TDC value, and the horizontal axis is wire number. The bottom view is induction plane one, the middle is induction plane two, and the top is the collection plane. Hits associated with the reconstructed muon track are shown in red, and hits associated with the reconstructed proton track are shown in green. Hits from the decay electron can be seen at the end of the muon track.

ing efficiency. Optimal lifetime sensitivity is achieved by combining the pre-selection cuts with a BDT cut that gives a signal efficiency of 0.15 and a background rejection of 0.999997, which corresponds to approximately one background event per Mt \cdot year.

The limiting factor in the sensitivity is the kaon tracking efficiency. The reconstruction is not yet optimized, and the kaon tracking efficiency should increase with improvements in the reconstruction algorithms. To understand the potential improvement, a visual scan of simulated decays of kaons into muons was performed. For this sample of events, with kaon momentum in the $150 \,\mathrm{MeV}/c$ to $450 \,\mathrm{MeV}/c$ range, scanners achieved greater than 90% efficiency at recognizing the $K^+ \to \mu^+ \to e^+$ decay chain. The inefficiency came mostly from short kaon tracks (momentum below $180 \,\mathrm{MeV}/c$) and kaons that decay in flight. Note that the lowest momentum kaons ($<150\,\mathrm{MeV}/c$) were not included in the study; the path length for kaons in this range would also be too short to track. Based on this study, the kaon tracking efficiency could be improved to a maximum value of approximately 80% with optimized reconstruction algorithms, where the remaining inefficiency comes from low-energy kaons and kaons that charge exchange, scatter, or decay in flight. Combining this tracking performance improvement with some improvement in the K/p separation performance for short tracks, the overall signal selection efficiency improves from 15% to approximately 30%.

The analysis presented above is inclusive of all possible modes of kaon decay; however, the current version of the BDT preferentially selects kaon decay to muons, which has a branching fraction of roughly 64%. The second most prominent kaon decay is $K^+ \to \pi^+ \pi^0$, which has a branching fraction of 21%. Preliminary studies that focus on reconstructing a $\pi^+ \pi^0$ pair with the appropriate kinematics indicate that the signal efficiency for kaons that decay via the $K^+ \to \pi^+ \pi^0$ mode is approximately the same as the signal efficiency for kaons that decay via the $K^+ \to \mu^+ \nu_\mu$ mode. This assumption is included in our sensitivity estimates below.

Because the DUNE efficiency to reconstruct a kaon track is strongly dependent on the kaon kinetic energy as seen in Fig. 29, the FSI model is an important source of systematic uncertainty. To account for this uncertainty, kaon-nucleon elastic scattering $(K^+p(n) \rightarrow$ $K^+p(n)$) is re-weighted by $\pm 50\%$ in the simulation. The absolute uncertainty on the efficiency with this re-weighting is 2%, which is taken as the systematic uncertainty on the signal efficiency. The dominant uncertainty in the background is due to the absolute normalization of the atmospheric neutrino rate. The Bartol group has carried out a detailed study of the systematic uncertainties, where the absolute neutrino fluxes have uncertainties of approximately 15% [266]. The remaining uncertainties are due to the cross section models for neutrino interactions. The uncertainty on the $CC0\pi$ cross section in the energy range relevant for these backgrounds is roughly 10% [267]. Based on these two effects, a conservative 20% systematic uncertainty in the background is estimated.

With a 30% signal efficiency and an expected background of one event per Mt·year, a 90% CL lower limit on the proton lifetime in the $p \to K^+ \overline{\nu}$ channel of 1.3×10^{34} years can be set, assuming no signal is observed over ten years of running with a total of 40 kt of fiducial mass. This calculation assumes constant signal efficiency and background rejection over time and for each of the FD modules. Additional running improves the sensitivity proportionately if the experiment remains background-free.

Another potential mode for a baryon number violation search is the decay of the neutron into a charged lepton plus meson, i.e., $n \to e^-K^+$. In this mode, $\Delta B = -\Delta L$, where B is baryon number and L is lepton number. The current best limit on this mode is

 $3.2\times 10^{31}\,\mathrm{years}$ from the FREJUS collaboration [268]. The reconstruction software for this analysis is the same as for the $p\to K^+\overline{\nu}$ analysis; the analysis again uses a BDT that includes an image classification score as an input. To calculate the lifetime sensitivity for this decay mode the same systematic uncertainties and procedure is used. The selection efficiency for this channel including the expected tracking improvements is 0.47 with a background rejection of 0.99995, which corresponds to 15 background events per Mt \cdot year . The lifetime sensitivity for a 400 kt \cdot year exposure is $1.1\times 10^{34}\,\mathrm{years}$.

9.3 Neutron-Antineutron Oscillation

Neutron-antineutron oscillations can be detected via the subsequent antineutron annihilation with a neutron or a proton. Table 10 shows the effective branching ratios for the antineutron annihilation modes applicable to intranuclear searches, modified from [255]. It is known that other, more fundamentally consistent branching fractions exist [269, 270], but the effects of these on final states is believed to be minimal. The annihilation event will have a distinct, roughly spherical signature of a vertex with several emitted light hadrons (a so-called "pion star"), with total energy of twice the nucleon mass and roughly zero net momentum. Reconstructing these hadrons correctly and measuring their energies is key to identifying the signal event. The main background for these $n-\bar{n}$ annihilation events is caused by atmospheric neutrinos. As with nucleon decay, nuclear effects and FSI make the picture more complicated. As shown in Table 10, every decay mode contains at least one charged pion and one neutral pion. The pion FSI in the hA2015 model in GENIE include pion elastic and inelastic scattering, charge exchange and absorption.

Figure 34 shows the momentum distributions for charged and neutral pions before FSI and after FSI. These distributions show the FSI makes both charged and neutral pions less energetic. The effect of FSI on pion multiplicity is also rather significant; 0.9% of the events have no charged pions before FSI, whereas after FSI 11.1% of the events have no charged pions. In the case of the neutral pion, 11.0% of the events have no neutral pions before FSI, whereas after FSI, 23.4% of the events have no neutral pions. The decrease in pion multiplicity is primarily due to pion absorption in the nucleus. Another effect of FSI is nucleon knockout from pion elastic scattering. Of the events, 94% have at least one proton from FSI and 95% of the events have at least one neutron from FSI. Although the kinetic energy for these nucleons peak at a few tens of MeV, the kinetic energy can be as large as hundreds of MeV. In summary,

Table 10 Effective branching ratios for antineutron annihilation in ⁴⁰Ar, as implemented in GENIE.

Channel	Branching ratio
$\bar{n}+p$:	
$\pi^{+}\pi^{0}$	1.2%
$\pi^{+}2\pi^{0}$	9.5%
$\pi^{+}3\pi^{0}$	11.9%
$2\pi^{+}\pi^{-}\pi^{0}$	26.2%
$2\pi^{+}\pi^{-}2\pi^{0}$	42.8%
$2\pi^+\pi^-2\omega$	0.003%
$3\pi^{+}2\pi^{-}\pi^{0}$	8.4%
$\bar{n} + n$:	
$\pi^+\pi^-$	2.0%
$2\pi^{0}$	1.5%
$\pi^{+}\pi^{-}\pi^{0}$	6.5%
$\pi^{+}\pi^{-}2\pi^{0}$	11.0%
$\pi^{+}\pi^{-}3\pi^{0}$	28.0%
$2\pi^{+}2\pi^{-}$	7.1%
$2\pi^{+}2\pi^{-}\pi^{0}$	24.0%
$\pi^+\pi^-\omega$	10.0%
$2\pi^{+}2\pi^{-}2\pi^{0}$	10.0%

the effects of FSI in $n-\bar{n}$ become relevant because they modify the kinematics and topology of the event. For instance, even though the decay modes of Table 10 do not include nucleons in their decay products, nucleons appear with high probability after FSI.

A BDT classifier is used. Ten variables are used in the BDT as input for event selection, including number of reconstructed tracks and showers, variables related to visible energy deposition, PIDA and dE/dx, reconstructed momentum, and CNN score. Figure 35 shows the distribution of the BDT output for signal and background.

Figure 36 shows an $n-\bar{n}$ signal event, $n\bar{n}\to n\pi^0\pi^0\pi^0\pi^+\pi^-$. Hits associated with the back-to-back tracks of the charged pions are shown in red. The remaining hits are from the showers from the neutral pions, neutron scatters, and low-energy de-excitation gammas. The topology of this event is consistent with charged pion and neutral pion production. Figure 37 shows an event with a similar topology produced by a NC DIS atmospheric neutrino interaction. This background event mimics the signal topology by having multi-particle production and an electromagnetic shower.

The sensitivity to the $n-\bar{n}$ oscillation lifetime can be calculated for a given exposure, the efficiency of selecting signal events, and the background rate along with their uncertainties. The lifetime sensitivity is obtained at 90% CL for the bound neutron. Then, the lifetime sensitivity for a free neutron is acquired using the conversion from nucleus bounded neutron to free neutron $n-\bar{n}$ oscillation [271]. The uncertainties on the signal

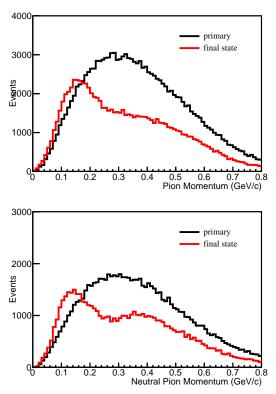


Fig. 34 Top: momentum of an individual charged pion before and after final state interactions. Bottom: momentum of an individual neutral pion before and after final state interactions.

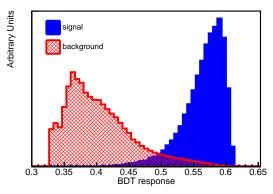


Fig. 35 Boosted Decision Tree response for $n - \bar{n}$ oscillation for signal (blue) and background (red).

efficiency and background rejection are conservatively estimated to be 25%. A detailed evaluation of the uncertainties is in progress.

The free $n-\bar{n}$ oscillation lifetime, $\tau_{n-\bar{n}}$, and bounded $n-\bar{n}$ oscillation lifetime, $T_{n-\bar{n}}$, are related to each other through the intranuclear suppression factor R as

$$\tau_{n-\bar{n}}^2 = \frac{T_{n-\bar{n}}}{R} \ . \tag{30}$$

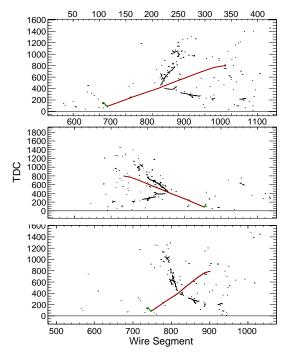


Fig. 36 Event display for an $n-\bar{n}$ signal event, $n\bar{n}\to n\pi^0\pi^0\pi^0\pi^+\pi^-$. The vertical axis is TDC value, and the horizontal axis is wire number. The bottom view is induction plane one, the middle is induction plane two, and the top is the collection plane. Hits associated with the back-to-back tracks of the charged pions are shown in red. The remaining hits are from the showers from the neutral pions, neutron scatters, and low-energy de-excitation gammas.

The suppression factor R varies for different nuclei. This suppression factor was calculated for $^{16}\mathrm{O}$ and $^{56}\mathrm{Fe}$ [271]. The R for $^{56}\mathrm{Fe}$, $0.666 \times 10^{23}\,\mathrm{s}^{-1}$, is used in this analysis for $^{40}\mathrm{Ar}$ nuclei. More recent work [270] gives a value of R for $^{40}\mathrm{Ar}$ of $0.56 \times 10^{23}\,\mathrm{s}^{-1}$, which will be applied in future analyses.

The best bound neutron lifetime limit is achieved using a signal efficiency of 8.0% at the background rejection probability of 99.98%, which corresponds to approximately 23 atmospheric neutrino background events for a 400 kt \cdot year exposure. The 90% CL limit of a bound neutron lifetime is 6.45×10^{32} years for a 400 kt \cdot year exposure. The corresponding limit for the oscillation time of free neutrons is calculated to be $5.53\times10^8\,\mathrm{s}$. This is approximately an improvement by a factor of two from the current best limit, which comes from Super–Kamiokande [255].

10 Other BSM Physics Opportunities

10.1 BSM Constraints with Tau Neutrino Appearance

With only 19 ν_{τ} -CC and $\bar{\nu}_{\tau}$ -CC candidates detected with high purity, we have less direct experimental

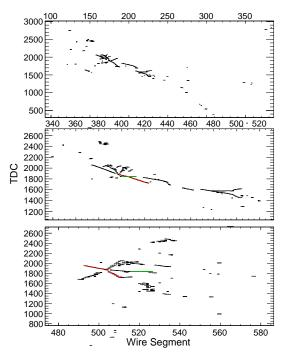


Fig. 37 Event display for a NC DIS interaction initiated by an atmospheric neutrino. The vertical axis is TDC value, and the horizontal axis is wire number. The bottom view is induction plane one, the middle is induction plane two, and the top is the collection plane. This event mimics the $n-\bar{n}$ signal topology by having multi-particle production and electromagnetic showers.

knowledge of tau neutrinos than of any other SM particle. Of these, nine ν_{τ} -CC and $\bar{\nu}_{\tau}$ -CC candidate events with a background of 1.5 events, observed by the DONuT experiment [272, 273], were directly produced though D_S meson decays. The remaining 10 ν_{τ} -CC candidate events with an estimated background of two events, observed by the OPERA experiment [274, 275], were produced through the oscillation of a muon neutrino beam. From this sample, a 20% measurement of Δm_{32}^2 was performed under the assumption that $\sin^2 2\theta_{23} = 1$. The Super–Kamiokande and IceCube experiments developed methods to statistically separate samples of ν_{τ} -CC and $\bar{\nu}_{\tau}$ -CC events in atmospheric neutrinos to exclude the no-tau-neutrino appearance hypothesis at the 4.6σ level and 3.2σ level respectively [276–278], but limitations of Cherenkov detectors constrain the ability to select a high-purity sample and perform precision measurements.

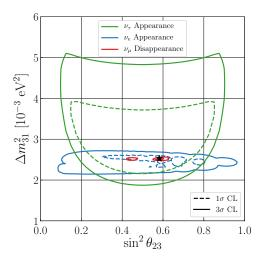
The DUNE experiment has the possibility of significantly improving the experimental situation [279]. Tauneutrino appearance can potentially improve the discovery potential for sterile neutrinos, NC NSI, and non-unitarity. This channel could also be used as a probe of secret couplings of neutrinos to new light bosons [280]. For model independence, the first goal should be mea-

suring the atmospheric oscillation parameters in the ν_{τ} appearance channel and checking the consistency of this measurement with those performed using the ν_{μ} disappearance channel. A truth-level study of ν_{τ} selection in atmospheric neutrinos in a large, underground LArTPC detector suggested that ν_{τ} -CC interactions with hadronically decaying τ -leptons, which make up 65% of total τ -lepton decays [136], can be selected with high purity [281]. This analysis suggests that it may be possible to select up to 30% of ν_{τ} -CC events with hadronically decaying τ -leptons with minimal neutralcurrent background. Under these assumptions, we expect to select $\sim 25 \nu_{\tau}$ -CC candidates per year using the CPV optimized beam. The physics reach of this sample has been studied in Ref. [282] and [283]. As shown in Fig. 38 (top), this sample is sufficient to simultaneously constrain Δm_{31}^2 and $\sin^2 2\theta_{23}$. Independent measurements of Δm_{31}^2 and $\sin^2 2\theta_{23}$ in the ν_e appearance, ν_{μ} disappearance, and ν_{τ} appearance channels should allow DUNE to constrain $|U_{e3}|^2 + |U_{\mu 3}|^2 + |U_{\tau 3}|^2$ to 6% [282], a significant improvement over current constraints [50].

However, all of the events in the beam sample occur at energies higher than the first oscillation maximum due to kinematic constraints. Only seeing the tail of the oscillation maximum creates a partial degeneracy between the measurement of Δm_{31}^2 and $\sin^2 2\theta_{23}$. Atmospheric neutrinos, due to sampling a much larger L/E range, allow for measuring both above and below the first oscillation maximum with ν_{τ} appearance. Although we only expect to select $\sim 70 \nu_{\tau}$ -CC and $\bar{\nu}_{\tau}$ -CC candidates in 350 kt · year in the atmospheric sample, as shown in Fig. 38 (bottom), a direct measurement of the oscillation maximum breaks the degeneracy seen in the beam sample. The complementary shapes of the beam and atmospheric constraints combine to reduce the uncertainty on $\sin^2 \theta_{23}$, directly leading to improved unitarity constraints. Finally, a high-energy beam option optimized for ν_{τ} appearance should produce ~150 selected ν_{τ} -CC candidates in one year [3]. These higher energy events are further in the tail of the first oscillation maximum, but they will permit a simultaneous measurement of the ν_{τ} cross section. When analyzed within the non-unitarity framework described in Section 4, the high-energy beam significantly improves constraints on the parameter α_{33} due to increased matter effects [282].

10.2 Large Extra-Dimensions

DUNE can search for or constrain the size of large extra-dimensions (LED) by looking for distortions of the oscillation pattern predicted by the three-flavor



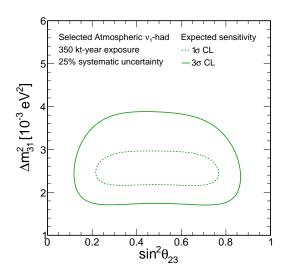


Fig. 38 The 1σ (dashed) and 3σ (solid) expected sensitivity for measuring Δm_{31}^2 and $\sin^2\theta_{23}$ using a variety of samples. Top: The expected sensitivity for seven years of beam data collection, assuming 3.5 years each in neutrino and antineutrino modes, measured independently using ν_e appearance (blue), ν_μ disappearance (red), and ν_τ appearance (green). Adapted from Ref. [282]. Bottom: The expected sensitivity for the ν_τ appearance channel using 350 kt·year of atmospheric exposure.

paradigm. These distortions arise through mixing between the right-handed neutrino Kaluza-Klein modes, which propagate in the compactified extra dimensions, and the active neutrinos, which exist only in the four-dimensional brane [284–286]. Such distortions are determined by two parameters in the model, specifically R, the radius of the circle where the extra-dimension is compactified, and m_0 , defined as the lightest active neutrino mass (m_1 for normal mass ordering, and m_3 for inverted mass ordering). Searching for these distortions in, for instance, the ν_{μ} CC disappearance spec-

trum, should provide significantly enhanced sensitivity over existing results from the MINOS/MINOS+ experiment [287].

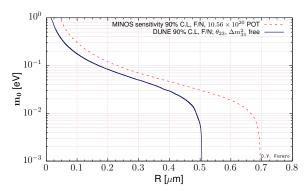


Fig. 39 Sensitivity to the LED model in Ref. [284–286] through its impact on the neutrino oscillations expected at DUNE. For comparison, the MINOS sensitivity [287] is also shown.

Figure 39 shows a comparison between the DUNE and MINOS [287] sensitivities to LED at 90% CL for 2 d.o.f represented by the solid and dashed lines, respectively. In the case of DUNE, an exposure of 300 kt · MW · year was assumed and spectral information from the four oscillation channels, (anti)neutrino appearance and disappearance, were included in the analysis. The muon (anti)neutrino fluxes, cross sections for the neutrino interactions in argon, detector energy resolutions, efficiencies and systematical errors were taken into account by the use of GLoBES files prepared for the DUNE LBL studies. In the analysis, we assumed DUNE simulated data as compatible with the standard three neutrino hypothesis (which corresponds to the limit $R \to 0$) and we have tested the LED model. The solar parameters were kept fixed, and also the reactor mixing angle, while the atmospheric parameters were allowed to float free. In general, DUNE improves over the MINOS sensitivity for all values of m_0 and this is more noticeable for $m_0 \sim 10^{-3}$ eV, where the most conservative sensitivity limit to R is obtained.

10.3 Heavy Neutral Leptons

The high intensity of the LBNF neutrino beam and the production of charm and bottom mesons in the beam enables DUNE to search for a wide variety of lightweight long-lived, exotic particles, by looking for topologies of rare event interactions and decays in the fiducial volume of the DUNE ND. These particles include weakly interacting heavy neutral leptons (HNLs), such as right-handed partners of the active neutrinos, light super-symmetric particles, or vector, scalar,

and/or axion portals to a Hidden Sector containing new interactions and new particles. Assuming these heavy neutral leptons are the lighter particles of their hidden sector, they will only decay into SM particles. The parameter space explored by the DUNE ND extends into the cosmologically relevant region complementary to the LHC heavy-mass dark-matter searches through missing energy and mono-jets.

Thanks to small mixing angles, the particles can be stable enough to travel from the baseline to the detector and decay inside the active region. It is worth noting that, differently from a light neutrino beam, an HNL beam is not polarised, due to their large mass. The correct description of the helicity components in the beam is important for predicting the angular distributions of HNL decays, as they might depend on the initial helicity state. More specifically, there is a different phenomenology if the decaying HNL is a Majorana or a Dirac fermion [288,289]. Typical decay channels are two-body decays into a charged lepton and a pseudoscalar meson, or a vector meson if the mass allows it, two-body decays into neutral mesons, and three-body leptonic decays.

A recent study illustrates the potential sensitivity for HNLs searches with the DUNE Near Detector [289]. The sensitivity for HNL particles with masses in the range of 10 MeV to 2 GeV, from decays of mesons produced in the proton beam dump that produces the pions for the neutrino beam production, was studied. The production of D_s mesons leads to access to high mass HNL production. The dominant HNL decay modes to SM particles have been included, and basic detector constraints as well as the dominant background process have been taking into account.

The experimental signature for these decays is a decay-in-flight event with no interaction vertex, typical of neutrino—nucleon scattering, and a rather forward direction with respect to the beam. The main background to this search comes from SM neutrino—nucleon scattering events in which the hadronic activity at the vertex is below threshold. Charged-current quasi-elastic events with pion emission from resonances are background to the semi-leptonic decay channels, whereas mis-identification of long pion tracks into muons can constitute a background to three-body leptonic decays. Neutral pions are often emitted in neutrino scattering events and can be a challenge for decays into neutral meson or channels with electrons in the final state.

We report in Fig. 40 the physics reach of the DUNE ND in its current configuration without backgrounds and for a Majorana and a Dirac HNL. The sensitivity was estimated assuming a total of 1.32×10^{22} POT, i.e., for a running scenario with 6 years with a 80 GeV pro-

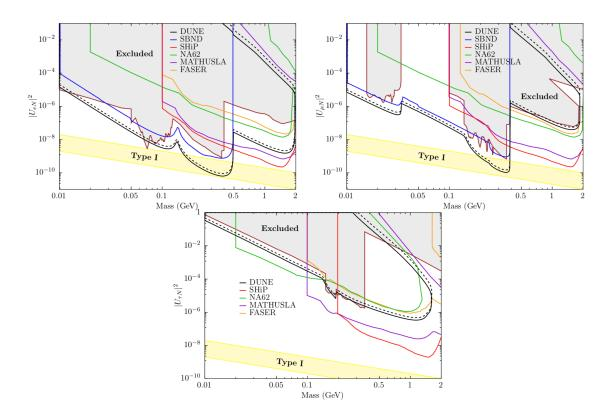


Fig. 40 The 90 % CL sensitivity regions for dominant mixings $|U_{eN}|^2$ (top left), $|U_{\mu N}|^2$ (top right), and $|U_{\tau N}|^2$ (bottom) are presented for DUNE ND (black) [289]. The regions are a combination of the sensitivity to HNL decay channels with good detection prospects. These are $N \to \nu e e$, $\nu e \mu$, $\nu \mu \mu$, $\nu \pi^0$, $e \pi$, and $\mu \pi$. The study is performed for Majorana neutrinos (solid) and Dirac neutrinos (dashed), assuming no background. The region excluded by experimental constraints (grey/brown) is obtained by combining the results from PS191 [290, 291], peak searches [292–296], CHARM [297], NuTeV [298], DELPHI [299], and T2K [300]. The sensitivity for DUNE ND is compared to the predictions of future experiments, SBN [301] (blue), SHiP [302] (red), NA62 [303] (green), MATHUSLA [304] (purple), and the Phase II of FASER [305]. For reference, a band corresponding to the contribution light neutrino masses between 20 meV and 200 meV in a single generation see-saw type I model is shown (yellow). Larger values of the mixing angles are allowed if an extension to see-saw models is invoked, for instance, in an inverse or extended see-saw scheme.

ton beam of 1.2 MW, followed by six years of a beam with 2.4 MW, but using only the neutrino mode configuration, which corresponds to half of the total runtime. As a result, HNLs with masses up to 2 GeV can be searched for in all flavor-mixing channels.

The results show that DUNE will have an improved sensitivity to small values of the mixing parameters $|U_{\alpha N}|^2$, where $\alpha=e,\,\mu,\,\tau$, compared to the presently available experimental limits on mixing of HNLs with the three lepton flavors. At 90% CL sensitivity, DUNE can probe mixing parameters as low as $10^{-9}-10^{-10}$ in the mass range of 300-500 MeV, for mixing with the electron or muon neutrino flavors. In the region above 500 MeV the sensitivity is reduced to 10^{-8} for eN mixing and 10^{-7} for μN mixing. The τN mixing sensitivity is weaker but still covering a new unexplored regime. A large fraction of the covered parameter space for all

neutrino flavors falls in the region that is relevant for explaining the baryon asymmetry in the universe.

Studies are ongoing with full detector simulations to validate these encouraging results.

10.4 Dark Matter Annihilation in the Sun

DUNE's large FD LArTPC modules provide an excellent setting to conduct searches for neutrinos arising from DM annihilation in the core of the sun. These would typically result in a high-energy neutrino signal almost always accompanied by a low-energy neutrino component, which has its origin in a hadronic cascade that develops in the dense solar medium and produces large numbers of light long-lived mesons, such as π^+ and K^+ that then stop and decay at rest. The decay of each π^+ and K^+ will produce monoenergetic neutri-

nos with an energy 30 MeV or 236 MeV, respectively. The 236 MeV flux can be measured with the DUNE FD, thanks to its excellent energy resolution, and importantly, will benefit from directional information. By selecting neutrinos arriving from the direction of the sun, large reduction in backgrounds can be achieved. This directional resolution for sub-GeV neutrinos will enable DUNE to be competitive with experiments with even larger fiducial masses, but less precise angular information, such as Hyper-K [306].

11 Conclusions and Outlook

DUNE will be a powerful discovery tool for a variety of physics topics under very active exploration today, from the potential discovery of new particles beyond those predicted in the SM, to precision neutrino measurements that may uncover deviations from the present three-flavor mixing paradigm and unveil new interactions and symmetries. The ND alone will offer excellent opportunities to search for light DM and to measure rare processes such as neutrino trident interactions. Besides enabling its potential to place leading constraints on deviations from the three-flavor oscillation paradigm, such as light sterile neutrinos and nonstandard interactions, DUNE's massive high-resolution FD will probe the possible existence of baryon number violating processes and BDM. The flexibility of the LBNF beamline opens prospects for high-energy beam running, providing access to probing and measuring tau neutrino physics with unprecedented precision. Through the ample potential for BSM physics, DUNE offers an opportunity for strong collaboration between theorists and experimentalists and will provide significant opportunities for breakthrough discoveries in the coming decades.

Acknowledgements This document was prepared by the DUNE collaboration using the resources of the Fermi National Accelerator Laboratory (Fermilab), a U.S. Department of Energy, Office of Science, HEP User Facility. Fermilab is managed by Fermi Research Alliance, LLC (FRA), acting under Contract No. DE-AC02-07CH11359. This work was supported by CNPq, FAPERJ, FAPEG and FAPESP, Brazil; CFI, IPP and NSERC, Canada; CERN; MŠMT, Czech Republic; ERDF, H2020-EU and MSCA, European Union; CNRS/IN2P3 and CEA, France; INFN, Italy; FCT, Portugal; NRF, South Korea; CAM, Fundación "La Caixa" and MICINN, Spain; SERI and SNSF, Switzerland; TÜBİTAK, Turkey; The Royal Society and UKRI/STFC, United Kingdom; DOE and NSF, United States of America.

References

1. DUNE Collaboration, B. Abi et al., "Deep

- Underground Neutrino Experiment (DUNE), Far Detector Technical Design Report, Volume II DUNE Physics," arXiv:2002.03005 [hep-ex].
- DUNE Collaboration, R. Acciarri et al., "Long-Baseline Neutrino Facility (LBNF) and Deep Underground Neutrino Experiment (DUNE)," arXiv:1601.05471 [physics.ins-det].
- DUNE Collaboration, R. Acciarri et al., "Long-Baseline Neutrino Facility (LBNF) and Deep Underground Neutrino Experiment (DUNE)," arXiv:1512.06148 [physics.ins-det].
- DUNE Collaboration, R. Acciarri et al., "Long-Baseline Neutrino Facility (LBNF) and Deep Underground Neutrino Experiment (DUNE)," arXiv:1601.02984 [physics.ins-det].
- DUNE Collaboration, B. Abi et al., "Deep Underground Neutrino Experiment (DUNE), Far Detector Technical Design Report, Volume I Introduction to DUNE," arXiv:2002.02967 [physics.ins-det].
- MINERvA Collaboration, L. Aliaga et al., "Neutrino Flux Predictions for the NuMI Beam," Phys. Rev. D94 no. 9, (2016) 092005, arXiv:1607.00704 [hep-ex]. [Addendum: Phys. Rev.D95,no.3,039903(2017)].
- GEANT4 Collaboration, S. Agostinelli et al., "GEANT4: A Simulation toolkit," Nucl. Instrum. Meth. A 506 (2003) 250–303.
- J. Allison et al., "Geant4 developments and applications," IEEE Trans. Nucl. Sci. 53 (2006) 270.
- J. Allison et al., "Recent developments in Geant4," Nucl. Instrum. Meth. A835 (2016) 186–225.
- P. Huber, M. Lindner, and W. Winter, "Simulation of long-baseline neutrino oscillation experiments with GLoBES (General Long Baseline Experiment Simulator)," Comput. Phys. Commun. 167 (2005) 195, arXiv:hep-ph/0407333 [hep-ph].
- P. Huber, J. Kopp, M. Lindner, M. Rolinec, and W. Winter, "New features in the simulation of neutrino oscillation experiments with GLoBES 3.0: General Long Baseline Experiment Simulator," Comput. Phys. Commun. 177 (2007) 432–438, arXiv:hep-ph/0701187 [hep-ph].
- C. Andreopoulos et al., "The GENIE Neutrino Monte Carlo Generator," Nucl. Instrum. Meth. A614 (2010) 87-104, arXiv:0905.2517 [hep-ph].
- C. Andreopoulos, C. Barry, S. Dytman, H. Gallagher, T. Golan, R. Hatcher, G. Perdue, and J. Yarba, "The GENIE Neutrino Monte Carlo Generator: Physics and User Manual," arXiv:1510.05494 [hep-ph].
- DUNE Collaboration, T. Alion et al., "Experiment Simulation Configurations Used in DUNE CDR," arXiv:1606.09550 [physics.ins-det].
- M. Dentler, A. Hernández-Cabezudo, J. Kopp,
 P. A. N. Machado, M. Maltoni, I. Martinez-Soler, and
 T. Schwetz, "Updated Global Analysis of Neutrino
 Oscillations in the Presence of eV-Scale Sterile
 Neutrinos," JHEP 08 (2018) 010, arXiv:1803.10661
 [hep-ph].
- S. Gariazzo, C. Giunti, M. Laveder, and Y. F. Li, "Updated Global 3+1 Analysis of Short-BaseLine Neutrino Oscillations," *JHEP* 06 (2017) 135, arXiv:1703.00860 [hep-ph].
- H. Harari and M. Leurer, "Recommending a Standard Choice of Cabibbo Angles and KM Phases for Any Number of Generations," *Phys. Lett. B* 181 (1986) 123–128.

- J. Kopp, "Sterile neutrinos and non-standard neutrino interactions in GLoBES,". https://www.mpi-hd.mpg.de/ personalhomes/globes/tools/snu-1.0.pdf.
- J. R. Todd, Search for Sterile Neutrinos with MINOS and MINOS+. PhD thesis, Cincinnati U., 2018.
- 20. LSND Collaboration, A. A. Aguilar-Arevalo et al., "Evidence for neutrino oscillations from the observation of anti-neutrino(electron) appearance in a anti-neutrino(muon) beam," Phys. Rev. D64 (2001) 112007, arXiv:hep-ex/0104049 [hep-ex].
- R. N. Mohapatra and P. B. Pal, "Massive neutrinos in physics and astrophysics. Second edition," World Sci. Lect. Notes Phys. 60 (1998) 1–397. [World Sci. Lect. Notes Phys.72,1(2004)].
- J. W. F. Valle and J. C. Romao, Neutrinos in high energy and astroparticle physics. Physics textbook. Wiley-VCH, Weinheim, 2015. http://eu.wiley.com/ WileyCDA/WileyTitle/productCd-3527411976.html.
- M. Fukugita and T. Yanagida, Physics of neutrinos and applications to astrophysics. Berlin, Germany: Springer (2003) 593 p, 2003.
- M. Gell-Mann, P. Ramond, and R. Slansky, "Complex Spinors and Unified Theories," Conf. Proc. C790927 (1979) 315-321, arXiv:1306.4669 [hep-th].
- T. Yanagida, "HORIZONTAL SYMMETRY AND MASSES OF NEUTRINOS," Conf. Proc. C7902131 (1979) 95–99.
- R. N. Mohapatra and G. Senjanovic, "Neutrino Mass and Spontaneous Parity Violation," *Phys. Rev. Lett.* 44 (1980) 912.
- 27. J. Schechter and J. Valle, "Neutrino Masses in SU(2) x U(1) Theories," *Phys.Rev.* **D22** (1980) 2227.
- R. N. Mohapatra and J. W. F. Valle, "Neutrino Mass and Baryon Number Nonconservation in Superstring Models," *Phys. Rev.* D34 (1986) 1642.
- F. J. Escrihuela, D. V. Forero, O. G. Miranda,
 M. Tortola, and J. W. F. Valle, "On the description of non-unitary neutrino mixing," *Phys. Rev.* D92 no. 5, (2015) 053009, arXiv:1503.08879 [hep-ph].
- 30. Z.-z. Xing, "Correlation between the Charged Current Interactions of Light and Heavy Majorana Neutrinos," *Phys. Lett.* **B660** (2008) 515–521, arXiv:0709.2220 [hep-ph].
- 31. Z.-z. Xing, "A full parametrization of the 6 X 6 flavor mixing matrix in the presence of three light or heavy sterile neutrinos," *Phys. Rev.* D85 (2012) 013008, arXiv:1110.0083 [hep-ph].
- M. Blennow, P. Coloma, E. Fernandez-Martinez,
 J. Hernandez-Garcia, and J. Lopez-Pavon,
 "Non-Unitarity, sterile neutrinos, and Non-Standard neutrino Interactions," *JHEP* 04 (2017) 153,
 arXiv:1609.08637 [hep-ph].
- R. E. Shrock, "New Tests For, and Bounds On, Neutrino Masses and Lepton Mixing," Phys. Lett. B96 (1980) 159–164.
- 34. R. E. Shrock, "General Theory of Weak Leptonic and Semileptonic Decays. 1. Leptonic Pseudoscalar Meson Decays, with Associated Tests For, and Bounds on, Neutrino Masses and Lepton Mixing," Phys. Rev. D24 (1981) 1232.
- R. E. Shrock, "General Theory of Weak Processes Involving Neutrinos. 2. Pure Leptonic Decays," Phys. Rev. D24 (1981) 1275.
- P. Langacker and D. London, "Mixing Between Ordinary and Exotic Fermions," Phys. Rev. D38 (1988) 886.

- 37. S. M. Bilenky and C. Giunti, "Seesaw type mixing and $\nu_{\mu} \rightarrow \nu_{\tau}$ oscillations," *Phys.Lett.* **B300** (1993) 137–140, arXiv:hep-ph/9211269 [hep-ph].
- E. Nardi, E. Roulet, and D. Tommasini, "Limits on neutrino mixing with new heavy particles," *Phys.Lett.* B327 (1994) 319–326, arXiv:hep-ph/9402224 [hep-ph].
- 39. D. Tommasini, G. Barenboim, J. Bernabeu, and C. Jarlskog, "Nondecoupling of heavy neutrinos and lepton flavor violation," *Nucl.Phys.* **B444** (1995) 451–467, arXiv:hep-ph/9503228 [hep-ph].
- S. Antusch, C. Biggio, E. Fernandez-Martinez,
 M. Gavela, and J. Lopez-Pavon, "Unitarity of the Leptonic Mixing Matrix," *JHEP* 0610 (2006) 084, arXiv:hep-ph/0607020 [hep-ph].
- E. Fernandez-Martinez, M. B. Gavela, J. Lopez-Pavon, and O. Yasuda, "CP-violation from non-unitary leptonic mixing," *Phys. Lett.* B649 (2007) 427–435, arXiv:hep-ph/0703098.
- S. Antusch, J. P. Baumann, and
 E. Fernandez-Martinez, "Non-Standard Neutrino Interactions with Matter from Physics Beyond the Standard Model," *Nucl. Phys.* B810 (2009) 369–388, arXiv:0807.1003 [hep-ph].
- 43. C. Biggio, "The Contribution of fermionic seesaws to the anomalous magnetic moment of leptons," *Phys. Lett.* **B668** (2008) 378–384, arXiv:0806.2558 [hep-ph].
- S. Antusch, M. Blennow, E. Fernandez-Martinez, and J. Lopez-Pavon, "Probing non-unitary mixing and CP-violation at a Neutrino Factory," *Phys. Rev.* D80 (2009) 033002, arXiv:0903.3986 [hep-ph].
- D. V. Forero, S. Morisi, M. Tortola, and J. W. F. Valle, "Lepton flavor violation and non-unitary lepton mixing in low-scale type-I seesaw," *JHEP* 09 (2011) 142, arXiv:1107.6009 [hep-ph].
- R. Alonso, M. Dhen, M. Gavela, and T. Hambye, "Muon conversion to electron in nuclei in type-I seesaw models," *JHEP* 1301 (2013) 118, arXiv:1209.2679 [hep-ph].
- S. Antusch and O. Fischer, "Non-unitarity of the leptonic mixing matrix: Present bounds and future sensitivities," *JHEP* 1410 (2014) 94, arXiv:1407.6607 [hep-ph].
- 48. A. Abada and T. Toma, "Electric Dipole Moments of Charged Leptons with Sterile Fermions," *JHEP* **02** (2016) 174, arXiv:1511.03265 [hep-ph].
- E. Fernandez-Martinez, J. Hernandez-Garcia, J. Lopez-Pavon, and M. Lucente, "Loop level constraints on Seesaw neutrino mixing," *JHEP* 10 (2015) 130, arXiv:1508.03051 [hep-ph].
- S. Parke and M. Ross-Lonergan, "Unitarity and the Three Flavour Neutrino Mixing Matrix," arXiv:1508.05095 [hep-ph].
- O. G. Miranda, M. Tortola, and J. W. F. Valle, "New ambiguity in probing CP violation in neutrino oscillations," *Phys. Rev. Lett.* 117 no. 6, (2016) 061804, arXiv:1604.05690 [hep-ph].
- C. S. Fong, H. Minakata, and H. Nunokawa, "A framework for testing leptonic unitarity by neutrino oscillation experiments," *JHEP* 02 (2017) 114, arXiv:1609.08623 [hep-ph].
- 53. F. J. Escrihuela, D. V. Forero, O. G. Miranda, M. Tortola, and J. W. F. Valle, "Probing CP violation with non-unitary mixing in long-baseline neutrino oscillation experiments: DUNE as a case study," New J. Phys. 19 no. 9, (2017) 093005, arXiv:1612.07377 [hep-ph].

- 54. E. Fernandez-Martinez, J. Hernandez-Garcia, and J. Lopez-Pavon, "Global constraints on heavy neutrino mixing," *JHEP* 08 (2016) 033, arXiv:1605.08774 [hep-ph].
- 55. M. Blennow and E. Fernandez-Martinez, "Neutrino oscillation parameter sampling with MonteCUBES," Comput. Phys. Commun. 181 (2010) 227-231, arXiv:0903.3985 [hep-ph]. http://wwwth.mpp.mpg.de/members/blennow/montecubes/.
- Y. Farzan and M. Tortola, "Neutrino oscillations and Non-Standard Interactions," Front. in Phys. 6 (2018) 10, arXiv:1710.09360 [hep-ph].
- 57. M. Masud, A. Chatterjee, and P. Mehta, "Probing CP violation signal at DUNE in presence of non-standard neutrino interactions," J. Phys. G43 no. 9, (2016) 095005, arXiv:1510.08261 [hep-ph].
- 58. M. Masud and P. Mehta, "Nonstandard interactions spoiling the CP violation sensitivity at DUNE and other long baseline experiments," *Phys. Rev.* D94 (2016) 013014, arXiv:1603.01380 [hep-ph].
- 59. M. Masud and P. Mehta, "Nonstandard interactions and resolving the ordering of neutrino masses at DUNE and other long baseline experiments," *Phys. Rev.* **D94** no. 5, (2016) 053007, arXiv:1606.05662 [hep-ph].
- 60. F. Capozzi, S. S. Chatterjee, and A. Palazzo, "Neutrino mass ordering obscured by non-standard interactions," arXiv:1908.06992 [hep-ph].
- 61. S. K. Agarwalla, S. S. Chatterjee, and A. Palazzo, "Degeneracy between θ_{23} octant and neutrino non-standard interactions at DUNE," arXiv:1607.01745 [hep-ph].
- A. de Gouvea and K. J. Kelly, "Non-standard Neutrino Interactions at DUNE," Nucl. Phys. B908 (2016) 318-335, arXiv:1511.05562 [hep-ph].
- 63. P. Coloma, "Non-Standard Interactions in propagation at the Deep Underground Neutrino Experiment," JHEP 03 (2016) 016, arXiv:1511.06357 [hep-ph].
- 64. T. Ohlsson, "Status of non-standard neutrino interactions," Rept. Prog. Phys. 76 (2013) 044201, arXiv:1209.2710 [hep-ph].
- O. G. Miranda and H. Nunokawa, "Non standard neutrino interactions: current status and future prospects," New J. Phys. 17 no. 9, (2015) 095002, arXiv:1505.06254 [hep-ph].
- 66. M. Blennow, S. Choubey, T. Ohlsson, D. Pramanik, and S. K. Raut, "A combined study of source, detector and matter non-standard neutrino interactions at DUNE," *JHEP* 08 (2016) 090, arXiv:1606.08851 [hep-ph].
- 67. P. Bakhti, A. N. Khan, and W. Wang, "Sensitivities to charged-current nonstandard neutrino interactions at DUNE," J. Phys. G44 no. 12, (2017) 125001, arXiv:1607.00065 [hep-ph].
- S. Mikheev and A. Y. Smirnov, "Resonance Amplification of Oscillations in Matter and Spectroscopy of Solar Neutrinos," Sov. J. Nucl. Phys. 42 (1985) 913–917.
- L. Wolfenstein, "Neutrino Oscillations in Matter," Phys. Rev. D17 (1978) 2369–2374.
- M. Guzzo, A. Masiero, and S. Petcov, "On the MSW effect with massless neutrinos and no mixing in the vacuum," *Phys. Lett. B* 260 (1991) 154–160.
- M. Guzzo and S. Petcov, "On the matter enhanced transitions of solar neutrinos in the absence of neutrino mixing in vacuum," Phys. Lett. B 271 (1991) 172–178.
- E. Roulet, "MSW effect with flavor changing neutrino interactions," *Phys.Rev.* D44 (1991) 935–938.

- J. Valle, "Resonant Oscillations of Massless Neutrinos in Matter," Phys. Lett. B199 (1987) 432.
- Particle Data Group Collaboration, K. A. Olive et al., "Review of Particle Physics," Chin. Phys. C 38 (2014) 090001.
- 75. S. Davidson, C. Peña Garay, N. Rius, and A. Santamaria, "Present and future bounds on nonstandard neutrino interactions," *JHEP* **0303** (2003) 011, arXiv:hep-ph/0302093 [hep-ph].
- M. Gonzalez-Garcia and M. Maltoni, "Phenomenology with Massive Neutrinos," *Phys.Rept.* 460 (2008) 1–129, arXiv:0704.1800 [hep-ph].
- 77. C. Biggio, M. Blennow, and E. Fernandez-Martinez, "General bounds on non-standard neutrino interactions," *JHEP* **0908** (2009) 090, arXiv:0907.0097 [hep-ph].
- 78. **LBNE** Collaboration, C. Adams *et al.*, "The Long-Baseline Neutrino Experiment: Exploring Fundamental Symmetries of the Universe." arXiv:1307.7335 [hep-ex], 2013.
- M. C. Gonzalez-Garcia and M. Maltoni, "Determination of matter potential from global analysis of neutrino oscillation data," *JHEP* 09 (2013) 152, arXiv:1307.3092 [hep-ph].
- I. Esteban, M. C. Gonzalez-Garcia, M. Maltoni,
 I. Martinez-Soler, and J. Salvado, "Updated Constraints on Non-Standard Interactions from Global Analysis of Oscillation Data," *JHEP* 08 (2018) 180, arXiv:1805.04530 [hep-ph].
- 81. B. Roe, "Matter density versus distance for the neutrino beam from Fermilab to Lead, South Dakota, and comparison of oscillations with variable and constant density," *Phys. Rev.* D95 no. 11, (2017) 113004, arXiv:1707.02322 [hep-ex].
- 82. K. J. Kelly and S. J. Parke, "Matter Density Profile Shape Effects at DUNE," Phys. Rev. **D98** no. 1, (2018) 015025, arXiv:1802.06784 [hep-ph].
- 83. A. M. Dziewonski and D. L. Anderson, "Preliminary reference earth model," *Phys. Earth Planet. Interiors* **25** (1981) 297–356.
- 84. F. Stacey, Physics of the earth. Wiley, 2nd ed. ed., 1977.
- W. Shen and M. H. Ritzwoller, "Crustal and uppermost mantle structure beneath the United States," J. Geophys. Res.: Solid Earth 121 (2016) 4306.
- 86. A. Chatterjee, F. Kamiya, C. A. Moura, and J. Yu, "Impact of Matter Density Profile Shape on Non-Standard Interactions at DUNE," arXiv:1809.09313 [hep-ph].
- 87. J. Rout, M. Masud, and P. Mehta, "Can we probe intrinsic CP and T violations and nonunitarity at long baseline accelerator experiments?," *Phys. Rev.* **D95** no. 7, (2017) 075035, arXiv:1702.02163 [hep-ph].
- 88. M. Masud, M. Bishai, and P. Mehta, "Extricating New Physics Scenarios at DUNE with Higher Energy Beams," Sci. Rep. 9 no. 1, (2019) 352, arXiv:1704.08650 [hep-ph].
- 89. R. F. Streater and A. S. Wightman, *PCT*, spin and statistics, and all that. 1989.
- 90. G. Barenboim and J. D. Lykken, "A Model of CPT violation for neutrinos," *Phys. Lett.* **B554** (2003) 73–80, arXiv:hep-ph/0210411 [hep-ph].
- V. A. Kostelecký and M. Mewes, "Lorentz and CPT violation in neutrinos," *Phys.Rev.* D69 (2004) 016005, arXiv:hep-ph/0309025 [hep-ph].
- 92. J. S. Diaz, V. A. Kostelecký, and M. Mewes, "Perturbative Lorentz and CPT violation for neutrino and antineutrino oscillations," *Phys.Rev.* **D80** (2009) 076007, arXiv:0908.1401 [hep-ph].

- A. Kostelecký and M. Mewes, "Neutrinos with Lorentz-violating operators of arbitrary dimension," Phys. Rev. D85 (2012) 096005, arXiv:1112.6395 [hep-ph].
- 94. G. Barenboim, C. A. Ternes, and M. Tórtola, "Neutrinos, DUNE and the world best bound on CPT invariance," *Phys. Lett.* B780 (2018) 631–637, arXiv:1712.01714 [hep-ph].
- 95. G. Barenboim, C. A. Ternes, and M. Tórtola, "New physics vs new paradigms: distinguishing CPT violation from NSI," Eur. Phys. J. C79 no. 5, (2019) 390, arXiv:1804.05842 [hep-ph].
- 96. G. Barenboim, M. Masud, C. A. Ternes, and M. Tórtola, "Exploring the intrinsic Lorentz-violating parameters at DUNE," *Phys. Lett.* B788 (2019) 308-315, arXiv:1805.11094 [hep-ph].
- 97. B. Schwingenheuer et al., "CPT tests in the neutral kaon system," Phys. Rev. Lett. 74 (1995) 4376–4379.
- 98. G. Barenboim and J. Salvado, "Cosmology and CPT violating neutrinos," Eur. Phys. J. C77 no. 11, (2017) 766, arXiv:1707.08155 [hep-ph].
- P. F. de Salas, D. V. Forero, C. A. Ternes, M. Tórtola, and J. W. F. Valle, "Status of neutrino oscillations 2018: 3σ hint for normal mass ordering and improved CP sensitivity," Phys. Lett. B782 (2018) 633–640, arXiv:1708.01186 [hep-ph].
- 100. Super-Kamiokande Collaboration, K. Abe et al., "Atmospheric neutrino oscillation analysis with external constraints in Super-Kamiokande I-IV," arXiv:1710.09126 [hep-ex].
- 101. IceCube Collaboration, M. G. Aartsen et al., "Determining neutrino oscillation parameters from atmospheric muon neutrino disappearance with three years of IceCube DeepCore data," Phys. Rev. D91 no. 7, (2015) 072004, arXiv:1410.7227 [hep-ex].
- 102. IceCube Collaboration, M. G. Aartsen et al.,
 "Measurement of Atmospheric Neutrino Oscillations at 6-56 GeV with IceCube DeepCore," Phys. Rev. Lett.
 120 no. 7, (2018) 071801, arXiv:1707.07081 [hep-ex].
- 103. ANTARES Collaboration, S. Adrian-Martinez et al., "Measurement of Atmospheric Neutrino Oscillations with the ANTARES Neutrino Telescope," Phys. Lett. B714 (2012) 224-230, arXiv:1206.0645 [hep-ex].
- 104. B. Cleveland, T. Daily, J. Davis, Raymond, J. R. Distel, K. Lande, et al., "Measurement of the solar electron neutrino flux with the Homestake chlorine detector," Astrophys. J. 496 (1998) 505–526.
- 105. F. Kaether, W. Hampel, G. Heusser, J. Kiko, and T. Kirsten, "Reanalysis of the GALLEX solar neutrino flux and source experiments," *Phys. Lett.* B685 (2010) 47–54, arXiv:1001.2731 [hep-ex].
- 106. SAGE Collaboration, J. N. Abdurashitov et al., "Measurement of the solar neutrino capture rate with gallium metal. III: Results for the 2002–2007 data-taking period," Phys. Rev. C80 (2009) 015807, arXiv:0901.2200 [nucl-ex].
- 107. Super-Kamiokande Collaboration, J. Hosaka et al., "Solar neutrino measurements in Super-Kamiokande-I," Phys. Rev. D73 (2006) 112001, arXiv:hep-ex/0508053 [hep-ex].
- 108. Super-Kamiokande Collaboration, J. P. Cravens et al., "Solar neutrino measurements in Super-Kamiokande-II," Phys. Rev. D78 (2008) 032002, arXiv:0803.4312 [hep-ex].
- 109. **Super-Kamiokande** Collaboration, K. Abe *et al.*, "Solar neutrino results in Super-Kamiokande-III,"

- Phys. Rev. **D83** (2011) 052010, arXiv:1010.0118 [hep-ex].
- 110. Y. Nakano, "PhD Thesis, University of Tokyo." http://www-sk.icrr.u-tokyo.ac.jp/sk/_pdf/articles/ 2016/doc_thesis_naknao.pdf, 2016.
- 111. SNO Collaboration, B. Aharmim et al., "An Independent Measurement of the Total Active B-8 Solar Neutrino Flux Using an Array of He-3 Proportional Counters at the Sudbury Neutrino Observatory," Phys. Rev. Lett. 101 (2008) 111301, arXiv:0806.0989 [nucl-ex].
- 112. SNO Collaboration, B. Aharmim et al., "Low Energy Threshold Analysis of the Phase I and Phase II Data Sets of the Sudbury Neutrino Observatory," Phys. Rev. C81 (2010) 055504, arXiv:0910.2984 [nucl-ex].
- 113. Borexino Collaboration, G. Bellini et al., "Final results of Borexino Phase-I on low energy solar neutrino spectroscopy," Phys. Rev. D89 no. 11, (2014) 112007, arXiv:1308.0443 [hep-ex].
- 114. **K2K** Collaboration, M. H. Ahn *et al.*, "Measurement of Neutrino Oscillation by the K2K Experiment," *Phys. Rev.* **D74** (2006) 072003, arXiv:hep-ex/0606032 [hep-ex].
- 115. MINOS Collaboration, P. Adamson et al., "Measurement of Neutrino and Antineutrino Oscillations Using Beam and Atmospheric Data in MINOS," Phys. Rev. Lett. 110 no. 25, (2013) 251801, arXiv:1304.6335 [hep-ex].
- 116. MINOS Collaboration, P. Adamson et al., "Combined analysis of ν_{μ} disappearance and $\nu_{\mu} \rightarrow \nu_{e}$ appearance in MINOS using accelerator and atmospheric neutrinos," *Phys. Rev. Lett.* 112 (2014) 191801, arXiv:1403.0867 [hep-ex].
- 117. T2K Collaboration, K. Abe et al., "Combined Analysis of Neutrino and Antineutrino Oscillations at T2K," Phys. Rev. Lett. 118 no. 15, (2017) 151801, arXiv:1701.00432 [hep-ex].
- 118. T2K Collaboration, K. Abe et al., "Updated T2K measurements of muon neutrino and antineutrino disappearance using 1.5×10²¹ protons on target," Phys. Rev. D96 no. 1, (2017) 011102, arXiv:1704.06409 [hep-ex].
- 119. NOvA Collaboration, P. Adamson et al., "Measurement of the neutrino mixing angle θ_{23} in NOvA," Phys. Rev. Lett. 118 no. 15, (2017) 151802, arXiv:1701.05891 [hep-ex].
- 120. NOvA Collaboration, P. Adamson et al., "Constraints on Oscillation Parameters from ν_e Appearance and ν_μ Disappearance in NOvA," Phys. Rev. Lett. 118 no. 23, (2017) 231801, arXiv:1703.03328 [hep-ex].
- 121. **KamLAND** Collaboration, A. Gando *et al.*, "Constraints on θ_{13} from A Three-Flavor Oscillation Analysis of Reactor Antineutrinos at KamLAND," *Phys.Rev.D* **83** (2011) 052002, arXiv:1009.4771 [hep-ex].
- 122. Daya Bay Collaboration, F. P. An et al., "Measurement of electron antineutrino oscillation based on 1230 days of operation of the Daya Bay experiment," Phys. Rev. D95 no. 7, (2017) 072006, arXiv:1610.04802 [hep-ex].
- 123. RENO Collaboration, J. H. Choi et al., "Observation of Energy and Baseline Dependent Reactor Antineutrino Disappearance in the RENO Experiment," Phys. Rev. Lett. 116 no. 21, (2016) 211801, arXiv:1511.05849 [hep-ex].
- 124. **Double Chooz** Collaboration, Y. Abe *et al.*, "Improved measurements of the neutrino mixing angle

- θ_{13} with the Double Chooz detector," *JHEP* **10** (2014) 086, arXiv:1406.7763 [hep-ex]. [Erratum: JHEP02,074(2015)].
- 125. D. Colladay and V. A. Kostelecký, "CPT Violation and the Standard Model," Phys. Rev. D55 (1997) 6760-6774, arXiv:hep-ph/9703464 [hep-ph].
- 126. V. A. Kostelecký and M. Mewes, "Lorentz and CPT violation in the neutrino sector," Phys.Rev. D70 (2004) 031902, arXiv:hep-ph/0308300 [hep-ph].
 127. V. A. Kostelecký and M. Mewes, "Lorentz violation
- 127. V. A. Kostelecký and M. Mewes, "Lorentz violation and short-baseline neutrino experiments," *Phys. Rev.* D70 (2004) 076002, arXiv:hep-ph/0406255 [hep-ph].
- 128. J. S. Díaz, A. Kostelecký, and R. Lehnert, "Relativity violations and beta decay," Phys. Rev. D88 no. 7, (2013) 071902, arXiv:1305.4636 [hep-ph].
- 129. J. S. Díaz, A. Kostelecky, and M. Mewes, "Testing Relativity with High-Energy Astrophysical Neutrinos," *Phys. Rev.* **D89** no. 4, (2014) 043005, arXiv:1308.6344 [astro-ph.HE].
- 130. IceCube Collaboration, R. Abbasi et al., "Search for a Lorentz-violating sidereal signal with atmospheric neutrinos in IceCube," Phys. Rev. D82 (2010) 112003, arXiv:1010.4096 [astro-ph.HE].
- 131. **Super-Kamiokande** Collaboration, K. Abe *et al.*, "Test of Lorentz invariance with atmospheric neutrinos," *Phys. Rev.* **D91** no. 5, (2015) 052003, arXiv:1410.4267 [hep-ex].
- 132. **IceCube** Collaboration, M. G. Aartsen *et al.*, "Neutrino Interferometry for High-Precision Tests of Lorentz Symmetry with IceCube," *Nature Phys.* **14** no. 9, (2018) 961–966, arXiv:1709.03434 [hep-ex].
- 133. V. A. Kostelecký and M. Mewes, "Signals for Lorentz violation in electrodynamics," Phys. Rev. D66 (2002) 056005, arXiv:hep-ph/0205211 [hep-ph].
- 134. M. Honda, M. Sajjad Athar, T. Kajita, K. Kasahara, and S. Midorikawa, "Atmospheric neutrino flux calculation using the NRLMSISE-00 atmospheric model," *Phys. Rev.* D92 no. 2, (2015) 023004, arXiv:1502.03916 [astro-ph.HE].
- J. Picone et al., "NRLMSISE-00 empirical model of the atmosphere: Statistical comparisons and scientific issues," J. Geophys. Res. 107 no. A12, (2002) SIA 15–1.
- 136. Particle Data Group Collaboration, M. Tanabashi et al., "Review of Particle Physics," Phys. Rev. D98 no. 3, (2018) 030001.
- W. Czyz, G. C. Sheppey, and J. D. Walecka, "Neutrino production of lepton pairs through the point four-fermion interaction," *Nuovo Cim.* 34 (1964) 404–435.
- J. Lovseth and M. Radomiski, "Kinematical distributions of neutrino-produced lepton triplets," Phys. Rev. D 3 (1971) 2686–2706.
- 139. K. Fujikawa, "The self-coupling of weak lepton currents in high-energy neutrino and muon reactions," Annals Phys. 68 (1971) 102–162.
- K. Koike, M. Konuma, K. Kurata, and K. Sugano, "Neutrino production of lepton pairs. 1. -," Prog. Theor. Phys. 46 (1971) 1150–1169.
- K. Koike, M. Konuma, K. Kurata, and K. Sugano, "Neutrino production of lepton pairs. 2.," Prog. Theor. Phys. 46 (1971) 1799–1804.
- 142. R. W. Brown, R. H. Hobbs, J. Smith, and N. Stanko, "Intermediate boson. iii. virtual-boson effects in neutrino trident production," *Phys. Rev. D* 6 (1972) 3273–3292.
- R. Belusevic and J. Smith, "W-Z Interference in Neutrino-Nucleus Scattering," Phys. Rev. D 37 (1988) 2419.

- 144. B. Zhou and J. F. Beacom, "Neutrino-nucleus cross sections for W-boson and trident production," *Phys. Rev. D* **101** no. 3, (2020) 036011, arXiv:1910.08090 [hep-ph].
- 145. B. Zhou and J. F. Beacom, "W-boson and trident production in TeV-PeV neutrino observatories," Phys. Rev. D 101 no. 3, (2020) 036010, arXiv:1910.10720 [hep-ph].
- CHARM-II Collaboration, D. Geiregat et al., "First observation of neutrino trident production," Phys. Lett. B245 (1990) 271–275.
- CCFR Collaboration, S. R. Mishra et al., "Neutrino tridents and W Z interference," Phys. Rev. Lett. 66 (1991) 3117–3120.
- 148. NuTeV Collaboration, T. Adams et al., "Evidence for diffractive charm production in muon-neutrino Fe and anti-muon-neutrino Fe scattering at the Tevatron," Phys. Rev. D 61 (2000) 092001, arXiv:hep-ex/9909041 [hep-ex].
- 149. W. Altmannshofer, S. Gori, J. Martín-Albo, A. Sousa, and M. Wallbank, "Neutrino tridents at DUNE," arXiv:1902.06765 [hep-ph].
- 150. P. Ballett, M. Hostert, S. Pascoli, Y. F. Perez-Gonzalez, Z. Tabrizi, and R. Zukanovich Funchal, "Neutrino Trident Scattering at Near Detectors," *JHEP* 01 (2019) 119, arXiv:1807.10973 [hep-ph].
- 151. P. Ballett, M. Hostert, S. Pascoli, Y. F. Perez-Gonzalez, Z. Tabrizi, and R. Zukanovich Funchal, "Z's in neutrino scattering at DUNE," Phys. Rev. D 100 no. 5, (2019) 055012, arXiv:1902.08579 [hep-ph].
- 152. W. Altmannshofer, S. Gori, M. Pospelov, and I. Yavin, "Neutrino Trident Production: A Powerful Probe of New Physics with Neutrino Beams," *Phys. Rev. Lett.* 113 (2014) 091801, arXiv:1406.2332 [hep-ph].
- 153. DELPHI, OPAL, LEP Electroweak, ALEPH and L3 Collaboration, S. Schael et al., "Electroweak Measurements in Electron-Positron Collisions at W-Boson-Pair Energies at LEP," Phys. Rept. 532 (2013) 119-244, arXiv:1302.3415 [hep-ex].
- 154. X. G. He, G. C. Joshi, H. Lew, and R. R. Volkas, "NEW Z-prime PHENOMENOLOGY," Phys. Rev. D 43 (1991) 22–24.
- X.-G. He, G. C. Joshi, H. Lew, and R. R. Volkas, "Simplest Z-prime model," *Phys. Rev. D* 44 (1991) 2118–2132.
- 156. S. Baek, N. G. Deshpande, X. G. He, and P. Ko, "Muon anomalous g-2 and gauged L(muon)- L(tau) models," Phys. Rev. D 64 (2001) 055006, arXiv:hep-ph/0104141 [hep-ph].
- 157. K. Harigaya, T. Igari, M. M. Nojiri, M. Takeuchi, and K. Tobe, "Muon g-2 and LHC phenomenology in the $L_{\mu}-L_{\tau}$ gauge symmetric model," *JHEP* **03** (2014) 105, arXiv:1311.0870 [hep-ph].
- 158. W. Altmannshofer, S. Gori, M. Pospelov, and I. Yavin, "Quark flavor transitions in $L_{\mu}-L_{\tau}$ models," *Phys. Rev. D* **89** (2014) 095033, arXiv:1403.1269 [hep-ph].
- 159. S. Baek and P. Ko, "Phenomenology of U(1)(L(mu)-L(tau)) charged dark matter at PAMELA and colliders," JCAP 0910 (2009) 011, arXiv:0811.1646 [hep-ph].
- 160. W. Altmannshofer, S. Gori, S. Profumo, and F. S. Queiroz, "Explaining dark matter and B decay anomalies with an $L_{\mu}-L_{\tau}$ model," *JHEP* **12** (2016) 106, arXiv:1609.04026 [hep-ph].

- 161. CMS Collaboration, A. M. Sirunyan *et al.*, "Search for an $L_{\mu} L_{\tau}$ gauge boson using $Z \rightarrow 4\mu$ events in proton-proton collisions at $\sqrt{s} = 13$ TeV," *Phys. Lett. B* **792** (2019) 345–368, arXiv:1808.03684 [hep-ex].
- 162. BaBar Collaboration, J. P. Lees et al., "Search for a muonic dark force at BABAR," Phys. Rev. D 94 no. 1, (2016) 011102, arXiv:1606.03501 [hep-ex].
- 163. SLD Electroweak Group, DELPHI, ALEPH, SLD, SLD Heavy Flavour Group, OPAL, LEP Electroweak Working Group, L3 Collaboration, S. Schael et al., "Precision electroweak measurements on the Z resonance," Phys. Rept. 427 (2006) 257-454, arXiv:hep-ex/0509008 [hep-ex].
- 164. G. Bellini et al., "Precision measurement of the 7Be solar neutrino interaction rate in Borexino," Phys. Rev. Lett. 107 (2011) 141302, arXiv:1104.1816 [hep-ex].
- 165. R. Harnik, J. Kopp, and P. A. N. Machado, "Exploring nu Signals in Dark Matter Detectors," JCAP 1207 (2012) 026, arXiv:1202.6073 [hep-ph].
- 166. Borexino Collaboration, M. Agostini et al., "First Simultaneous Precision Spectroscopy of pp, ⁷Be, and pep Solar Neutrinos with Borexino Phase-II," arXiv:1707.09279 [hep-ex].
- 167. B. Ahlgren, T. Ohlsson, and S. Zhou, "Comment on Is Dark Matter with Long-Range Interactions a Solution to All Small-Scale Problems of Λ Cold Dark Matter Cosmology?," *Phys. Rev. Lett.* **111** no. 19, (2013) 199001, arXiv:1309.0991 [hep-ph].
- 168. A. Kamada and H.-B. Yu, "Coherent Propagation of PeV Neutrinos and the Dip in the Neutrino Spectrum at IceCube," *Phys. Rev. D* **92** no. 11, (2015) 113004, arXiv:1504.00711 [hep-ph].
- 169. A. Keshavarzi, D. Nomura, and T. Teubner, "Muon g-2 and $\alpha(M_Z^2)$: a new data-based analysis," *Phys. Rev. D* **97** no. 11, (2018) 114025, arXiv:1802.02995 [hep-ph].
- 170. T. Araki, F. Kaneko, T. Ota, J. Sato, and T. Shimomura, "MeV scale leptonic force for cosmic neutrino spectrum and muon anomalous magnetic moment," *Phys. Rev.* D93 no. 1, (2016) 013014, arXiv:1508.07471 [hep-ph].
- 171. A. Kamada, K. Kaneta, K. Yanagi, and H.-B. Yu, "Self-interacting dark matter and muon g-2 in a gauged U(1) $_{L_{\mu}-L_{\tau}}$ model," *JHEP* **06** (2018) 117, arXiv:1805.00651 [hep-ph].
- 172. Planck Collaboration, N. Aghanim et al., "Planck 2018 results. VI. Cosmological parameters," arXiv:1807.06209 [astro-ph.CO].
- 173. J. Alexander et al., "Dark Sectors 2016 Workshop: Community Report," 2016. arXiv:1608.08632 [hep-ph]. http://inspirehep.net/record/1484628/files/arXiv:
- 1608.08632.pdf.
 174. M. Battaglieri et al., "US Cosmic Visions: New Ideas in Dark Matter 2017: Community Report,"
- arXiv:1707.04591 [hep-ph].
 175. J. LoSecco, L. Sulak, R. Galik, J. Horstkotte,
 J. Knauer, H. H. Williams, A. Soukas, P. J. Wanderer,
 and W. Weng, "Limits on the Production of Neutral
 Penetrating States in a Beam Dump," Phys. Lett.
 102B (1981) 209-212.
- 176. B. Dutta, D. Kim, S. Liao, J.-C. Park, S. Shin, and L. E. Strigari, "Dark matter signals from timing spectra at neutrino experiments," *Phys. Rev. Lett.* 124 no. 12, (2020) 121802, arXiv:1906.10745 [hep-ph].
- 177. K. Agashe, Y. Cui, L. Necib, and J. Thaler, "(În)direct Detection of Boosted Dark Matter," JCAP 10 (2014) 062, arXiv:1405.7370 [hep-ph].

- 178. G. Belanger and J.-C. Park, "Assisted freeze-out," JCAP 1203 (2012) 038, arXiv:1112.4491 [hep-ph].
- 179. F. D'Eramo and J. Thaler, "Semi-annihilation of Dark Matter," JHEP 06 (2010) 109, arXiv:1003.5912 [hep-ph].
- 180. J. Huang and Y. Zhao, "Dark Matter Induced Nucleon Decay: Model and Signatures," JHEP 02 (2014) 077, arXiv:1312.0011 [hep-ph].
- 181. J. Berger, Y. Cui, and Y. Zhao, "Detecting Boosted Dark Matter from the Sun with Large Volume Neutrino Detectors," JCAP 1502 no. 02, (2015) 005, arXiv:1410.2246 [hep-ph].
- 182. J. F. Cherry, M. T. Frandsen, and I. M. Shoemaker, "Direct Detection Phenomenology in Models Where the Products of Dark Matter Annihilation Interact with Nuclei," *Phys. Rev. Lett.* 114 (2015) 231303, arXiv:1501.03166 [hep-ph].
- 183. G. F. Giudice, D. Kim, J.-C. Park, and S. Shin, "Inelastic Boosted Dark Matter at Direct Detection Experiments," *Phys. Lett.* B780 (2018) 543-552, arXiv:1712.07126 [hep-ph].
- 184. Y. Cui, M. Pospelov, and J. Pradler, "Signatures of Dark Radiation in Neutrino and Dark Matter Detectors," Phys. Rev. D97 no. 10, (2018) 103004, arXiv:1711.04531 [hep-ph].
- 185. T. Bringmann and M. Pospelov, "Novel direct detection constraints on light dark matter," *Phys. Rev. Lett.* **122** no. 17, (2019) 171801, arXiv:1810.10543 [hep-ph].
- 186. H. Alhazmi, K. Kong, G. Mohlabeng, and J.-C. Park, "Boosted Dark Matter at the Deep Underground Neutrino Experiment," *JHEP* 04 (2017) 158, arXiv:1611.09866 [hep-ph].
- 187. D. Kim, J.-C. Park, and S. Shin, "Dark Matter 'Collider' from Inelastic Boosted Dark Matter," Phys. Rev. Lett. 119 no. 16, (2017) 161801, arXiv:1612.06867 [hep-ph].
- 188. A. Chatterjee, A. De Roeck, D. Kim, Z. G. Moghaddam, J.-C. Park, S. Shin, L. H. Whitehead, and J. Yu, "Search for Boosted Dark Matter at ProtoDUNE," arXiv:1803.03264 [hep-ph].
- 189. D. Kim, K. Kong, J.-C. Park, and S. Shin, "Boosted Dark Matter Quarrying at Surface Neutrino Detectors," JHEP 08 (2018) 155, arXiv:1804.07302 [hep-ph].
- 190. L. Necib, J. Moon, T. Wongjirad, and J. M. Conrad, "Boosted Dark Matter at Neutrino Experiments," *Phys. Rev.* **D95** no. 7, (2017) 075018, arXiv:1610.03486 [hep-ph].
- 191. K. Kong, G. Mohlabeng, and J.-C. Park, "Boosted dark matter signals uplifted with self-interaction," *Phys. Lett.* **B743** (2015) 256-266, arXiv:1411.6632 [hep-ph].
- 192. Super-Kamiokande Collaboration, C. Kachulis *et al.*, "Search for Boosted Dark Matter Interacting With Electrons in Super-Kamiokande," *Phys. Rev. Lett.* **120** no. 22, (2018) 221301, arXiv:1711.05278 [hep-ex].
- 193. V. De Romeri, K. J. Kelly, and P. A. N. Machado, "Hunting On- and Off-Axis for Light Dark Matter with DUNE-PRISM," arXiv:1903.10505 [hep-ph].
- 194. C. M. Marshall, K. S. McFarland, and C. Wilkinson, "Neutrino-electron elastic scattering for flux determination at the DUNE oscillation experiment," arXiv:1910.10996 [hep-ex].
- 195. LDMX Collaboration, T. Åkesson et al., "Light Dark Matter eXperiment (LDMX)," arXiv:1808.05219 [hep-ex].

- 196. P. deNiverville and C. Frugiuele, "Hunting sub-GeV dark matter with the $NO\nu A$ near detector," *Phys. Rev.* **D99** no. 5, (2019) 051701, arXiv:1807.06501 [hep-ph].
- 197. MiniBooNE DM Collaboration, A. A. Aguilar-Arevalo *et al.*, "Dark Matter Search in Nucleon, Pion, and Electron Channels from a Proton Beam Dump with MiniBooNE," *Phys. Rev.* D98 no. 11, (2018) 112004, arXiv:1807.06137 [hep-ex].
- 198. BaBar Collaboration, J. P. Lees et al., "Search for Invisible Decays of a Dark Photon Produced in e⁺e⁻ Collisions at BaBar," Phys. Rev. Lett. 119 no. 13, (2017) 131804, arXiv:1702.03327 [hep-ex].
- 199. M. Davier and H. Nguyen Ngoc, "An Unambiguous Search for a Light Higgs Boson," *Phys. Lett.* **B229** (1989) 150–155.
- 200. NA48/2 Collaboration, J. R. Batley *et al.*, "Search for the dark photon in π^0 decays," *Phys. Lett.* B746 (2015) 178–185, arXiv:1504.00607 [hep-ex].
- 201. J. D. Bjorken, S. Ecklund, W. R. Nelson, A. Abashian, C. Church, B. Lu, L. W. Mo, T. A. Nunamaker, and P. Rassmann, "Search for Neutral Metastable Penetrating Particles Produced in the SLAC Beam Dump," Phys. Rev. D38 (1988) 3375.
- E. M. Riordan et al., "A Search for Short Lived Axions in an Electron Beam Dump Experiment," Phys. Rev. Lett. 59 (1987) 755.
- 203. J. D. Bjorken, R. Essig, P. Schuster, and N. Toro, "New Fixed-Target Experiments to Search for Dark Gauge Forces," *Phys. Rev.* D80 (2009) 075018, arXiv:0906.0580 [hep-ph].
- 204. A. Bross, M. Crisler, S. H. Pordes, J. Volk, S. Errede, and J. Wrbanek, "A Search for Shortlived Particles Produced in an Electron Beam Dump," *Phys. Rev. Lett.* 67 (1991) 2942–2945.
- 205. J. F. Navarro, C. S. Frenk, and S. D. M. White, "The Structure of cold dark matter halos," Astrophys. J. 462 (1996) 563-575, arXiv:astro-ph/9508025 [astro-ph].
- 206. J. F. Navarro, C. S. Frenk, and S. D. M. White, "A Universal density profile from hierarchical clustering," Astrophys. J. 490 (1997) 493-508, arXiv:astro-ph/9611107 [astro-ph].
- 207. D. Kim, P. A. Machado, J.-C. Park, and S. Shin, "Optimizing Energetic Light Dark Matter Searches in Dark Matter and Neutrino Experiments," arXiv:2003.07369 [hep-ph].
- 208. A. De Roeck, D. Kim, Z. G. Moghaddam, J.-C. Park, S. Shin, and L. H. Whitehead, "Probing Energetic Light Dark Matter with Multi-Particle Tracks Signatures at DUNE," arXiv:2005.08979 [hep-ph].
- 209. J. A. Formaggio and G. P. Zeller, "From eV to EeV: Neutrino Cross Sections Across Energy Scales," Rev. Mod. Phys. 84 (2012) 1307–1341, arXiv:1305.7513 [hep-ex].
- 210. D. Banerjee et al., "Dark matter search in missing energy events with NA64," Phys. Rev. Lett. 123 no. 12, (2019) 121801, arXiv:1906.00176 [hep-ex].
- 211. NA64 Collaboration, D. Banerjee et al., "Search for vector mediator of Dark Matter production in invisible decay mode," Phys. Rev. D97 no. 7, (2018) 072002, arXiv:1710.00971 [hep-ex].
- 212. J. Beacham et al., "Physics Beyond Colliders at CERN: Beyond the Standard Model Working Group Report," J. Phys. G 47 no. 1, (2020) 010501, arXiv:1901.09966 [hep-ex].
- 213. **NA64** Collaboration, D. Banerjee *et al.*, "Improved limits on a hypothetical X(16.7) boson and a dark

- photon decaying into e^+e^- pairs," arXiv:1912.11389 [hep-ex].
- 214. A. L. Read, "Modified frequentist analysis of search results (the cl(s) method)," in Workshop on confidence limits, CERN, Geneva, Switzerland, 17-18 Jan 2000: Proceedings, pp. 81–101. 2000.
- http://weblib.cern.ch/abstract?CERN-OPEN-2000-205. 215. ATLAS, CMS, LHC Higgs Combination Group Collaboration, "Procedure for the LHC Higgs boson
- search combination in summer 2011,".

 216. R. Dermisek, J. P. Hall, E. Lunghi, and S. Shin, "A
- R. Dermisek, J. P. Hall, E. Lunghi, and S. Shin, "A New Avenue to Charged Higgs Discovery in Multi-Higgs Models," *JHEP* 04 (2014) 140, arXiv:1311.7208 [hep-ph].
- 217. R. Dermisek, J. P. Hall, E. Lunghi, and S. Shin, "Limits on Vectorlike Leptons from Searches for Anomalous Production of Multi-Lepton Events," *JHEP* 12 (2014) 013, arXiv:1408.3123 [hep-ph].
- 218. R. Dermisek, E. Lunghi, and S. Shin, "New constraints and discovery potential for Higgs to Higgs cascade decays through vectorlike leptons," *JHEP* 10 (2016) 081, arXiv:1608.00662 [hep-ph].
- K. Griest and D. Seckel, "Cosmic Asymmetry, Neutrinos and the Sun," *Nucl. Phys.* B283 (1987) 681–705. [Erratum: Nucl. Phys.B296,1034(1988)].
- 220. A. Gould, "WIMP Distribution in and Evaporation From the Sun," Astrophys. J. **321** (1987) 560.
- 221. J. Berger, "A module for boosted dark matter event generation in genie," Forthcoming.
- 222. https://cdcvs.fnal.gov/redmine/projects/dunetpc.
- 223. http://soltrack.sourceforge.net.
- 224. **Super-Kamiokande** Collaboration, M. Fechner *et al.*, "Kinematic reconstruction of atmospheric neutrino events in a large water Cherenkov detector with proton identification," *Phys. Rev.* **D79** (2009) 112010, arXiv:0901.1645 [hep-ex].
- 225. **PICO** Collaboration, C. Amole *et al.*, "Dark Matter Search Results from the Complete Exposure of the PICO-60 C₃F₈ Bubble Chamber," arXiv:1902.04031 [astro-ph.CO].
- 226. PandaX-II Collaboration, J. Xia et al., "PandaX-II Constraints on Spin-Dependent WIMP-Nucleon Effective Interactions," Phys. Lett. B792 (2019) 193–198, arXiv:1807.01936 [hep-ex].
- 227. J. Berger, Y. Cui, M. Graham, L. Necib, G. Petrillo, D. Stocks, Y.-T. Tsai, and Y. Zhao, "Prospects for Detecting Boosted Dark Matter in DUNE through Hadronic Interactions," arXiv:1912.05558 [hep-ph].
- J. C. Pati and A. Salam, "Is Baryon Number Conserved?," *Phys.Rev.Lett.* 31 (1973) 661–664.
- H. Georgi and S. Glashow, "Unity of All Elementary Particle Forces," Phys. Rev. Lett. 32 (1974) 438–441.
- P. Langacker, "Grand Unified Theories and Proton Decay," Phys. Rept. 72 (1981) 185.
- 231. W. de Boer, "Grand unified theories and supersymmetry in particle physics and cosmology," Prog. Part. Nucl. Phys. 33 (1994) 201-302, arXiv:hep-ph/9402266 [hep-ph].
- 232. P. Nath and P. Fileviez Perez, "Proton stability in grand unified theories, in strings and in branes," *Phys.Rept.* **441** (2007) 191–317, arXiv:hep-ph/0601023 [hep-ph].
- 233. S. Dimopoulos, S. Raby, and F. Wilczek, "Proton Decay in Supersymmetric Models," *Phys. Lett.* B112 (1982) 133.
- S. Dimopoulos and H. Georgi, "Softly Broken Supersymmetry and SU(5)," Nucl. Phys. B 193 (1981) 150–162.

- 235. N. Sakai and T. Yanagida, "Proton Decay in a Class of Supersymmetric Grand Unified Models," Nucl. Phys. B 197 (1982) 533.
- 236. P. Nath, A. H. Chamseddine, and R. L. Arnowitt, "Nucleon Decay in Supergravity Unified Theories," Phys. Rev. D 32 (1985) 2348–2358.
- 237. Q. Shafi and Z. Tavartkiladze, "Flavor problem, proton decay and neutrino oscillations in SUSY models with anomalous U(1)," Phys. Lett. B 473 (2000) 272–280, arXiv:hep-ph/9911264.
- 238. V. Lucas and S. Raby, "Nucleon decay in a realistic SO(10) SUSY GUT," *Phys. Rev. D* 55 (1997) 6986–7009, arXiv:hep-ph/9610293.
- 239. J. C. Pati, "Probing Grand Unification Through Neutrino Oscillations, Leptogenesis, and Proton Decay," *Subnucl. Ser.* **40** (2003) 194–236, arXiv:hep-ph/0305221.
- K. Babu, J. C. Pati, and F. Wilczek, "Suggested new modes in supersymmetric proton decay," *Phys. Lett. B* 423 (1998) 337-347, arXiv:hep-ph/9712307.
- 241. M. L. Alciati, F. Feruglio, Y. Lin, and A. Varagnolo, "Proton lifetime from SU(5) unification in extra dimensions," *JHEP* 03 (2005) 054, arXiv:hep-ph/0501086.
- 242. G. Altarelli and D. Meloni, "A non supersymmetric SO(10) grand unified model for all the physics below M_{GUT} ," JHEP 08 (2013) 021, arXiv:1305.1001 [hep-ph].
- 243. Super-Kamiokande Collaboration, K. Abe et al., "Search for proton decay via $p \to \nu K^+$ using 260 kiloton-year data of Super-Kamiokande," Phys. Rev. **D90** no. 7, (2014) 072005, arXiv:1408.1195 [hep-ex].
- 244. Super-Kamiokande Collaboration, K. Abe et al., "Search for proton decay via $p \to e^+\pi^0$ and $p \to \mu^+\pi^0$ in 0.31 megaton-years exposure of the Super-Kamiokande water Cherenkov detector," Phys. Rev. **D95** no. 1, (2017) 012004, arXiv:1610.03597 [hep-ex].
- 245. Super-Kamiokande Collaboration, K. Abe et al., "Search for nucleon decay into charged antilepton plus meson in 0.316 megaton years exposure of the Super-Kamiokande water Cherenkov detector," Phys. Rev. D96 no. 1, (2017) 012003, arXiv:1705.07221 [hep-ex].
- 246. Hyper-Kamiokande Collaboration, K. Abe et al., "Hyper-Kamiokande Design Report," arXiv:1805.04163 [physics.ins-det].
- 247. **JUNO** Collaboration, Z. Djurcic *et al.*, "JUNO Conceptual Design Report," arXiv:1508.07166 [physics.ins-det].
- 248. D. G. Phillips, II et al., "Neutron-Antineutron Oscillations: Theoretical Status and Experimental Prospects," Phys. Rept. 612 (2016) 1–45, arXiv:1410.1100 [hep-ex].
- 249. A. D. Sakharov, "Violation of CP Invariance, C asymmetry, and baryon asymmetry of the universe," *Pisma Zh. Eksp. Teor. Fiz.* **5** (1967) 32–35. [Usp. Fiz. Nauk161,no.5,61(1991)].
- S. Nussinov and R. Shrock, "N anti-N oscillations in models with large extra dimensions," *Phys. Rev. Lett.* 88 (2002) 171601, arXiv:hep-ph/0112337 [hep-ph].
- 251. J. M. Arnold, B. Fornal, and M. B. Wise, "Simplified models with baryon number violation but no proton decay," Phys. Rev. D 87 (2013) 075004, arXiv:1212.4556 [hep-ph].
- 252. S. Girmohanta and R. Shrock, "Baryon-Number-Violating Nucleon and Dinucleon

- Decays in a Model with Large Extra Dimensions," *Phys. Rev. D* **101** no. 1, (2020) 015017, arXiv:1911.05102 [hep-ph].
- 253. S. Girmohanta and R. Shrock, "Nucleon decay and n-\(\bar{n}\) oscillations in a left-right symmetric model with large extra dimensions," Phys. Rev. D 101 no. 9, (2020) 095012, arXiv:2003.14185 [hep-ph].
- M. Baldo-Ceolin et al., "A New experimental limit on neutron - anti-neutron oscillations," Z. Phys. C63 (1994) 409–416.
- 255. Super-Kamiokande Collaboration, K. Abe et al., "The Search for n - \(\bar{n}\) oscillation in Super-Kamiokande I," Phys. Rev. D91 (2015) 072006, arXiv:1109.4227 [hep-ex].
- 256. J. E. T. Hewes, Searches for Bound Neutron-Antineutron Oscillation in Liquid Argon Time Projection Chambers. PhD thesis, Manchester U., 2017. http://lss.fnal.gov/archive/thesis/2000/ fermilab-thesis-2017-27.pdf.
- 257. G. D. Barr, T. K. Gaisser, P. Lipari, S. Robbins, and T. Stanev, "A Three - dimensional calculation of atmospheric neutrinos," *Phys. Rev.* D70 (2004) 023006, arXiv:astro-ph/0403630 [astro-ph].
- 258. V. C. N. Meddage, Liquid argon time projection chamber calibration using cosmogenic muons, and measurement of neutrino induced charged kaon production in argon in the charged current mode (MicroBooNE experiment). PhD thesis, Kansas State U., 2019.
- 259. A. Bueno, A. J. Melgarejo, S. Navas, Z. D. ai, Y. Ge, M. Laffranchi, A. M. Meregaglia, and A. Rubbia, "Nucleon decay searches with large liquid Argon TPC detectors at shallow depths: atmospheric neutrinos and cosmogenic backgrounds," *Journal of High Energy Physics* 2007 no. 04, (2007) 041. http://stacks.iop.org/1126-6708/2007/i=04/a=041.
- 260. J. Klinger, V. A. Kudryavtsev, M. Richardson, and N. J. C. Spooner, "Muon-induced background to proton decay in the p → K⁺ν decay channel with large underground liquid argon TPC detectors," *Phys. Lett.* B746 (2015) 44–47, arXiv:1504.06520 [physics.ins-det].
- D. V. Bugg et al., "Kaon-Nucleon Total Cross Sections from 0.6 to 2.65 GeV/c," Phys. Rev. 168 (1968) 1466–1475.
- 262. E. Friedman *et al.*, "K⁺ nucleus reaction and total cross-sections: New analysis of transmission experiments," *Phys. Rev.* **C55** (1997) 1304–1311.
- 263. MINERvA Collaboration, C. M. Marshall *et al.*, "Measurement of K^+ production in charged-current ν_{μ} interactions," *Phys. Rev.* **D94** no. 1, (2016) 012002, arXiv:1604.03920 [hep-ex].
- 264. ArgoNeuT Collaboration, R. Acciarri et al., "A study of electron recombination using highly ionizing particles in the ArgoNeuT Liquid Argon TPC," JINST 8 (2013) P08005, arXiv:1306.1712 [physics.ins-det].
- 265. A. Hocker *et al.*, "TMVA Toolkit for Multivariate Data Analysis," arXiv:physics/0703039 [physics.data-an].
- 266. G. D. Barr, T. K. Gaisser, S. Robbins, and T. Stanev, "Uncertainties in Atmospheric Neutrino Fluxes," *Phys. Rev.* D74 (2006) 094009, arXiv:astro-ph/0611266 [astro-ph].
- 267. K. Mahn, C. Marshall, and C. Wilkinson, "Progress in Measurements of 0.1-10 GeV Neutrino-Nucleus Scattering and Anticipated Results from Future Experiments," Ann. Rev. Nucl. Part. Sci. 68 (2018) 105–129, arXiv:1803.08848 [hep-ex].

- 268. Frejus Collaboration, C. Berger et al., "Lifetime limits on (B-L) violating nucleon decay and dinucleon decay modes from the Frejus experiment," Phys. Lett. B269 (1991) 227–233.
- 269. E. S. Golubeva, J. L. Barrow, and C. G. Ladd, "Model of \bar{n} annihilation in experimental searches for \bar{n} transformations," *Phys. Rev. D* **99** no. 3, (2019) 035002, arXiv:1804.10270 [hep-ex].
- 270. J. L. Barrow, E. S. Golubeva, E. Paryev, and J.-M. Richard, "Progress and simulations for intranuclear neutron-antineutron transformations in ⁴⁰₁₈Ar," Phys. Rev. D101 no. 3, (2020) 036008, arXiv:1906.02833 [hep-ex].
- 271. E. Friedman and A. Gal, "Realistic calculations of nuclear disappearance lifetimes induced by n anti-n oscillations," *Phys. Rev.* **D78** (2008) 016002, arXiv:0803.3696 [hep-ph].
- 272. **DONUT** Collaboration, K. Kodama *et al.*, "Observation of tau neutrino interactions," *Phys. Lett.* **B504** (2001) 218-224, arXiv:hep-ex/0012035 [hep-ex].
- 273. **DONUT** Collaboration, K. Kodama *et al.*, "Final tau-neutrino results from the DONUT experiment," *Phys. Rev.* **D78** (2008) 052002, arXiv:0711.0728 [hep-ex].
- 274. **OPERA** Collaboration, M. Guler *et al.*, "OPERA: An appearance experiment to search for nu/mu j-¿ nu/tau oscillations in the CNGS beam. Experimental proposal.".
- 275. **OPERA** Collaboration, N. Agafonova *et al.*, "Final Results of the OPERA Experiment on ν_{τ} Appearance in the CNGS Neutrino Beam," *Phys. Rev. Lett.* **120** no. 21, (2018) 211801, arXiv:1804.04912 [hep-ex]. [Erratum: Phys. Rev. Lett.121,no.13,139901(2018)].
- 276. Super-Kamiokande Collaboration, K. Abe *et al.*, "Evidence for the Appearance of Atmospheric Tau Neutrinos in Super-Kamiokande," *Phys. Rev. Lett.* **110** no. 18, (2013) 181802, arXiv:1206.0328 [hep-ex].
- 277. **Super-Kamiokande** Collaboration, Z. Li *et al.*, "Measurement of the tau neutrino cross section in atmospheric neutrino oscillations with Super-Kamiokande," *Phys. Rev.* **D98** no. 5, (2018) 052006, arXiv:1711.09436 [hep-ex].
- 278. **IceCube** Collaboration, M. G. Aartsen *et al.*, "Measurement of Atmospheric Tau Neutrino Appearance with IceCube DeepCore," *Phys. Rev.* **D99** no. 3, (2019) 032007, arXiv:1901.05366 [hep-ex].
- 279. P. Machado, H. Schulz, and J. Turner, "Tau neutrinos at DUNE: new strategies, new opportunities," arXiv:2007.00015 [hep-ph].
- 280. P. Bakhti, Y. Farzan, and M. Rajaee, "Secret interactions of neutrinos with light gauge boson at the DUNE near detector," Phys. Rev. D 99 no. 5, (2019) 055019, arXiv:1810.04441 [hep-ph].
- 281. J. Conrad, A. de Gouvea, S. Shalgar, and J. Spitz, "Atmospheric Tau Neutrinos in a Multi-kiloton Liquid Argon Detector," Phys. Rev. D 82 (2010) 093012, arXiv:1008.2984 [hep-ph].
- 282. A. De Gouva, K. J. Kelly, G. V. Stenico, and P. Pasquini, "Physics with Beam Tau-Neutrino Appearance at DUNE," arXiv:1904.07265 [hep-ph].
- 283. A. Ghoshal, A. Giarnetti, and D. Meloni, "On the role of the ν appearance in DUNE in constraining standard neutrino physics and beyond," JHEP 12 (2019) 126, arXiv:1906.06212 [hep-ph].
- 284. K. R. Dienes, E. Dudas, and T. Gherghetta, "Neutrino oscillations without neutrino masses or heavy mass

- scales: A Higher dimensional seesaw mechanism," Nucl. Phys. **B557** (1999) 25, arXiv:hep-ph/9811428 [hep-ph].
- 285. N. Arkani-Hamed, S. Dimopoulos, G. R. Dvali, and J. March-Russell, "Neutrino masses from large extra dimensions," *Phys. Rev.* D65 (2001) 024032, arXiv:hep-ph/9811448 [hep-ph].
- 286. H. Davoudiasl, P. Langacker, and M. Perelstein, "Constraints on large extra dimensions from neutrino oscillation experiments," *Phys. Rev.* **D65** (2002) 105015, arXiv:hep-ph/0201128 [hep-ph].
- 287. MINOS Collaboration, P. Adamson *et al.*, "Constraints on Large Extra Dimensions from the MINOS Experiment," *Phys. Rev.* **D94** no. 11, (2016) 111101, arXiv:1608.06964 [hep-ex].
- 288. A. B. Balantekin, A. de Gouva, and B. Kayser, "Addressing the Majorana vs. Dirac Question with Neutrino Decays," *Phys. Lett.* B789 (2019) 488–495, arXiv:1808.10518 [hep-ph].
- 289. P. Ballett, T. Boschi, and S. Pascoli, "Heavy Neutral Leptons from low-scale seesaws at the DUNE Near Detector," arXiv:1905.00284 [hep-ph].
- G. Bernardi *et al.*, "Search for Neutrino Decay," *Phys. Lett.* **166B** (1986) 479–483.
- 291. G. Bernardi et al., "FURTHER LIMITS ON HEAVY NEUTRINO COUPLINGS," Phys. Lett. **B203** (1988) 332–334
- 292. **E949** Collaboration, A. V. Artamonov *et al.*, "Search for heavy neutrinos in $K^+ \to \mu^+ \nu_H$ decays," *Phys. Rev.* **D91** no. 5, (2015) 052001, arXiv:1411.3963 [hep-ex]. [Erratum: Phys. Rev.D91,no.5,059903(2015)].
- 293. D. I. Britton *et al.*, "Measurement of the $\pi^+ \to e^+ \nu$ neutrino branching ratio," *Phys. Rev. Lett.* **68** (1992) 3000–3003.
- 294. D. I. Britton *et al.*, "Improved search for massive neutrinos in $\pi^+ \to e^+ \nu$ decay," *Phys. Rev.* **D46** (1992) R885–R887.
- 295. **PIENU** Collaboration, A. Aguilar-Arevalo *et al.*, "Improved search for heavy neutrinos in the decay $\pi \to e\nu$," *Phys. Rev.* **D97** no. 7, (2018) 072012, arXiv:1712.03275 [hep-ex].
- 296. **PIENU** Collaboration, A. Aguilar-Arevalo *et al.*, "Search for Heavy Neutrinos in $\pi \to \mu\nu$ Decay," arXiv:1904.03269 [hep-ex].
- CHARM II Collaboration, P. Vilain *et al.*, "Search for heavy isosinglet neutrinos," *Phys. Lett.* B343 (1995) 453–458. [Phys. Lett.B351,387(1995)].
- 298. NuTeV, E815 Collaboration, A. Vaitaitis et al., "Search for neutral heavy leptons in a high-energy neutrino beam," Phys. Rev. Lett. 83 (1999) 4943-4946, arXiv:hep-ex/9908011 [hep-ex].
- 299. DELPHI Collaboration, P. Abreu et al., "Search for neutral heavy leptons produced in Z decays," Z. Phys. C74 (1997) 57–71. [Erratum: Z. Phys.C75,580(1997)].
- 300. T2K Collaboration, K. Abe et al., "Search for heavy neutrinos with the T2K near detector ND280," arXiv:1902.07598 [hep-ex].
- 301. P. Ballett, S. Pascoli, and M. Ross-Lonergan, "MeV-scale sterile neutrino decays at the Fermilab Short-Baseline Neutrino program," *JHEP* 04 (2017) 102, arXiv:1610.08512 [hep-ph].
- 302. S. Alekhin et al., "A facility to Search for Hidden Particles at the CERN SPS: the SHiP physics case," Rept. Prog. Phys. 79 no. 12, (2016) 124201, arXiv:1504.04855 [hep-ph].
- 303. M. Drewes, J. Hajer, J. Klaric, and G. Lanfranchi, "NA62 sensitivity to heavy neutral leptons in the low scale seesaw model," *JHEP* 07 (2018) 105, arXiv:1801.04207 [hep-ph].

- 304. D. Curtin et al., "Long-Lived Particles at the Energy Frontier: The MATHUSLA Physics Case," arXiv:1806.07396 [hep-ph].
- 305. F. Kling and S. Trojanowski, "Heavy Neutral Leptons at FASER," *Phys. Rev.* **D97** no. 9, (2018) 095016, arXiv:1801.08947 [hep-ph].
- 306. C. Rott, S. In, J. Kumar, and D. Yaylali, "Directional Searches at DUNE for Sub-GeV Monoenergetic Neutrinos Arising from Dark Matter Annihilation in the Sun," *JCAP* **1701** no. 01, (2017) 016, arXiv:1609.04876 [hep-ph].